

COUNTY OF SAN BERNARDINO





2011-2012 COUNTYWIDE COST ALLOCATION PLAN (COWCAP)

Prepared by the Office of the Auditor-Controller/Recorder/Treasurer/Tax Collector,
Management Services Section
Larry Walker, Auditor-Controller/Recorder/Treasurer/Tax Collector

Estimated FY 2011-2012 Allowable Costs

Actual FY 2009-2010 Allowable Costs



COUNTY OF SAN BERNARDINO

2011-2012

COUNTYWIDE COST ALLOCATION PLAN (COWCAP)

Prepared by the Office of the Auditor-Controller/Recorder/Treasurer/Tax Collector, Management Services Section Larry Walker, Auditor-Controller/Recorder/Treasurer/Tax Collector

COUNTY OF SAN BERNARDINO 2011-2012 COUNTYWIDE COST ALLOCATION PLAN

TABLE OF CONTENTS

			Section
Certificat	ion for Cost	t Plan	1
Organiza	tion Chart		1
Authority	Summary		1
Summar	y of Claimal	ble Costs	2
Summar	y of Costs A	Allocated to Service Units	3
Service l	Jnits Expen	diture Detail	4
Allocation	n of Genera	al Costs	
Comp	uter Softwa	are and Equipment Use	5
Rent			6
Space	e Use		7
Utilitie	S		8
Allocation	n of Service	Unit Costs	
Servic	e Units:		
AAA	ACR	Auditor/Controller	9
AAA	ANE	Architecture and Engineering	10
AAA	CAO	County Administrative Office	11
AAA	CCL	County Counsel	12
AAA	FMC	Facilities Management - Custodial	13
AAA	FMG	Facilities Management - Grounds	14
AAA	FMM	Facilities Management - Maintenance	15
AAA	HRD/UNI	Human Resources	16

COUNTY OF SAN BERNARDINO 2011-2012 COUNTYWIDE COST ALLOCATION PLAN

TABLE OF CONTENTS

			<u> </u>	<u>Section</u>
	AAA	PUR	Purchasing	17
	AAA	RPR/RNT	Real Estate Services	18
	AAA	SDD	Systems Development	19
			APPENDIX	
I.	AD	JUSTMENT	S TO ACTUAL FISCAL YEAR 2009-2010 COSTS	
	Cos	t Estimatior	n Allowance	20
	5	Summary of	Cost Estimation Allowances Cost Estimation Allowances Allocated to Service Units Cost Estimation Allowances	
	Roll	Forward C	omputation	21

CERTIFICATION FOR COST PLAN

This is to certify that I have reviewed the cost allocation plan submitted herewith and to the best of my knowledge and belief:

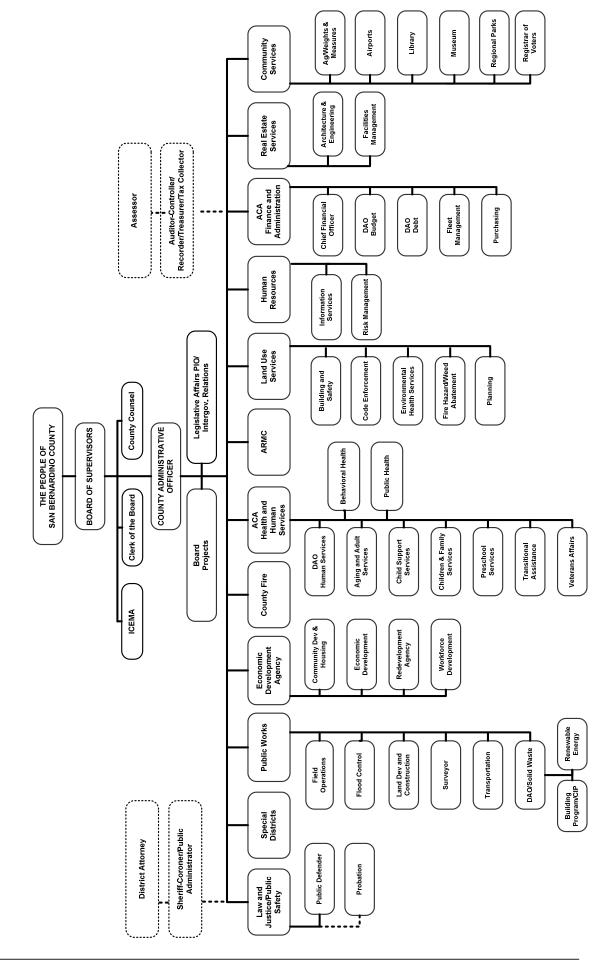
- (1) All costs included in this proposal to establish cost allocations or billing for the fiscal year ending June 30, 2012 are allowable in accordance with the requirements of OMB Circular A-87, "Cost Principles for State and Local Governments" and the Federal award(s) to which they apply. Unallowable costs have been adjusted for in allocating costs as indicated in the cost allocation plan.
- (2) All costs included in this proposal are properly allocable to Federal awards on the basis of a beneficial or causal relationship between the expenses incurred and the awards to which they are allocated in accordance with applicable requirements. Further, the same costs that have been treated as indirect costs have not been claimed as direct costs. Similar types of costs have been accounted for consistently.

I declare that the foregoing is true and correct.

Government Unit:	San Bernardino County
Signature:	Jany Walker
Name of Official	LARRY WALKER
Name of Official	LAINT WALKLIX
Title:	Auditor-Controller/Recorder/Treasurer/Tax Collector
Date of Execution	December 10, 2010
Date of Exception	D000111001 10, 2010

COUNTY OF SAN BERNARDINO ORGANIZATIONAL CHART

As of 12/2010

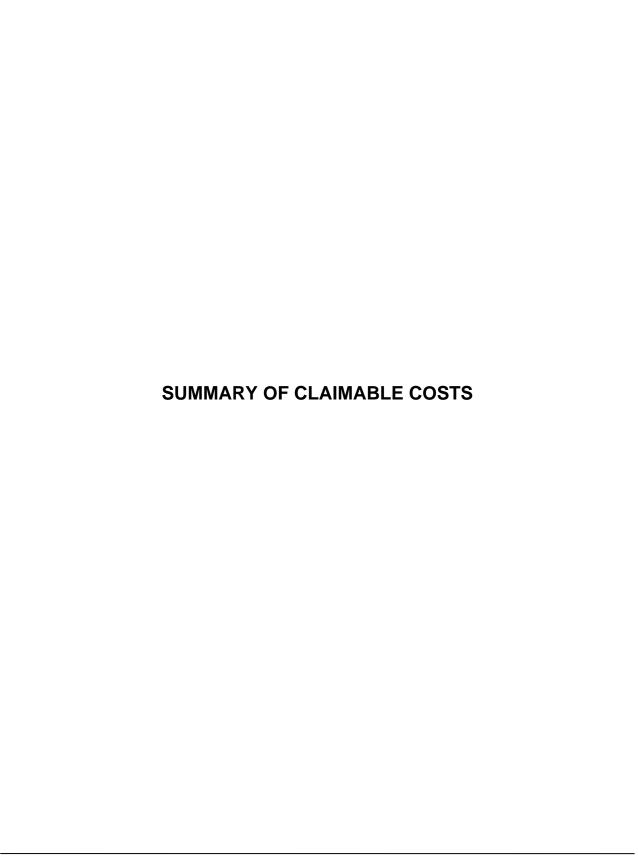


COUNTY OF SAN BERNARDINO 2011-2012 COUNTYWIDE COST ALLOCATION PLAN

AUTHORITY SUMMARY

This document has been prepared under the authority and guidelines of the Office of Management and Budget Circular (OMB) A-87, "Cost Principles for State, Local, and Indian Tribal Governments." The OMB circular establishes principles and standards to provide a uniform approach for determining costs for Federal awards. The principles are designed to provide that Federal awards bear their fair share of cost recognized under these principles except where restricted or prohibited by law. The total cost for Federal awards is comprised of the allowable direct cost of the program, plus its allocable portion of allowable indirect costs, less applicable credits. Basic guidelines, as well as selected cost items, are detailed within the circular to identify factors to be applied in establishing the allowable and unallowable costs. While the cost allocation plan is prepared for federal funding purposes, San Bernardino County has chosen to use the same cost methodology for other cost purposes where appropriate.

The County of San Bernardino is required to submit a cost allocation plan annually. The plan is subject to review and approval by the California State Controller acting for the cognizant Federal agency, the Department of Health and Human Services (HSS). When the State Controller deems it to be appropriate, a field review is performed to verify that the data incorporated in the county cost plan is adequately supported. A field review was completed for the plan used during County fiscal year 2010.



		COSTS ALLOCATED FROM						
COSTS ALLOCATED TO Fund Dept	Space Use	Computer Software + Equipment		Rent	Auditor/ Controller AAA-ACR			
Operating Units								
Internal Service Funds								
IAG PUR Printing Services	17,879	0	34,146	0	31,731			
IAJ (various) IS - Computer Operations	210,861	0	564,524	0	74,938			
IAM (various) IS - Network Services	32,204	0	147,558	0	99,999			
IAV PUR Surplus Property & Storage Operations	20,723	0	42,696	0	10,825			
IAY PUR Mail Services	5,877	0	12,109	0	23,271			
IBA VHS Fleet Mgmt - Motor Pool	0	0	1,355	0	23,848			
IBP RMG Risk Management (all funds)	47,950	0	47,617	0	436,364			
ICB VHS Fleet Mgmt - Garage/Warehouse	0	0	132,957	0	75,281			
Operating Units								
Enterprise Funds								
EAA SWM Solid Waste Management (all funds)	0	0	62,792	0	217,286			
EAD MCR Arrowhead Regional Medical Center (all funds)	0	0	48,126	0	917,179			
Operating Units								
General Fund Operating Units								
AAA ADS Behavioral Health - Alcohol & Drug Services	161	635	2,769	0	31,192			
AAA APT Airports Administration	37,918	44,971	331,637	0	24,660			
AAA ASR Assessor	123,202	17,676	164,016	0	61,208			
AAA AWM Agriculture/Weights & Measures	12,768	51,947	26,160	0	26,127			
AAA BDF Board of Supervisors (all districts)	130,741	909	94,643	0	33,936			
AAA CBD Clerk of the Board	22,312	0	15,827	0	11,880			
AAA CCM County Museum	138,342	18,249	289,712	0	27,578			
AAA CCP Regional Parks	452,950	119,392	2,534,230	0	148,715			
AAA CCS California Children's Services	0	1,461	0	0	38,642			
AAA CTN Court Facilities/Judicial Benefits	0	0	0	0	76			
AAA DAT District Attorney	245,868	14,686	357,903	0	195,404			
AAA DCS Child Support Services	0	0	0	0	172,546			
AAA DPA Human Services - Admin	47,707	0	12,062	0	1,230,191			
AAA EDF Economic Development Function	22,967	12,062	0	0	117,476			

A.	ounty dmin. Office A-CAO	County Counsel AAA-CCL	Fac. Mgmt Custodial AAA-FMC	Fac. Mgmt Grounds AAA-FMG	Fac. Mgmt Maint. AAA-FMM	Human Resources AAA- HRD/UNI	Purch. AAA-PUR
	6,446	0	13,314	2,513	7,631	6,963	1,145
	40,930	0	42,501	8,194	107,116	9,051	49,828
	29,511	0	4,480	15,152	43,096	(16,412)	54,410
	818	0	15,814	2,646	7,912	742	573
	8,763	0	4,485	750	2,244	15,953	764
	1,309	3,604	0	0	3,081	1,380	1,909
	20,534	103,368	463	65	10,349	12,272	2,291
	25,923	(808)	2	183	14,991	51,209	2,864
	30,330 34,360	20,619 (2,274)	3,855 0	1,659 135,377	17,872 1,505	34,610 1,228,382	10,691 84,384
-	- 1,	(=,= : :,	-	,	,,	1,0,	. ,
	14,756	0	0	0	2,178	8,030	382
)	9,002	14,178	3,457	(31,269)	1,595	16,207	13,937
	57,486	255,437	70,557	28,663	87,527	100,925	1,145
	20,207	12,288	10,469	1,534	7,629	19,452	2,291
	21,101	658,017	76,433	29,755	108,702	90,307	9,546
	4,759	60,809	13,328	5,429	17,968	(11,515)	1,336
	17,626	23,333	69,310	92,218	117,624	33,159	2,100
	56,114	117,059	4,893	816	2,440	153,993	31,883
	48,396	(728)	0	0	0	52,685	1,145
	0	0	0	0	1,833	0	0
	68,455	57,592	116,522	46,710	183,014	235,310	8,782
	37,811	10,605	101	0	774	177,357	5,727
1,2	90,471	(693,765)	36,267	5,900	11,586	1,483,728	85,911
	90,471 17,072	(693,765) 1,445	36,267 0	5,900 0	11,586 625	1,483,728 20,290	9

	0001	3 ALLOCATED	
Fund/Dept	Real Est Services AAA- RPR/RNT	IS System Dev AAA-SDD	Total Actual
Operating Units			
Internal Service Funds			
IAG PUR	0	3,520	125,287
IAJ (various)	0	838,659	1,946,603
IAM (various)	25,091	145,179	580,268
IAV PUR	0	157	102,905
IAY PUR	0	1,677	75,894
IBA VHS	0	251	36,737
IBP RMG	0	2,417	683,691
ICB VHS	30	4,963	307,595
Operating Units			
Enterprise Funds			
EAA SWM	5,882	41,905	447,501
EAD MCR	12,241	179,061	3,589,839
Operating Units			
General Fund Operating Units			
AAA ADS	737	2,825	63,664
AAA APT	62,979	(9,272)	514,027
AAA ASR	4,549	493,068	1,465,462
AAA AWM	2,855	6,900	200,627
AAA BDF	9,044	304,712	1,567,846
AAA CBD	0	237,191	379,326
AAA CCM	7,165	821	837,236
AAA CCP	3,739	30,075	3,656,299
AAA CCS	(9)	9,265	150,858
AAA CTN	0	0	1,908
AAA DAT	1,280	173,995	1,805,520
AAA DCS	8,517	53,238	566,676
AAA DPA	105,569	742,031	4,357,658
AAA EDF	2,750	13,891	306,898

Cost Estimation	Total Estimated	Roll Forward	Total Claimable
(7,585)	117,702	(23,815)	93,887
(289,027)	1,657,576	886,054	2,543,631
(21,933)	558,336	165,707	724,043
(11,427)	91,478	(78,920)	12,558
302	76,196	(6,072)	70,124
4,601	41,338	(112,479)	(71,140)
203,339	887,030	(421,731)	465,299
4,165	311,760	(188,993)	122,767
25,177	472,678	(323,933)	148,744
120,103	3,709,942	(1,252,958)	2,456,984
,		(1,===,==)	_,,
2,547	66,211	(108,587)	(42,376)
(9,844)	504,183	(354,413)	149,770
(148,396)	1,317,065	(168,313)	1,148,752
(7,083)	193,544	(110,091)	83,454
(75,315)	1,492,531	(404,655)	1,087,875
(36,774)	342,553	9,953	352,506
(114,868)	722,368	(86,400)	635,968
75,909	3,732,208	369,873	4,102,081
9,551	160,409	(59,387)	101,022
(550)	1,358	(16,239)	(14,880)
(124,659)	1,680,861	(428,860)	1,252,000
10,107	576,783	(317,701)	259,082
70,526	4,428,184	(2,261,586)	2,166,598
188,046	494,944	(139,603)	355,342

COSTS	AII	$\cap \cap \Lambda$	TED		
CUSIS	ALL	_UUA	ILD	FRUIN	

COSTS A	LLOCATED Dept	то	Space Use	Computer Software + Equipment Use	-	Rent	Auditor/ Controller AAA-ACR
AAA	EMC	Emergency Medical Care Costs	0	0	0	0	500
AAA	FLP	Family Law Program	0	0	0	0	2,532
AAA	GJY	Grand Jury	1,717	0	5,640	0	4,910
AAA	HCC	Health Care Costs	0	0	0	0	2,512
AAA	IDC	Indigent Defense	0	0	0	0	5,632
AAA	LIT	Litigation Proceeds and Uses	0	0	0	0	782
AAA	LNJ	Law and Justice Group	0	28,910	0	0	2,446
AAA	LUS	Land Use Services Department	127,540	26,842	112,527	0	79,066
AAA	MLH	Behavioral Health	0	0	156,012	0	373,354
AAA	OCH	HRD - Employee Health and Wellness	0	530	0	0	10,713
AAA	PBD	Public Defender	116,659	23,881	205,248	0	102,173
AAA	PGD	Public Guardian	34,248	3,570	66,163	0	9,442
AAA	PHL	Public Health	207,755	220,024	345,708	0	290,244
AAA	PRB	Probation	1,515,521	55,242	1,238,715	0	407,679
AAA	ROV	Registrar of Voters	43,150	57,126	88,904	0	46,671
AAA	SCL	County Schools	83,347	0	52,024	0	9,039
AAA	SHR	Sheriff	4,697,415	5,149,206	6,020,064	0	1,881,148
AAA	SVR	Surveyor	8,713	41,274	19,286	0	18,815
AAA	TRC	Trial Court Funding	0	0	0	0	1,761
AAA	TTC	Treasurer -Tax Collector	52,176	73,233	92,112	0	306,508
AAA	VAF	Veterans Affairs	6,940	883	14,859	0	7,085
Operating U	Inits						
Other Opera	ating Units						
(various)	(various)	Brd-Gov'd Fire Districts (summary)	1,700	100,715	0	0	9,873
(various)	(various)	Brd-Gov'd Special Districts (summary)	259,148	461,690	25,879	0	176,564
(various)	(various)	Redevelopment Agency - RDA	0	1,090	0	0	6,165
(various)	RGP/RPR	El Mirage Project	0	0	0	0	45
AAF	OOA	Aging and Adult Services	0	2,939	0	0	39,866
CJV	CIP	Capital Improvement Funds - All Funds	0	5,271	0	0	19,496
RFZ	097	Flood Control District (all zones)	31,310	4,217	61,679	0	41,457
RHH	498	IHSS Public Authority	0	0	0	0	10,049
RRC	903	Children & Families First Comm.	0	0	0	0	36,060
RSC	HPS	Headstart/Preschool Services	63,383	143,819	36,369	0	304,768

Arch. & Eng. AAA-ANE	County Admin. Office AAA-CAO	County Counsel AAA-CCL	Fac. Mgmt Custodial AAA-FMC	Fac. Mgmt Grounds AAA-FMG	Fac. Mgmt Maint. AAA-FMM	Human Resources AAA- HRD/UNI	Purch. AAA-PUR	
0	0	0	0	0	0	0	0	
0	0	0	0	0	0	0	0	
0	0	1,234	0	0	1,228	0	0	
0	189	6	0	0	0	339	573	
0	0	0	0	0	0	0	0	
0	0	0	0	0	0	0	3,246	
0	327	3,997	0	0	0	345	8,782	
0	42,340	585,993	78,540	28,168	104,955	147,192	26,537	
0	250,543	8,157	32,926	9,197	51,137	28,761	43,910	
0	3,928	0	0	0	1,742	4,092	0	
0	84,026	83,471	59,126	30,155	29,737	170,852	13,173	
0	7,227	0	26,998	5,891	12,513	6,821	0	
0	236,530	11,120	192,313	77,869	212,457	281,403	65,292	
0	376,267	71,538	260,637	107,484	1,413,754	575,741	26,155	
0	10,412	25,860	32,983	5,509	25,852	66,267	3,627	
0	0	93,576	0	0	0	0	0	
0	1,176,103	340,642	482,377	50,262	1,643,803	2,189,322	128,867	
0	11,444	(26,542)	4,805	0	15,899	10,490	2,482	
0	0	0	0	0	0	0	0	
0	53,583	64,404	53,957	17,631	72,453	76,244	12,982	
0	5,074	33,163	8,302	1,569	11,010	8,050	0	
0	0	0	0	0	0	2,388	8,973	
3,016	0	9,983	17,533	2,999	17,616	(2,929)	33,219	
0	2,317	7,218	0	0	(925)	4,160	6,873	
0	0	0	0	0	0	0	0	
0	30,380	48,946	0	0	(90)	54,971	8,782	
375,755	0	0	764	12,622	(47,249)	0	64,338	
0	54,225	27,666	14,418	0	47,741	(66,698)	29,973	
0	0	2,341	0	0	0	4,317	955	
0	0	52,178	0	0	1,120	19,250	0	
0	216,008	19,839	51,186	0	(747)	1,270,909	64,338	

AAA EMC 0 0 0 500 AAA FLP 0 0 0 0 2.552 AAA GJY 0 0 0 14.729 AAA HCC 0 0 112 3,730 AAA IDC 0 0 0 5.632 AAA LIT 0 0 0 0 4.027 AAA LIT 0 0 69,660 114,468 AAA LIS 2,788 15,370 1,377,860 AAA MLH 11,363 145,716 1,111,076 AAA OCH 1,060 752 22,817 AAA PBD 790 26,112 945,402 AAA PBD 790 26,112 945,402 AAA PGD 0 1,383 174,256 AAA PHL 22,891 40,106 2,203,714 AAA PRB 2,068 164,756 6,215,558 AAA ROV 0 0 39,239 445,599 AAA SCL 0 0 41 238,027 AAA SHR 76,310 1,108,195 24,943,713 AAA SVR 0 0 (12,874) 93,792 AAA TC 0 0 907,203 1,782,487 AAA TC 0 907,203 1,782,487 Operating Units Other Operating Units 1,006,683 (various) (various) 7,009 899 34,605 Other Operating Units 1,006,683 (various) (various) 7,009 899 34,605 Other Operating Units 1,006,683 (various) (various) 7,009 899 34,605 Other Operating Units 1,006,683 (various) (various) 7,009 899 34,605 Other Operating Units 1,006,683 (various) (various) 7,009 899 34,605 Other Operating Units 1,006,683 (various) (various) 7,009 899 34,605 Other Operating Units 1,006,683 (various) (various) 7,009 899 34,605		0001	3 ALLOCATLI	JI KOM
AAA FLP 0 0 0 14,729 AAA HCC 0 0 112 AAA HCC 0 0 112 AAA LTT 0 0 0 4,027 AAA LTT 0 0 69,660 114,468 AAA LUS 2,788 15,370 1,377,860 AAA MLH 11,660 752 AAA PBD 790 26,112 945,402 AAA PBD 790 26,112 945,402 AAA PBD 0 1,383 174,256 AAA PBL 22,891 40,106 2,203,714 AAA PBL 22,891 40,106 2,203,714 AAA PBL 22,891 40,106 2,203,714 AAA PRB 76,310 1,188,39 3,239 445,599 AAA SCL 0 0 41 238,027 AAA SHR 76,310 1,108,195 24,943,713 AAA SVR 0 1(12,874) 33,792 AAA TC 0 0 907,203 1,782,487 AAA TC 0 0 907,203 1,782,487 AAA TC 0 0 907,203 1,782,487 AAA VAF 1,266 971 99,173 Operating Units Other Operating Units (various) (various) 7,009 899 346,805 (various) (various) 7,009 899 346,805 (various) (various) 7,009 899 346,805 (various) RGP/RPR 43,326 0 43,307 AAF COA (57) 5,816 191,553 CJV CIP 95 0 43,307 RFL 987	Fund/Dept	Services AAA-	System Dev	
AAA GJY 0 0 0 14,729 AAA HCC 0 0 112 3,730 AAA IDC 0 0 0 0 5,632 AAA LIT 0 0 69,660 114,488 AAA LUS 2,788 15,370 1,377,860 AAA MLH 113,63 145,716 1,111,076 AAA OCH 1,060 752 22,817 AAA PBD 790 26,112 945,402 AAA PBD 790 26,112 4,566 AAA PHL 22,891 40,106 2,203,714 AAA PRB 2,068 164,756 6,215,558 AAA ROV 0 39,239 445,599 AAA SCL 0 1,108,195 24,943,713 AAA SVR 76,310 1,108,195 24,943,713 AAA SVR 0 90, 12,874 93,724 AAA TC 0 90,720 1,761 AAA TC 0 1,666,583 (various) (various) 7,009 899 34,805 (various) (various) 7,009 899 899 899 899 899 899 899 899	AAA EMC	0	0	500
AAA HCC 0 112 3,730 AAA IDC 0 0 0 5,632 AAA LIT 0 0 0 0 4,027 AAA LNJ 0 0 69,660 114,468 AAA LUS 2,788 15,370 1,377,860 AAA MLH 11,363 145,716 1,111,076 AAA OCH 1,060 752 22,817 AAA PBD 790 26,112 945,402 AAA PBD 790 26,112 945,402 AAA PGD 0 1,383 174,256 AAA PHL 22,891 40,106 2,203,714 AAA PRB 2,068 164,756 6,215,558 AAA PRB 2,068 164,756 6,215,558 AAA SCL 0 41 238,027 AAA SCL 0 41 238,027 AAA SCL 0 0 41 238,027 AAA SVR 76,310 1,108,195 24,943,713 AAA SVR 0 0 12,874) 93,792 AAA TC 0 0 0 0 1,761 AAA TTC 0 0 907,203 1,782,487 AAA TC 0 907,203 1,782,487 AAA VAF 1,266 971 99,173 Operating Units Other Operating Units 1,006,683 (various) (various) 7,009 899 34,805 (various) (various) 7,009 899 34,805 (various) RP/RPR 43,326 0 43,371 AAF OOA (57) 5,816 191,503 RFZ 097 56,786 41,019 343,793 RHH 498 117 1,412 19,916 RRC 903 1,178 4,346 114,131	AAA FLP	0	0	2,532
AAA IDC 0 0 0 4,027 AAA LIT 0 0 0 0 4,027 AAA LNJ 0 69,660 114,468 AAA LUS 2,788 15,370 1,377,860 AAA MLH 11,363 145,716 1,111,076 AAA OCH 1,060 752 22,817 AAA PBD 790 26,112 945,402 AAA PBD 790 26,112 945,402 AAA PBD 0 1,383 174,256 AAA PHL 22,891 40,106 2,203,714 AAA PRB 2,068 164,756 6,215,558 AAA PRB 2,068 164,756 6,215,558 AAA ROV 0 39,239 445,599 AAA SCL 0 41 238,027 AAA SVR 76,310 1,108,195 24,943,713 AAA SVR 0 1 1,08,195 24,943,713 AAA SVR 0 90 70,203 1,782,487 AAA TC 0 907,203 1,782,487 AAA VAF 1,266 971 99,173 Operating Units Operating Units Other Operating Units (various) (various) 7,009 899 34,805 (various) ROP/RPR 43,326 0 43,371 AAF OOA (57) 5,816 191,555 CJV CIP 95 0 431,093 RHH 498 117 1,412 19,90 RRC 903 1,178 4,346 114,131	AAA GJY	0	0	14,729
AAA LIT 0 0 0 1 114,468 AAA LNJ 0 69,660 114,468 AAA LUS 2,788 15,370 1,377,860 AAA MLH 11,363 145,716 1,111,076 AAA OCH 1,060 752 22,817 AAA PBD 790 26,112 945,402 AAA PGD 0 1,383 174,256 AAA PHL 22,891 40,106 2,203,714 AAA PRB 2,068 164,756 6,215,558 AAA ROV 0 3 39,239 445,599 AAA SCL 0 41 238,027 AAA SCL 0 41 238,027 AAA SCL 0 1,108,195 24,943,713 AAA SVR 0 0 12,874) 93,792 AAA TRC 0 0 0 0 1,761 AAA TC 0 0 907,203 1,762,487 AAA VAF 1,266 971 99,173 Operating Units Other Op	AAA HCC	0	112	3,730
AAA LUS	AAA IDC	0	0	5,632
AAA LUS 2,788 15,370 1,377,860 AAA MLH 11,363 145,716 1,111,076 AAA OCH 1,060 752 22,817 AAA PBD 790 26,112 945,402 AAA PGD 0 1,383 174,256 AAA PHL 22,891 40,106 2,203,714 AAA PRB 2,068 164,756 6,215,558 AAA ROV 0 39,239 445,599 AAA SCL 0 41 238,027 AAA SVR 76,310 1,108,195 24,943,713 AAA TC 0 0 1,761 AAA TC 0 907,203 1,782,487 AAA VAF 1,266 971 99,173 Operating Units Operating Units Operating Units Operating Units Operating Units Other Operating Units 124,419 (various) (various) 43,205 18,660 1,066,583 (va	AAA LIT	0	0	4,027
AAA MLH 11,363 145,716 1,111,076 AAA OCH 1,060 752 22,817 AAA PBD 790 26,112 945,402 AAA PGD 0 1,383 174,256 AAA PHL 22,891 40,106 2,203,714 AAA PRB 2,068 164,756 6,215,558 AAA ROV 0 39,239 445,599 AAA SCL 0 41 238,027 AAA SHR 76,310 1,108,195 24,943,713 AAA SVR 0 (12,874) 93,792 AAA TC 0 90,203 1,761 AAA VAF 1,266 971 99,173 Operating Units Other Operating Units Other Operating Units Other Operating Units 7,71 124,419 (various) (various) 7,009 899 34,805 (various) (various) 7,009 899 34,805 (various) RGP/RPR 43,326 0 43,371 AAF OOA (57) 5,816 191,553	AAA LNJ	0	69,660	114,468
AAA OCH 1,060 752 22,817 AAA PBD 790 26,112 945,402 AAA PGD 0 1,383 174,256 AAA PHL 22,891 40,106 2,203,714 AAA PRB 2,068 164,756 6,215,558 AAA ROV 0 39,239 445,599 AAA SCL 0 41 236,027 AAA SCR 0 41 236,027 AAA SVR 0 (12,874) 93,792 AAA TCC 0 0 1,761 AAA TCC 0 907,203 1,782,487 AAA VAF 1,266 971 99,173 Operating Units Other Operating Units (various) (various) 0 771 124,419 (various) (various) 7,009 899 34,805 (various) (various) 7,009 899 34,805 (various) RGP/RPR 43,326 0 43,371 AAF COA (57)	AAA LUS	2,788	15,370	1,377,860
AAA PBD 790 26,112 945,402 AAA PGD 0 1,383 174,256 AAA PHL 22,891 40,106 2,203,714 AAA PRB 2,068 164,756 6,215,558 AAA ROV 0 39,239 445,599 AAA SCL 0 41 238,027 AAA SHR 76,310 1,108,195 24,943,713 AAA SVR 0 (12,874) 93,792 AAA TRC 0 0 1,761 AAA TRC 0 907,203 1,782,487 AAA VAF 1,266 971 99,173 Operating Units (various) (various) 0 771 124,419 (various) (various) 7,009 899 34,805 (various) RGP/RPR 43,326 0 43,371 AAF OOA (57) 5,816 191,553 CJV CIP 95 0 43,793 RFZ 097 56,786 41,019 343,793 RHH	AAA MLH	11,363	145,716	1,111,076
AAA PGD 0 1,383 174,256 AAA PHL 22,891 40,106 2,203,714 AAA PRB 2,068 164,756 6,215,558 AAA ROV 0 39,239 445,599 AAA SCL 0 41 238,027 AAA SHR 76,310 1,108,195 24,943,713 AAA SVR 0 (12,874) 93,792 AAA TRC 0 0 1,761 AAA TRC 0 907,203 1,782,487 AAA VAF 1,266 971 99,173 Operating Units (various) (various) 0 771 124,419 (various) (various) 7,009 899 34,805 (various) RGP/RPR 43,326 0 43,371 AAF OOA (57) 5,816 191,553 CJV CIP 95 0 431,093 RFZ 097 56,786 41,019 343,793 RHH 498 117 1,412 19,190 RRC 9	AAA OCH	1,060	752	22,817
AAA PHL 22,891 40,106 2,203,714 AAA PRB 2,068 164,756 6,215,558 AAA ROV 0 39,239 445,599 AAA SCL 0 41 238,027 AAA SHR 76,310 1,108,195 24,943,713 AAA SVR 0 1(12,874) 93,792 AAA TRC 0 0 907,203 1,761 AAA TTC 0 9907,203 1,782,487 AAA VAF 1,266 971 99,173 Operating Units Other Operating Units (various) (various) 0 771 124,419 (various) (various) 43,205 18,660 1,066,583 (various) (various) 7,009 899 34,805 (various) RGP/RPR 43,326 0 43,371 AAF OOA (57) 5,816 191,553 CJV CIP 95 0 431,093 RFZ 097 56,786 41,019 RRC 903 1,178 4,346 114,131	AAA PBD	790	26,112	945,402
AAA PRB	AAA PGD	0	1,383	174,256
AAA ROV 0 39,239 445,599 AAA SCL 0 41 238,027 AAA SHR 76,310 1,108,195 24,943,713 AAA SVR 0 (12,874) 93,792 AAA TRC 0 0 1,761 AAA TTC 0 907,203 1,782,487 AAA VAF 1,266 971 99,173 Operating Units (various) (various) 0 771 124,419 (various) (various) 43,205 18,660 1,066,583 (various) (various) 7,009 899 34,805 (various) RGP/RPR 43,326 0 43,371 AAF OOA (57) 5,816 191,553 CJV CIP 95 0 431,093 RFZ 097 56,786 41,019 343,793 RHH 498 117 1,412 19,190 RRC 903 1,178 4,346 114,131	AAA PHL	22,891	40,106	2,203,714
AAA SCL 0 41 238,027 AAA SHR 76,310 1,108,195 24,943,713 AAA SVR 0 (12,874) 93,792 AAA TRC 0 0 1,761 AAA TTC 0 907,203 1,782,487 AAA VAF 1,266 971 99,173 Operating Units (various) (various) 0 771 124,419 (various) (various) 43,205 18,660 1,066,583 (various) (various) 7,009 899 34,805 (various) RGP/RPR 43,326 0 43,371 AAF OOA (57) 5,816 191,553 CJV CIP 95 0 431,093 RFZ 097 56,786 41,019 343,793 RHH 498 117 1,412 19,190 RRC 903 1,178 4,346 114,131	AAA PRB	2,068	164,756	6,215,558
AAA SHR 76,310 1,108,195 24,943,713 AAA SVR 0 (12,874) 93,792 AAA TRC 0 0 0 1,761 AAA TTC 0 907,203 1,782,487 AAA VAF 1,266 971 99,173 Coperating Units Cother Operating Units (various) (various) 0 771 124,419 (various) (various) 7,009 899 34,805 (various) (various) 43,205 18,660 1,066,583 (various) (various) 7,009 899 34,805 (various) (Various) 43,326 0 43,371 AAF OOA (57) 5,816 191,553 CJV CIP 95 0 431,093 RFZ 097 56,786 41,019 RRC 903 1,178 4,346 114,131	AAA ROV	0	39,239	445,599
AAA SVR 0 (12,874) 93,792 AAA TRC 0 0 1,761 AAA TTC 0 907,203 1,782,487 AAA VAF 1,266 971 99,173 Operating Units Other Operating Units (various) (various) 0 771 124,419 (various) (various) 43,205 18,660 1,066,583 (various) (various) 7,009 899 34,805 (various) RGP/RPR 43,326 0 43,371 AAF OOA (57) 5,816 191,553 CJV CIP 95 0 431,093 RFZ 097 56,786 41,019 343,793 RHH 498 117 1,412 19,190 RRC 903 1,178 4,346 114,131	AAA SCL	0	41	238,027
AAA TRC 0 0 0 0 1,761 AAA TTC 0 907,203 1,782,487 AAA VAF 1,266 971 99,173 Operating Units Other Operating Units (various) (various) 0 771 124,419 (various) (various) 43,205 18,660 1,066,583 (various) (various) 7,009 899 34,805 (various) (various) 43,326 0 13,071 AAF OOA (57) 5,816 191,553 CJV CIP 95 0 431,093 RFZ 097 56,786 41,019 RRC 903 1,178 4,346 1114,131	AAA SHR	76,310	1,108,195	24,943,713
AAA TTC 0 907,203 1,782,487 AAA VAF 1,266 971 99,173 Operating Units Other Operating Units (various) (various) 0 771 124,419 (various) (various) 43,205 18,660 1,066,583 (various) (various) 7,009 899 34,805 (various) RGP/RPR 43,326 0 43,371 AAF OOA (57) 5,816 191,553 CJV CIP 95 0 431,093 RFZ 097 56,786 41,019 RRC 903 1,178 4,346 114,131	AAA SVR	0	(12,874)	93,792
AAA VAF 1,266 971 99,173 Other Operating Units (various) (various) 0 771 124,419 (various) (various) 43,205 18,660 1,066,583 (various) (various) 7,009 899 34,805 (various) RGP/RPR 43,326 0 43,371 AAF OOA (57) 5,816 191,553 CJV CIP 95 0 431,093 RFZ 097 56,786 41,019 343,793 RHH 498 117 1,412 19,190 RRC 903 1,178 4,346 114,131	AAA TRC	0	0	1,761
Operating Units Other Operating Units (various) (various) 0 771 124,419 (various) (various) 43,205 18,660 1,066,583 (various) (various) 7,009 899 34,805 (various) RGP/RPR 43,326 0 43,371 AAF OOA (57) 5,816 191,553 CJV CIP 95 0 431,093 RFZ 097 56,786 41,019 343,793 RHH 498 117 1,412 19,190 RRC 903 1,178 4,346 114,131	AAA TTC	0	907,203	1,782,487
Other Operating Units (various) (various) 0 771 124,419 (various) (various) 43,205 18,660 1,066,583 (various) (various) 7,009 899 34,805 (various) RGP/RPR 43,326 0 43,371 AAF OOA (57) 5,816 191,553 CJV CIP 95 0 431,093 RFZ 097 56,786 41,019 343,793 RHH 498 117 1,412 19,190 RRC 903 1,178 4,346 114,131	AAA VAF	1,266	971	99,173
(various) (various) 0 771 124,419 (various) (various) 43,205 18,660 1,066,583 (various) (various) 7,009 899 34,805 (various) RGP/RPR 43,326 0 43,371 AAF OOA (57) 5,816 191,553 CJV CIP 95 0 431,093 RFZ 097 56,786 41,019 343,793 RHH 498 117 1,412 19,190 RRC 903 1,178 4,346 114,131	Operating Units			
(various) (various) 43,205 18,660 1,066,583 (various) (various) 7,009 899 34,805 (various) RGP/RPR 43,326 0 43,371 AAF OOA (57) 5,816 191,553 CJV CIP 95 0 431,093 RFZ 097 56,786 41,019 343,793 RHH 498 117 1,412 19,190 RRC 903 1,178 4,346 114,131	Other Operating Units			
(various) (various) 7,009 899 34,805 (various) RGP/RPR 43,326 0 43,371 AAF OOA (57) 5,816 191,553 CJV CIP 95 0 431,093 RFZ 097 56,786 41,019 343,793 RHH 498 117 1,412 19,190 RRC 903 1,178 4,346 114,131	(various) (various)	0	771	124,419
(various) RGP/RPR 43,326 0 43,371 AAF OOA (57) 5,816 191,553 CJV CIP 95 0 431,093 RFZ 097 56,786 41,019 343,793 RHH 498 117 1,412 19,190 RRC 903 1,178 4,346 114,131	(various) (various)	43,205	18,660	1,066,583
AAF OOA (57) 5,816 191,553 CJV CIP 95 0 431,093 RFZ 097 56,786 41,019 343,793 RHH 498 117 1,412 19,190 RRC 903 1,178 4,346 114,131	(various) (various)	7,009	899	34,805
CJV CIP 95 0 431,093 RFZ 097 56,786 41,019 343,793 RHH 498 117 1,412 19,190 RRC 903 1,178 4,346 114,131	(various) RGP/RPR	43,326	0	43,371
RFZ 097 56,786 41,019 343,793 RHH 498 117 1,412 19,190 RRC 903 1,178 4,346 114,131	AAF OOA	(57)	5,816	191,553
RHH 498 117 1,412 19,190 RRC 903 1,178 4,346 114,131	CJV CIP	95	0	431,093
RRC 903 1,178 4,346 114,131	RFZ 097	56,786	41,019	343,793
	RHH 498	117	1,412	19,190
	RRC 903	1,178	4,346	114,131
	RSC HPS	38,287	41,352	2,249,509

Cost Estimation	Total Estimated	Roll Forward	Total Claimable
22	522	(303)	220
114	2,646	645	3,292
(205)	14,524	739	15,263
1,205	4,935	(44,858)	(39,923)
253	5,885	(1,139)	4,746
6,401	10,428	2,871	13,300
(16,239)	98,229	(101,901)	(3,672)
2,956	1,380,817	(413,778)	967,039
(100,929)	1,010,148	(1,130,774)	(120,626)
(2,965)	19,851	(22,760)	(2,909)
(80,873)	864,529	(232,227)	632,303
(24,107)	150,149	(29,547)	120,602
(93,839)	2,109,875	(773,360)	1,336,516
(895,790)	5,319,768	(612,201)	4,707,568
(30,722)	414,877	(832,905)	(418,027)
10,075	248,102	110,287	358,389
(711,117)	24,232,596	(370,940)	23,861,656
(8,993)	84,799	(152,202)	(67,403)
81	1,843	(21)	1,822
(122,768)	1,659,719	(679,500)	980,219
(8,258)	90,915	19,740	110,655
18,107	142,526	(391,951)	(249,425)
30,867	1,097,450	(882,033)	215,417
11,014	45,819	16,879	62,698
(24,616)	18,755	(9,240)	9,515
25,927	217,480	(52,451)	165,029
(408,792)	22,301	(1,844,623)	(1,822,322)
19,032	362,825	(385,824)	(22,999)
2,254	21,444	(423)	21,021
1,750	115,882	46,399	162,281
119,360	2,368,869	(327,379)	2,041,490

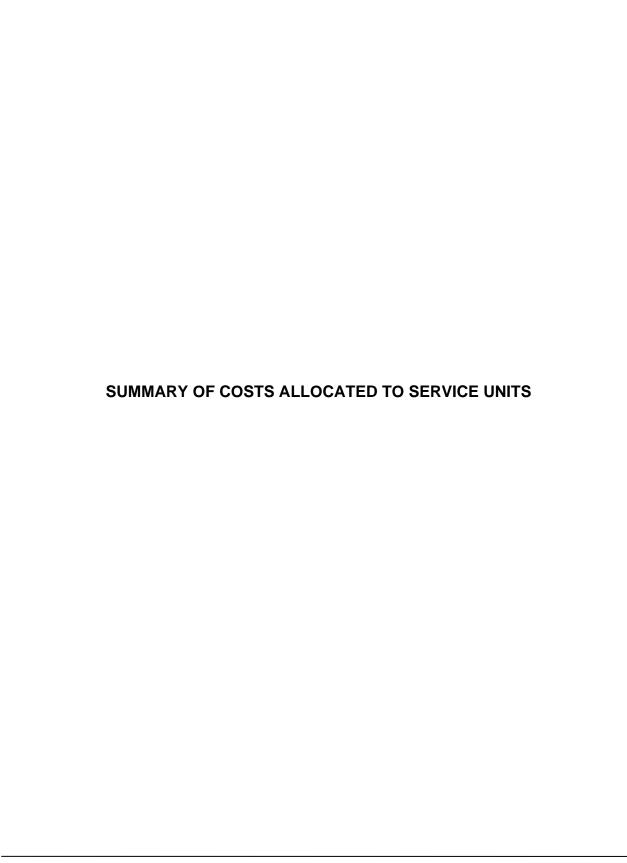
COSTS A	LLOCATED Dept	то	Space Use	Computer Software + Equipment Use	Utilities	Rent	Auditor/ Controller AAA-ACR		
SAA	TRA	Transportation (all funds)	127,214	2,171,922	133,198	0	191,221		
SAC	JOB	Workforce Development (all funds)	0	17,175	0	0	138,315		
SAP	CLB	County Library	320,047	72,719	2,812	0	232,521		
SFH	CAO	Disaster Recovery Fund	0	0	0	0	484		
SKX	106	SBC Fire Protection District	460,776	2,783,777	28,802	0	369,312		
SMI	ICM	Inland Cnties Emrgncy Mdcl Agnt (ICEMA)	0	40,966	0	0	13,450		
STD	905	Authority for the Handicapped	0	0	0	0	81,376		
Operating U	nits								
All Other									
(various)	(various)	All Other	1,692,079	283,582	678,653	81,072	596,812		
(various)	(various)	Self-Gov'd Special Districts (summary)	0	0	0	0	6,258		
MPA	500	Mojave Desert AQMD (all funds)	0	0	0	0	2,723		
NFY	870	S A N B A G (all funds)	0	1,433	0	0	(7,407)		
NGJ	875	Inland Library System (all funds)	0	0	0	0	1,272		
NHY	890	LAFCO	0	0	0	0	3,694		
NIA	900	Law Library	0	0	0	0	1,997		
PAB	RET	Board of Retirement - Admin	0	5,705	0	0	18,683		
	То	tals	11,421,270	12,059,731	14,307,492	81,072	9,888,416		

Arch. & Eng. AAA-ANE	County Admin. Office AAA-CAO	County Counsel AAA-CCL	Fac. Mgmt Custodial AAA-FMC	Fac. Mgmt Grounds AAA-FMG	Fac. Mgmt Maint. AAA-FMM	Human Resources AAA- HRD/UNI	Purch. AAA-PUR	
0	120,550	75,934	50,182	39,894	76,948	444,495	27,110	
0	35,290	5,951	0	0	3,295	53,602	96,984	
0	121,784	4,806	1,294	6,192	17,214	178,060	11,455	
0	0	0	0	0	0	0	0	
0	0	3,040	21,607	4,668	27,080	74,832	31,501	
0	6,081	(3,084)	0	0	0	5,684	14,319	
0	0	0	0	0	0	0	0	
0	0	47,013	560,119	146,220	261,030	340,506	573	
0	0	(1,824)	0	0	0	63,691	0	
0	0	0	0	0	0	0	0	
0	0	41,055	0	0	0	8,567	0	
0	0	0	0	0	0	724	0	
0	1,662	0	0	0	0	985	0	
0	0	0	0	0	0	0	0	
0	0	0	0	0	0	34,712	0	

5 WD .	Real Est Services AAA-	IS System Dev	Total
Fund/Dept	RPR/RNT	AAA-SDD	Actual
SAA TRA	159,024	(35,701)	3,581,991
SAC JOB	12,496	6,756	369,864
SAP CLB	18,510	23,683	1,011,096
SFH CAO	0	0	484
SKX 106	21,318	74,761	3,901,473
SMIICM	2,011	2,402	81,828
STD 905	0	0	81,376
Operating Units			
All Other			
(various) (various)	36,178	21,844	4,745,680
(various) (various)	(75)	0	68,050
MPA 500	0	0	2,723
NFY 870	11,424	(31,996)	23,076
NGJ 875	0	234	2,230
NHY 890	0	12,432	18,772
NIA 900	0	0	1,997
PAB RET	0	2,856	61,956
	821,789	5,974,814	82,142,225

Cost Estimation	Total Estimated	Roll Forward	Total Claimable
(229,449)	3,352,541	(289,459)	3,063,082
193,885	563,749	150,986	714,734
14,542	1,025,639	(207,889)	817,750
22	507	(2,748)	(2,241)
31,805	3,933,278	(272,945)	3,660,332
30,212	112,039	81,828	193,867
3,064	84,440	(20,732)	63,708
(1,307,144) 5,649	3,438,536 73,698	(2,370,535) (91,841)	1,068,001 (18,143)
877	3,600	(9,401)	(5,802)
(58,713)	(35,637)	(238,088)	(273,724)
35	2,264	(433)	1,831
(509)	18,263	(36,646)	(18,382)
497	2,494	(3,680)	(1,186)
862	62,819	29,151	91,970
(3,728,246)	78,413,979	(17,810,357)	60,603,623





COUNTY WIDE COST ALLOCATION PLAN SUMMARY OF COSTS ALLOCATED TO SERVICE UNITS

COSTS	S ALLOCATI	ED FROM	Auditor/ Controller AAA-ACR	Arch. & Eng. AAA-ANE	County Admin. Office AAA-CAO	County Counsel AAA-CCL	Fac. Mgmt Custodial AAA-FMC			
Central	Support Ser	vice Units								
AAA	ACR	Auditor/Controller-Recorder	2,027,632	110,798	97,627	33,627	22,870			
AAA	ANE	Architecture & Engineering	0	0	0	0	0			
AAA	CAO	County Administrative Office	55,673	6,261	8,078	22,068	11,665			
AAA	CCL	County Counsel	77,969	154,289	200,055	1,504,412	14,316			
AAA	FMC	Facilities Management - Custodial	19,722	22,817	36,341	61,648	8,436			
AAA	FMG	Facilities Management - Grounds	9,012	9,227	14,696	24,927	11,279			
AAA	FMM	Facilities Management - Maintenance	45,593	31,858	53,993	91,806	41,067			
AAA	HRD/UNI	Human Resources	(78,228)	6,408	7,853	47,080	31,855			
AAA	PUR	Purchasing	29,109	0	3,217	9,499	1,762			
AAA	RPR/RNT	Real Estate Services/Rent	149	0	47,133	2,129	0			
AAA	SDD	IS - System Development	1,300,088	48,443	360,462	4,908	99,531			
	To	otals	3,486,719	390,100	829,456	1,802,103	242,780			

COUNTY WIDE COST ALLOCATION PLAN SUMMARY OF COSTS ALLOCATED TO SERVICE UNITS

Total	IS System Dev AAA-SDD	Real Est Services AAA- RPR/RNT	Purch. AAA-PUR	Human Resources AAA- HRD/UNI	Fac. Mgmt Maint. AAA-FMM	Fac. Mgmt Grounds AAA-FMG
2,530,24	25,146	28,862	54,220	76,222	42,184	11,061
(0	0	0	0	0	0
196,464	27,760	4,882	4,652	33,704	16,206	5,515
2,309,899	62,399	36,437	37,731	207,968	14,316	0
223,276	0	3,844	9,045	46,871	10,756	3,796
114,39	0	0	1,496	9,507	14,381	19,867
416,854	3,064	13,579	4,817	60,236	52,360	18,480
125,990	(4,880)	3,576	4,428	86,378	16,276	5,244
74,152	3,371	306	1,379	2,911	20,377	2,222
72,623	0	23,213	0	0	0	0
4,625,636	1,858,182	5,712	120,499	655,843	127,139	44,825
10,689,522	1,975,042	120,409	238,267	1,179,640	313,995	111,010



SERVICE UNITS EXPENDITURE DETAIL

Fund	Dept		Salaries and Employee Benefits	Services and Supplies	Prior Year	Total Current Expenditures
Centra	I Support S	Service Units				
AAA	ACR	Auditor/Controller - Recorder	15,309,691	3,944,084	966,850	20,220,626
AAA	ANE	Architecture & Engineering	2,417,214	218,833	9,716	2,645,763
AAA	CAO	County Administrative Office	4,855,857	500,170	270,166	5,626,193
AAA	CCL	County Counsel	11,282,772	561,225	75,131	11,919,128
AAA	FMC	Facilities Management - Custodial	1,818,158	2,393,420	86,473	4,298,051
AAA	FMG	Facilities Management - Grounds	1,044,811	715,575	1,580	1,761,966
AAA	FMM	Facilities Management - Maintenance	4,263,473	3,363,506	317,490	7,944,469
AAA	HRD/UNI	Human Resources	15,467,042	3,517,342	9,810	18,994,194
AAA	PUR	Purchasing	1,478,923	116,986	2,405	1,598,315
AAA	RPR/RNT	Real Estate Services/Rent	1,770,596	243,243	1,532	2,015,371
AAA	SDD	IS - Systems Development	11,741,163	3,076,022	88,630	14,905,814
		TOTALS	71,449,700	18,650,406	1,829,783	91,929,889

			Computer Software		Equip	ment	
Fund	Dept		Acquisition Costs	Depreciation Expense	Acquisition Costs	Use Allow 0.066667	Total
Central	Support Se	rvice Units					
AAA	ACR	Auditor/Controller - Recorder	95,350	21,396	2,290,087	152,673	174,069
AAA	ANE	Architecture & Engineering	109,305	3,036	28,724	1,915	4,95
AAA	CAO	County Administrative Office	0	0	81,946	5,463	5,463
AAA	CCL	County Counsel	0	0	81,354	5,424	5,424
AAA	FMC	Facilities Management - Custodial	0	0	2,944	196	196
AAA	FMG	Facilities Management - Grounds	0	0	70,940	4,729	4,729
AAA	FMM	Facilities Management - Maintenance	0	0	133,431	8,895	8,895
AAA	HRD/UNI	Human Resources	0	0	11,970	798	798
AAA	PUR	Purchasing	0	0	21,461	1,431	1,43′
AAA	RPR/RNT	Real Estate Services/Rent	0	0	0	0	(
AAA	SDD	IS - Systems Development	0	0	164,595	10,973	10,973
		SUBTOTALS	204,655	24,432	2,887,452	192,498	216,930
Intornal	I Service Fu	nde					
IAG	PUR	Printing Services	0	0	0	0	(
IAJ	(various)	IS - Computer Operations	0	0	0	0	(
IAM	(various)	IS - Network Services	0	0	0	0	(
IAV	PUR	Surplus Property & Storage Operations	0	0	0	0	(
IAY	PUR	Mail Services	0	0	0	0	(
IBA	VHS	Fleet Mgmt - Motor Pool	0	0	0	0	(
IBP	RMG	Risk Management (all funds)	0	0	0	0	(
ICB	VHS	Fleet Mgmt - Garage/Warehouse	0	0	0	0	(
		SUBTOTALS	0	0	0	0	(
Enterpr	rise Funds						
EAA	SWM	Solid Waste Management (all funds)	0	0	0	0	(

			Computer	Software	Equip	ment		
Fund	Dept		Acquisition Costs	Depreciation Expense	Acquisition Costs	Use Allow 0.066667	Total	
EAD	MCR	Arrowhead Regional Medical Center (all fun	0	0	0	0	0	
		SUBTOTALS	0	0	0	0	0	
Genera	l Fund Ope	erating Units						
AAA	ADS	Behavioral Health - Alcohol & Drug Service	0	0	9,530	635	635	
AAA	APT	Airports Administration	0	0	674,565	44,971	44,971	
AAA	ASR	Assessor	0	0	265,141	17,676	17,676	
AAA	AWM	Agriculture/Weights & Measures	0	0	779,196	51,947	51,947	
AAA	BDF	Board of Supervisors (all districts)	0	0	13,641	909	909	
AAA	CBD	Clerk of the Board	0	0	0	0	0	
AAA	ССМ	County Museum	0	0	273,738	18,249	18,249	
AAA	CCP	Regional Parks	0	0	1,790,876	119,392	119,392	
AAA	ccs	California Children's Services	0	0	21,918	1,461	1,461	
AAA	CTN	Court Facilities/Judicial Benefits	0	0	0	0	0	
AAA	DAT	District Attorney	6,000	167	217,785	14,519	14,686	
AAA	DCS	Child Support Services	0	0	0	0	0	
AAA	DPA	Human Services - Admin	0	0	0	0	0	
AAA	EDF	Economic Development Function	0	0	180,925	12,062	12,062	
AAA	EMC	Emergency Medical Care Costs	0	0	0	0	0	
AAA	FLP	Family Law Program	0	0	0	0	0	
AAA	GJY	Grand Jury	0	0	0	0	0	
AAA	HCC	Health Care Costs	0	0	0	0	0	
AAA	IDC	Indigent Defense	0	0	0	0	0	
AAA	LIT	Litigation Proceeds and Uses	0	0	0	0	0	
AAA	LNJ	Law and Justice Group	0	0	433,650	28,910	28,910	
AAA	LUS	Land Use Services Department	184,999	5,139	325,551	21,703	26,842	
AAA	MLH	Behavioral Health	0	0	0	0	0	
AAA	OCH	HRD - Employee Health and Wellness	0	0	7,957	530	530	

			Computer Software		Equi		
	5 .		Acquisition	Depreciation	Acquisition	Use Allow	
Fund	Dept		Costs	Expense	Costs	0.066667	Total
AAA	PBD	Public Defender	0	0	358,207	23,881	23,88
AAA	PGD	Public Guardian	0	0	53,544	3,570	3,570
AAA	PHL	Public Health	194,204	6,795	3,198,426	213,229	220,024
AAA	PRB	Probation	0	0	828,623	55,242	55,242
AAA	ROV	Registrar of Voters	0	0	856,879	57,126	57,120
AAA	SCL	County Schools	0	0	0	0	(
AAA	SHR	Sheriff	1,078,280	89,798	75,890,745	5,059,408	5,149,206
AAA	SVR	Surveyor	0	0	619,105	41,274	41,274
AAA	TRC	Trial Court Funding	0	0	0	0	(
AAA	TTC	Treasurer -Tax Collector	0	0	1,098,488	73,233	73,233
AAA	VAF	Veterans Affairs	0	0	13,246	883	883
		SUBTOTALS	1,463,483	101,899	87,911,737	5,860,812	5,962,71
Other O	perating Un	nits					
various)	(various)	Brd-Gov'd Fire Districts (summary)	0	0	1,510,713	100,715	100,71
(various)	(various)	Brd-Gov'd Special Districts (summary)	0	0	6,925,315	461,690	461,690
(various)	(various)	Redevelopment Agency - RDA	0	0	16,355	1,090	1,090
(various)	RGP/RPR	El Mirage Project	0	0	0	0	(
AAF	OOA	Aging and Adult Services	0	0	44,078	2,939	2,93
AAF				•	79,070	5,271	5,27
	CIP	Capital Improvement Funds - All Funds	0	0	13,010	3,271	0,21
CJV	CIP 097	Capital Improvement Funds - All Funds Flood Control District (all zones)	0	0	63,248	4,217	•
CJV RFZ					•		4,21
CJV RFZ RHH	097	Flood Control District (all zones)	0	0	63,248		4,21
CJV RFZ RHH RRC	097 498	Flood Control District (all zones) IHSS Public Authority	0	0	63,248	4,217 0	4,21
CJV RFZ RHH RRC RSC	097 498 903	Flood Control District (all zones) IHSS Public Authority Children & Families First Comm.	0 0 0	0 0 0	63,248	4,217 0 0	4,21 143,81
CJV RFZ RHH RRC RSC	097 498 903 HPS	Flood Control District (all zones) IHSS Public Authority Children & Families First Comm. Headstart/Preschool Services	0 0 0	0 0 0 0	63,248 0 0 2,157,281	4,217 0 0 143,819	4,21 143,81 2,171,92
CJV RFZ RHH RRC RSC SAA SAC	097 498 903 HPS TRA	Flood Control District (all zones) IHSS Public Authority Children & Families First Comm. Headstart/Preschool Services Transportation (all funds)	0 0 0 0	0 0 0 0	63,248 0 0 2,157,281 32,578,666	4,217 0 0 143,819 2,171,922	4,217 ((((143,819 2,171,922 17,179 72,719

			Computer	Software	Equi	pment	
			Acquisition	Depreciation	Acquisition		
Fund	Dept		Costs	Expense	Costs	0.066667	Total
SKX	106	SBC Fire Protection District	0	0	41,756,453	2,783,777	2,783,777
SMI	ICM	Inland Cnties Emrgncy Mdcl Agnt (ICEMA)	0	0	614,480	40,966	40,966
STD	905	Authority for the Handicapped	0	0	0	0	C
		SUBTOTALS	0	0	87,094,058	5,806,300	5,806,300
All Other	r						
(various)	(various)	All Other	0	0	4,253,715	283,582	283,582
(various)	(various)	Self-Gov'd Special Districts (summary)	0	0	0	0	C
MPA	500	Mojave Desert AQMD (all funds)	0	0	0	0	C
NFY	870	S A N B A G (all funds)	0	0	21,500	1,433	1,433
NGJ	875	Inland Library System (all funds)	0	0	0	0	C
NHY	890	LAFCO	0	0	0	0	C
NIA	900	Law Library	0	0	0	0	C
PAB	RET	Board of Retirement - Admin	0	0	85,572	5,705	5,705
		SUBTOTALS	0	0	4,360,787	290,721	290,721
		TOTALS	1,668,139	126,331	182,254,035	12.150.330	12,276,661

RENT - ALLOWED COSTS

Fund	Dept		Rent Paid by Real Estate Svcs For Others	Less Amount Transferred To User	Total Allowed Costs
Centra	ıl Support	Service Units			
AAA	ACR	Auditor/Controller - Recorder	78,161	78,161	0
AAA	ANE	Architecture & Engineering	0	0	0
AAA	CAO	County Administrative Office	0	0	0
AAA	CCL	County Counsel	6,234	6,234	0
AAA	FMC	Facilities Management - Custodial	0	0	0
AAA	FMG	Facilities Management - Grounds	0	0	0
AAA	FMM	Facilities Management - Maintenance	0	0	0
AAA	HRD/UNI	Human Resources	0	0	0
AAA	PUR	Purchasing	0	0	0
AAA	RPR/RNT	Real Estate Services/Rent	0	0	0
AAA	SDD	IS - Systems Development	0	0	0
		SUBTOTALS	84,395	84,395	0
	al Service		0	0	0
IAG	PUR	Printing Services	0	0	0
IAJ IAM	(various)	IS - Computer Operations IS - Network Services	0	0	0
IAV	(various) PUR		25,198	25,198 0	0
IAY	PUR	Surplus Property & Storage Operations Mail Services	0	0	0
IBA	VHS		0	0	0
IBP	RMG	Fleet Mgmt - Motor Pool Rick Management (all funds)	0	0	0
ICB	VHS	Risk Management (all funds) Fleet Mgmt - Garage/Warehouse			0
	VΠδ		68,400	68,400	0
		SUBTOTALS	93,598	93,598	0
Enterp	rise Fund	s			
EAA	SWM	Solid Waste Management (all funds)	0	0	0

RENT - ALLOWED COSTS

Fund	Dept		Rent Paid by Real Estate Svcs For Others	Less Amount Transferred To User	Total Allowed Costs
EAD	MCR	Arrowhead Regional Medical Center (all funds)) 404,085	404,085	0
		SUBTOTALS	404,085	404,085	0
Genera	al Fund C	Operating Units			
AAA	ADS	Behavioral Health - Alcohol & Drug Services	210,389	210,389	0
AAA	APT	Airports Administration	0	0	0
AAA	ASR	Assessor	138,263	138,263	0
AAA	AWM	Agriculture/Weights & Measures	75,069	75,069	0
AAA	BDF	Board of Supervisors (all districts)	56,770	56,770	0
AAA	CBD	Clerk of the Board	0	0	0
AAA	CCM	County Museum	105,992	105,992	0
AAA	CCP	Regional Parks	0	0	0
AAA	ccs	California Children's Services	312,800	312,800	0
AAA	CTN	Court Facilities/Judicial Benefits	0	0	0
AAA	DAT	District Attorney	777,495	777,495	0
AAA	DCS	Child Support Services	2,587,869	2,587,869	0
AAA	DPA	Human Services - Admin	18,322,519	18,322,519	0
AAA	EDF	Economic Development Function	264,054	264,054	0
AAA	EMC	Emergency Medical Care Costs	0	0	0
AAA	FLP	Family Law Program	0	0	0
AAA	GJY	Grand Jury	0	0	0
AAA	HCC	Health Care Costs	9,106	9,106	0
AAA	IDC	Indigent Defense	0	0	0
AAA	LIT	Litigation Proceeds and Uses	0	0	0
AAA	LNJ	Law and Justice Group	0	0	0
AAA	LUS	Land Use Services Department	266,100	266,100	0
AAA	MLH	Behavioral Health	3,980,854	3,980,854	0
AAA	OCH	HRD - Employee Health and Wellness	83,875	83,875	0

RENT - ALLOWED COSTS

Fund	Dept		Rent Paid by Real Estate Svcs For Others	Less Amount Transferred To User	Total Allowed Costs
AAA	PBD	Public Defender	501,868	501,868	0
AAA	PGD	Public Guardian	0	0	0
AAA	PHL	Public Health	3,093,561	3,093,561	0
AAA	PRB	Probation	1,337,431	1,337,431	0
AAA	ROV	Registrar of Voters	0	0	0
AAA	SCL	County Schools	0	0	0
AAA	SHR	Sheriff	634,474	634,474	0
AAA	SVR	Surveyor	0	0	0
AAA	TRC	Trial Court Funding	0	0	0
AAA	TTC	Treasurer -Tax Collector	0	0	0
AAA	VAF	Veterans Affairs	39,784	39,784	0
		SUBTOTALS	32,798,271	32,798,271	0
Other	Operating	Units			
(various	(various)	Brd-Gov'd Fire Districts (summary)	0	0	0
	(various)		0 25.630	0 25.630	0
(various	(various)	Brd-Gov'd Special Districts (summary)	25,630	25,630	0
(various (various	(various) (various)	Brd-Gov'd Special Districts (summary) Redevelopment Agency - RDA	25,630 97,572	25,630 97,572	0
(various (various (various	(various) (various) (various) (various)	Brd-Gov'd Special Districts (summary) Redevelopment Agency - RDA El Mirage Project	25,630 97,572 0	25,630 97,572 0	0 0 0
(various (various (various AAF	(various) (various) (various) (various) (various)	Brd-Gov'd Special Districts (summary) Redevelopment Agency - RDA El Mirage Project Aging and Adult Services	25,630 97,572 0 31,824	25,630 97,572 0 31,824	0
(various (various (various AAF CJV	(various) (various) (various) (various)	Brd-Gov'd Special Districts (summary) Redevelopment Agency - RDA El Mirage Project	25,630 97,572 0	25,630 97,572 0	0 0 0
(various (various (various AAF	(various) (various) (various) (various) (various) (various)	Brd-Gov'd Special Districts (summary) Redevelopment Agency - RDA El Mirage Project Aging and Adult Services Capital Improvement Funds - All Funds	25,630 97,572 0 31,824	25,630 97,572 0 31,824	0 0 0 0
(various (various (various AAF CJV RFZ	(various) (various) (various) (various) (various) (various) (various)	Brd-Gov'd Special Districts (summary) Redevelopment Agency - RDA El Mirage Project Aging and Adult Services Capital Improvement Funds - All Funds Flood Control District (all zones)	25,630 97,572 0 31,824 0	25,630 97,572 0 31,824 0	0 0 0 0 0
(various (various (various AAF CJV RFZ	(various) (various) (various) RGP/RP OOA CIP 097 498	Brd-Gov'd Special Districts (summary) Redevelopment Agency - RDA El Mirage Project Aging and Adult Services Capital Improvement Funds - All Funds Flood Control District (all zones) IHSS Public Authority	25,630 97,572 0 31,824 0 0	25,630 97,572 0 31,824 0 0	0 0 0 0 0
(various (various (various AAF CJV RFZ RHH RRC RSC	(various) (various) (various) RGP/RP OOA CIP 097 498 903	Brd-Gov'd Special Districts (summary) Redevelopment Agency - RDA El Mirage Project Aging and Adult Services Capital Improvement Funds - All Funds Flood Control District (all zones) IHSS Public Authority Children & Families First Comm.	25,630 97,572 0 31,824 0 0 0	25,630 97,572 0 31,824 0 0 0	0 0 0 0 0 0
(various (various (various AAF CJV RFZ RHH RRC	(various) (vario	Brd-Gov'd Special Districts (summary) Redevelopment Agency - RDA El Mirage Project Aging and Adult Services Capital Improvement Funds - All Funds Flood Control District (all zones) IHSS Public Authority Children & Families First Comm. Headstart/Preschool Services	25,630 97,572 0 31,824 0 0 0 0	25,630 97,572 0 31,824 0 0 0 0 0 2,360,464	0 0 0 0 0 0 0
(various (various AAF CJV RFZ RHH RRC RSC	(various) (various) (various) (various) (various) RGP/RP OOA CIP 097 498 903 HPS TRA	Brd-Gov'd Special Districts (summary) Redevelopment Agency - RDA El Mirage Project Aging and Adult Services Capital Improvement Funds - All Funds Flood Control District (all zones) IHSS Public Authority Children & Families First Comm. Headstart/Preschool Services Transportation (all funds)	25,630 97,572 0 31,824 0 0 0 0 0 2,360,464 27,449	25,630 97,572 0 31,824 0 0 0 0 0 2,360,464 27,449	

RENT - ALLOWED COSTS

Fund	Dept		Rent Paid by Real Estate Svcs For Others	Less Amount Transferred To User	Total Allowed Costs
SKX	106	SBC Fire Protection District	23,193	23,193	0
SMI	ICM	Inland Cnties Emrgncy Mdcl Agnt (ICEMA)	135,351	135,351	0
STD	905	Authority for the Handicapped	0	0	0
		SUBTOTALS	4,495,111	4,495,111	0
All Othe	er				
various)	(various)	All Other	81,072	0	81,072
(various)	(various)	Self-Gov'd Special Districts (summary)	0	0	0
MPA	500	Mojave Desert AQMD (all funds)	0	0	0
NFY	870	S A N B A G (all funds)	0	0	0
NGJ	875	Inland Library System (all funds)	0	0	0
NHY	890	LAFCO	0	0	0
AIV	900	Law Library	0	0	0
PAB	RET	Board of Retirement - Admin	0	0	0
		SUBTOTALS	81,072	0	81,072
		TOTALS	37,956,532	37,875,460	81,072

			County-Owned Buildi		
				Space Use	
Fund	Dept		Acquisition Cost	Allowance 2%	
runu	Бері		Cost	2 /6	
Central	l Support Se	rvice Units			
AAA	ACR	Auditor/Controller - Recorder	11,049,812	220,996	
AAA	ANE	Architecture & Engineering	2,024,779	40,496	
AAA	CAO	County Administrative Office	3,225,012	64,500	
AAA	CCL	County Counsel	5,470,118	109,402	
AAA	FMC	Facilities Management - Custodial	738,794	14,776	
AAA	FMG	Facilities Management - Grounds	332,457	6,649	
AAA	FMM	Facilities Management - Maintenance	941,962	18,839	
AAA	HRD/UNI	Human Resources	2,558,029	51,161	
AAA	PUR	Purchasing	625,516	12,510	
AAA	RPR/RNT	Real Estate Services/Rent	345,144	6,903	
AAA	SDD	IS - Systems Development	169,099	3,382	
		SUBTOTALS	27,480,724	549,614	
Interna	I Service Fu	nds			
IAG	PUR	Printing Services	893,928	17,879	
IAJ	(various)	IS - Computer Operations	10,543,073	210,861	
IAM	(various)	IS - Network Services	1,610,210	32,204	
IAV	PUR	Surplus Property & Storage Operations	1,036,126	20,723	
IAY	PUR	Mail Services	293,854	5,877	
IBA	VHS	Fleet Mgmt - Motor Pool	0	0	
IBP	RMG	Risk Management (all funds)	2,397,504	47,950	
ICB	VHS	Fleet Mgmt - Garage/Warehouse	0	0	
		SUBTOTALS	16,774,695	335,494	
Enterp	rise Funds				
EAA	SWM	Solid Waste Management (all funds)	0	0	
EAD	MCR	Arrowhead Regional Medical Center (all funds)	0	0	
		SUBTOTALS	0	0	

			County-Owr	ned Buildings
				Space Use
F	Dant	Dont	Acquisition	Allowance
Fund	Dept		Cost	2%
Senera	l Fund Ope	erating Units		
AAA	ADS	Behavioral Health - Alcohol & Drug Services	8,031	161
AAA	APT	Airports Administration	1,895,910	37,918
AAA	ASR	Assessor	6,160,082	123,202
AAA	AWM	Agriculture/Weights & Measures	638,399	12,768
AAA	BDF	Board of Supervisors (all districts)	6,537,055	130,741
AAA	CBD	Clerk of the Board	1,115,621	22,312
AAA	CCM	County Museum	6,917,106	138,342
AAA	CCP	Regional Parks	22,647,521	452,950
AAA	ccs	California Children's Services	0	0
AAA	CTN	Court Facilities/Judicial Benefits	0	0
AAA	DAT	District Attorney	12,293,419	245,868
AAA	DCS	Child Support Services	0	0
AAA	DPA	Human Services - Admin	2,385,373	47,707
AAA	EDF	Economic Development Function	1,148,356	22,967
AAA	EMC	Emergency Medical Care Costs	0	0
AAA	FLP	Family Law Program	0	0
AAA	GJY	Grand Jury	85,872	1,717
AAA	HCC	Health Care Costs	0	0
AAA	IDC	Indigent Defense	0	0
AAA	LIT	Litigation Proceeds and Uses	0	0
AAA	LNJ	Law and Justice Group	0	0
AAA	LUS	Land Use Services Department	6,377,012	127,540
AAA	MLH	Behavioral Health	0	0
AAA	OCH	HRD - Employee Health and Wellness	0	0
AAA	PBD	Public Defender	5,832,973	116,659
AAA	PGD	Public Guardian	1,712,395	34,248
AAA	PHL	Public Health	10,387,767	207,755
AAA	PRB	Probation	75,776,060	1,515,521
AAA	ROV	Registrar of Voters	2,157,494	43,150
AAA	SCL	County Schools	4,167,365	83,347
AAA	SHR	Sheriff	234,870,754	4,697,415
AAA	SVR	Surveyor	435,653	8,713

			County-Owr	ned Buildings	
			A	Space Use	
Fund	Dept		Acquisition Cost	Allowance 2%	
i uiiu				270	
AAA	TRC	Trial Court Funding	0	0	
AAA	TTC	Treasurer -Tax Collector	2,608,810	52,176	
AAA	VAF	Veterans Affairs	346,992	6,940	
		SUBTOTALS	406,506,021	8,130,120	
Other Op	erating Un	its			
(various)	(various)	Brd-Gov'd Fire Districts (summary)	84,976	1,700	
(various)	(various)	Brd-Gov'd Special Districts (summary)	12,957,386	259,148	
(various)	(various)	Redevelopment Agency - RDA	0	0	
(various)	RGP/RPR	El Mirage Project	0	0	
AAF	OOA	Aging and Adult Services	0	0	
CJV	CIP	Capital Improvement Funds - All Funds	0	0	
RFZ	097	Flood Control District (all zones)	1,565,479	31,310	
RHH	498	IHSS Public Authority	0	0	
RRC	903	Children & Families First Comm.	0	0	
RSC	HPS	Headstart/Preschool Services	3,169,125	63,383	
SAA	TRA	Transportation (all funds)	6,360,698	127,214	
SAC	JOB	Workforce Development (all funds)	0	0	
SAP	CLB	County Library	16,002,352	320,047	
SFH	CAO	Disaster Recovery Fund	0	0	
SKX	106	SBC Fire Protection District	23,038,824	460,776	
SMI	ICM	Inland Cnties Emrgncy Mdcl Agnt (ICEMA)	0	0	
STD	905	Authority for the Handicapped	0	0	
		SUBTOTALS	63,178,841	1,263,577	
All Other	•				
(various)	(various)	All Other	84,603,933	1,692,079	
(various)	(various)	Self-Gov'd Special Districts (summary)	0	0	
MPA	500	Mojave Desert AQMD (all funds)	0	0	
NFY	870	S A N B A G (all funds)	0	0	
NGJ	875	Inland Library System (all funds)	0	0	
NHY	890	LAFCO	0	0	

			County-Owr	ned Buildings	
				Space Use	
			Acquisition	Allowance	
Fund	Dept		Cost	2%	
NIA	900	Law Library	0	0	
PAB	RET	Board of Retirement - Admin	0	0	
		SUBTOTALS	84,603,933	1,692,079	
		TOTALS	598,544,213	11,970,884	

Fund	Dept	ı	Utilities Paid by Facilities Management For Other	Less Refunds/Amount Transferred To User	Total Allowed Costs
Central	Support Se	rvice Units			
AAA	ACR	Auditor/Controller - Recorder	216,858	0	216,858
AAA	ANE	Architecture & Engineering	28,725	0	28,725
AAA	CAO	County Administrative Office	45,752	0	45,752
AAA	CCL	County Counsel	77,603	0	77,603
AAA	FMC	Facilities Management - Custodial	58,576	0	58,576
AAA	FMG	Facilities Management - Grounds	26,359	0	26,359
AAA	FMM	Facilities Management - Maintenance	74,685	0	74,685
AAA	HRD/UNI	Human Resources	90,751	0	90,751
AAA	PUR	Purchasing	25,776	0	25,776
AAA	RPR/RNT	Real Estate Services/Rent	14,757	0	14,757
AAA	SDD	IS - Systems Development	6,277	0	6,277
		CURTOTALO	000 404	•	666 404
		SUBTOTALS	666,121	0	666,121
	I Service Fu	nds			<u> </u>
IAG	PUR	nds Printing Services	34,146	0	34,146
IAG IAJ	PUR (various)	nds Printing Services IS - Computer Operations	34,146 564,524	0 0	34,146 564,524
IAG IAJ IAM	PUR (various) (various)	nds Printing Services IS - Computer Operations IS - Network Services	34,146 564,524 147,558	0 0 0	34,146 564,524 147,558
IAG IAJ IAM IAV	PUR (various) (various) PUR	Printing Services IS - Computer Operations IS - Network Services Surplus Property & Storage Operations	34,146 564,524 147,558 42,696	0 0 0 0	34,146 564,524 147,558 42,696
IAG IAJ IAM IAV IAY	PUR (various) (various) PUR PUR	Printing Services IS - Computer Operations IS - Network Services Surplus Property & Storage Operations Mail Services	34,146 564,524 147,558 42,696 12,109	0 0 0 0	34,146 564,524 147,558 42,696 12,109
IAG IAJ IAM IAV IAY IBA	PUR (various) (various) PUR PUR VHS	Printing Services IS - Computer Operations IS - Network Services Surplus Property & Storage Operations Mail Services Fleet Mgmt - Motor Pool	34,146 564,524 147,558 42,696 12,109 1,355	0 0 0 0 0	34,146 564,524 147,558 42,696 12,109 1,355
IAG	PUR (various) (various) PUR PUR	Printing Services IS - Computer Operations IS - Network Services Surplus Property & Storage Operations Mail Services Fleet Mgmt - Motor Pool Risk Management (all funds)	34,146 564,524 147,558 42,696 12,109	0 0 0 0	34,146 564,524 147,558 42,696 12,109
IAG IAJ IAM IAV IAY IBA	PUR (various) (various) PUR PUR VHS RMG	Printing Services IS - Computer Operations IS - Network Services Surplus Property & Storage Operations Mail Services Fleet Mgmt - Motor Pool	34,146 564,524 147,558 42,696 12,109 1,355 47,617	0 0 0 0 0 0	34,146 564,524 147,558 42,696 12,109 1,355 47,617
IAG IAJ IAM IAV IAY IBA IBP	PUR (various) (various) PUR PUR VHS RMG	Printing Services IS - Computer Operations IS - Network Services Surplus Property & Storage Operations Mail Services Fleet Mgmt - Motor Pool Risk Management (all funds) Fleet Mgmt - Garage/Warehouse	34,146 564,524 147,558 42,696 12,109 1,355 47,617 132,957	0 0 0 0 0 0	34,146 564,524 147,558 42,696 12,109 1,355 47,617 132,957
IAG IAJ IAM IAV IAY IBA IBP ICB	PUR (various) (various) PUR PUR VHS RMG VHS	Printing Services IS - Computer Operations IS - Network Services Surplus Property & Storage Operations Mail Services Fleet Mgmt - Motor Pool Risk Management (all funds) Fleet Mgmt - Garage/Warehouse SUBTOTALS	34,146 564,524 147,558 42,696 12,109 1,355 47,617 132,957 982,962	0 0 0 0 0 0 0	34,146 564,524 147,558 42,696 12,109 1,355 47,617 132,957 982,962

Fund	Dept		Utilities Paid by Facilities Management For Other	Less Refunds/Amount Transferred To User	Total Allowed Costs
Genera	l Fund Ope	erating Units			
AAA	ADS	Behavioral Health - Alcohol & Drug Services	2,769	0	2,769
AAA	APT	Airports Administration	331,637	0	331,637
AAA	ASR	Assessor	164,016	0	164,016
AAA	AWM	Agriculture/Weights & Measures	26,160	0	26,160
AAA	BDF	Board of Supervisors (all districts)	94,643	0	94,643
AAA	CBD	Clerk of the Board	15,827	0	15,827
AAA	CCM	County Museum	289,712	0	289,712
AAA	CCP	Regional Parks	2,534,230	0	2,534,230
AAA	ccs	California Children's Services	0	0	0
AAA	CTN	Court Facilities/Judicial Benefits	0	0	0
AAA	DAT	District Attorney	357,903	0	357,903
AAA	DCS	Child Support Services	0	0	0
AAA	DPA	Human Services - Admin	12,062	0	12,062
AAA	EDF	Economic Development Function	0	0	0
AAA	EMC	Emergency Medical Care Costs	0	0	0
AAA	FLP	Family Law Program	0	0	0
AAA	GJY	Grand Jury	5,640	0	5,640
AAA	HCC	Health Care Costs	0	0	0
AAA	IDC	Indigent Defense	0	0	0
AAA	LIT	Litigation Proceeds and Uses	0	0	0
AAA	LNJ	Law and Justice Group	0	0	0
AAA	LUS	Land Use Services Department	112,527	0	112,527
AAA	MLH	Behavioral Health	156,012	0	156,012
AAA	OCH	HRD - Employee Health and Wellness	0	0	0
AAA	PBD	Public Defender	205,248	0	205,248
AAA	PGD	Public Guardian	66,163	0	66,163
AAA	PHL	Public Health	345,708	0	345,708
AAA	PRB	Probation	1,238,715	0	1,238,715
AAA	ROV	Registrar of Voters	88,904	0	88,904
AAA	SCL	County Schools	369,919	317,894	52,024
AAA	SHR	Sheriff	6,020,064	0	6,020,064
AAA	SVR	Surveyor	19,286	0	19,286
AAA	TRC	Trial Court Funding	0	0	0

Fund	Dept		Utilities Paid by Facilities Management For Other	Less Refunds/Amount Transferred To User	Total Allowed Costs
AAA	TTC	Treasurer -Tax Collector	92,112	0	92,112
AAA	VAF	Veterans Affairs	14,859	0	14,859
		SUBTOTALS	12,564,114	317,894	12,246,220
Other Op	perating Un	its			
(various)	(various)	Brd-Gov'd Fire Districts (summary)	0	0	0
(various)	(various)	Brd-Gov'd Special Districts (summary)	25,879	0	25,879
(various)	(various)	Redevelopment Agency - RDA	0	0	0
(various)	RGP/RPR	El Mirage Project	0	0	0
AAF	OOA	Aging and Adult Services	0	0	0
CJV	CIP	Capital Improvement Funds - All Funds	0	0	0
RFZ	097	Flood Control District (all zones)	61,679	0	61,679
RHH	498	IHSS Public Authority	0	0	0
RRC	903	Children & Families First Comm.	0	0	0
RSC	HPS	Headstart/Preschool Services	36,369	0	36,369
SAA	TRA	Transportation (all funds)	133,198	0	133,198
SAC	JOB	Workforce Development (all funds)	0	0	0
SAP	CLB	County Library	2,812	0	2,812
SFH	CAO	Disaster Recovery Fund	0	0	0
SKX	106	SBC Fire Protection District	28,802	0	28,802
SMI	ICM	Inland Cnties Emrgncy Mdcl Agnt (ICEMA)	0	0	0
STD	905	Authority for the Handicapped	0	0	0
		SUBTOTALS	288,738	0	288,738
All Other	,				
(various)	(various)	All Other	1,848,330	1,169,677	678,653
(various)	(various)	Self-Gov'd Special Districts (summary)	0	0	0
MPA	500	Mojave Desert AQMD (all funds)	0	0	0
NFY	870	S A N B A G (all funds)	0	0	0
NGJ	875	Inland Library System (all funds)	0	0	0
NHY	890	LAFCO	0	0	0
NIA	900	Law Library	0	0	0

Fund	Dept		Utilities Paid by Facilities Management For Other	Less Refunds/Amount Transferred To User	Total Allowed Costs
PAB	RET	Board of Retirement - Admin	0	0	0
		SUBTOTALS	1,848,330	1,169,677	678,653
		TOTALS	16,461,183	1,487,571	14,973,612

AUDITOR/CONTROLLER

AAA ACR

STATEMENT OF FUNCTION

The Auditor/Controller is responsible for the accounting, disbursing, auditing, and appropriations control for all segments of County government and its political subdivisions.

Effective fiscal year 2010-11, the Auditor-Controller/Recorder and Treasurer-Tax Collector have been consolidated into a new budget unit, Auditor-Controller/Recorder/Treasurer/Tax Collector, AAA-ATX.

However, for plan year 2011-2012 COWCAP continues to report the Auditor/Controller, AAA-ACR, as a Service Unit, and Treasurer–Tax Collector, AAA-TTC, as a General Fund Operating Unit using their respective FY 2009-10 actual costs.

DESCRIPTION OF COSTS

The costs allocated include:

- (1) Current Expenditures:
 - Salaries and employee benefits, services and supplies (net of abatements and encumbered amounts), interest on leased/purchased equipment, interfund charges, and payments on prior-year encumbrances;
 - (2) Computer Software Depreciation Expense:
 - Straight-line method over 36 months of the acquisition cost of computer software;
 - Equipment Use Allowance:
 - 6.67% of the acquisition cost of capitalized equipment;
 - (3) Space Use Allowance: 2% of building acquisition costs; and
 - (4) Unbilled Utilities Costs.

Miscellaneous revenue is then deducted from these costs to determine the 1st Allocation Net Allocable amount.

Current expenditures are distributed to each section/division based on actual costs and are the basis for distributing the 1st Allocation Net Allocable amount.

The unallowable costs of the Auditor/Controller have been isolated and excluded from all allocations. The allowable costs are distributed among various sections/divisions on an equitable basis and are allocated to all benefiting entities using the following bases:

- (1) General Accounting/FAS System Administration number of accounting transactions;
- (2) Accounts Payable number of claims and deposits;
- (3) Payroll Section number of payroll warrants;
- (4) CAP/CAFR/Fraud Hotline/Single Audit number of employees;
- (5) Audit Division actual hours.

The support costs for HS Auditing, Recorder, Property Tax and School Claims are charged to those units. Single audit costs are allocated to all departments based on number of employees. Although individual programs in specific departments are selected for audit each year, the County as a whole benefits from the single audit program. Additionally, the choice of programs to be audited is not controlled by the department or the County. In any given year, any program in any department may be selected for audit. Therefore, it is appropriate to allocate the annual single audit costs to all departments.

Revenues and program reimbursements for services provided by the Auditor/Controller are credited against the applicable entity's share of 1st Allocation costs.

Auditor/Controller - Recorder

1st Allocation

Details	Source Section	Amount
COSTS		
Current Expenditures	4	20,220,626
Computer Software Depreciation & Equipment Use	5	174,069
Space Use	7	220,996
Utilities	8	216,858
TOTAL ALLOCABLE		20,832,549
REVENUE		
Miscellaneous Revenue		30,291
		30,291
NET ALLOCABLE		20,802,259

Allocation to Function

		Dist. of 1st Alloc.	Less:	Less:
	Actual	to Function	Unallocated	Program
Function	Expenditures	1.0293	Costs	Reimbursemen
Administration	248,747	256,035	256,035	0
CAP/CAFR/Fraud Hotline/Single Audit	1,143,615	1,177,122	0	0
SB 90 & PC 4750	369,247	369,247	0	369,247
General Accounting/FAS System Administration	3,239,391	3,334,303	0	314,122
Property Tax	1,129,451	1,162,543	1,162,543	0
Accounts Payable	1,875,725	1,930,683	0	0
Payroll	2,849,364	2,932,849	0	4,853
Recorder	6,821,970	7,021,849	7,021,849	0
School Claims	19,153	19,714	0	0
HS Auditing	7,288	7,501	0	0
Audit Division	2,516,675	2,590,412	0	74,948
TOTALS	20,220,626	20,802,259	8,440,428	763,170

Auditor/Controller - Recorder

2nd Allocation

Fund	Dept	Description	Amount
AAA	ACR	Auditor/Controller - Recorder	2,027,632
AAA	ANE	Architecture & Engineering	0
AAA	CAO	County Administrative Office	55,673
AAA	CCL	County Counsel	77,969
AAA	FMC	Facilities Management - Custodial	19,722
AAA	FMG	Facilities Management - Grounds	9,012
AAA	FMM	Facilities Management - Maintenance	45,593
AAA	HRD/UNI	Human Resources	(78,228)
AAA	PUR	Purchasing	29,109
AAA	RPR/RNT	Real Estate Services/Rent	149
AAA	SDD	IS - Systems Development	1,300,088
TOTAL ALLOCABLE		3,486,719	

Allocation to Function

	Dist. of 2nd Alloc.		
Allowed 1st	to Function	Allowed 2nd	
Allocation	0.1724	Allocation	Base Used In Allocating to Benefiting Budget Units
0	42,892	0	Not Allocated
1,177,122	197,198	197,198	No.of Employees
0	63,671	0	Not Allocated
3,020,181	558,580	558,580	No.of Acctg. Transactions
0	194,756	0	Not Allocated
1,930,683	323,438	323,438	No. of Claims and Deposits
2,927,996	491,327	491,327	No.of Payroll Warrants
0	1,176,338	0	Not Allocated
19,714	3,303	3,303	Direct Charge
7,501	1,257	1,257	Direct Charge
2,515,464	433,960	433,960	Audit Division Actual Hours
11,598,661	3,486,719	2,009,062	

			Accounts	Payable	CAP/CAFR/Fr	aud/Single Audi
			Base:	Allocation:	Base:	Allocation:
Fund	Dept		No. of Claims and Deposits	Base x 0.8591	No.of Employees	Base x 59.1145
Central S	Support Servic	e Units				
AAA	ACR	Auditor/Controller - Recorder	494,124	424,516	196	11,564
AAA	ANE	Architecture & Engineering	500	430	22	1,301
AAA	CAO	County Administrative Office	2,118	1,820	28	1,678
AAA	CCL	County Counsel	4,198	3,607	78	4,584
AAA	FMC	Facilities Management - Custodial	8,461	7,269	41	2,423
AAA	FMG	Facilities Management - Grounds	3,874	3,328	19	1,146
AAA	FMM	Facilities Management - Maintenance	18,057	15,513	57	3,366
AAA	HRD/UNI	Human Resources	16,008	13,753	118	7,001
AAA	PUR	Purchasing	662	569	16	966
AAA	RPR/RNT	Real Estate Services/Rent	13,208	11,347	17	1,014
AAA	SDD	IS - Systems Development	890	765	98	5,766
Operating	_					
	Service Funds					
IAG	PUR	Printing Services	4,572	3,928	20	1,164
AJ	(various)	IS - Computer Operations	5,061	4,348	124	7,392
AM	(various)	IS - Network Services	15,245	13,097	91	5,329
IAV	PUR	Surplus Property & Storage Operations	346	297	3	148
IAY	PUR	Mail Services	2,584	2,220	27	1,582
BA	VHS	Fleet Mgmt - Motor Pool	444	381	4	236
IBP	RMG	Risk Management (all funds)	184,346	158,377	63	3,708
СВ	VHS	Fleet Mgmt - Garage/Warehouse	14,794	12,710	79	4,681
Enterpris	se Funds					
EAA	SWM	Solid Waste Management (all funds)	25,069	21,537	93	5,477
EAD	MCR	Arrowhead Regional Medical Center (all funds)	79,610	68,395	2,854	168,736
General I	Fund Operatin	g Units				
AAA	ADS	Behavioral Health - Alcohol & Drug Services	6,758	5,806	45	2,665
AAA	APT	Airports Administration	5,681	4,881	28	1,626
AAA	ASR	Assessor	2,824	2,426	176	10,381
AAA	AWM	Agriculture/Weights & Measures	2,780	2,388	62	3,649
AAA	BDF	Board of Supervisors (all districts)	2,228	1,914	64	3,811

General A	ccounting	Audit D	ivision	Pay	roll			
Base:	Allocation:	Base:	Allocation:	Base:	Allocation:			
No.of Acctg. Fransactions	Base x 0.6473	Audit Division Actual Hours	Base x 118.4528	No.of Payroll Warrants	Base x 5.5346	Direct Charges	Credits	Total
707,722	458,143	9,330	1,105,194	5,098	28,216			2,027,632
6,281	4,066	860	101,869	566	3,133			110,798
5,387	3,487	730	86,530	743	4,112			97,627
12,788	8,278	52	6,100	1,998	11,058			33,627
10,825	7,008	3	337	1,054	5,833			22,870
5,530	3,580	1	152	516	2,856			11,061
22,683	14,684	4	430	1,480	8,191			42,184
45,095	29,192	77	9,091	3,105	17,185			76,222
62,345	40,359	84	9,980	424	2,347			54,220
20,844	13,493	4	533	447	2,474			28,862
6,225	4,030	4	533	2,539	14,052			25,146
20,964 25,570 35,038 1,739 5,503 12,327	13,571 16,553 22,682 1,126 3,562 7,980	159 295 441 103 151 199	18,880 35,002 52,249 12,205 17,831 23,599	502 3,228 2,320 67 697 104	2,778 17,866 12,840 371 3,858 576		20,126 28,093 36,464 8,170 14,518 19,554	20,196 53,067 69,734 5,977 14,536 13,218
201,300	130,311	551	65,214	1,633	9,038		21,475	345,174
40,583	26,271	278	32,897	2,070	11,457		36,357	51,660
45,904	29,716	1,586	187,888	2,412	13,350		123,831	134,137
240,690	155,810	106	12,586	71,858	397,707		40,031	763,203
16,738	10,835			1,176	6,509			25,815
14,421	9,335	4	474	717	3,968			20,284
20,600	13,335			4,566	25,271			51,414
		0.4	0.040	1 501	8,767			21,516
5,977	3,869	24	2,843	1,584	0,707			21,310

			Accounts	Payable	CAP/CAFR/Fr	aud/Single Aud
			Base:	Allocation:	Base:	Allocation:
Fund	Dept		No. of Claims and Deposits	Base x 0.8591	No.of Employees	Base x 59.1145
AAA	CBD	Clerk of the Board	2,450	2,105	15	859
AAA	CCM	County Museum	4,432	3,808	54	3,183
AAA	CCP	Regional Parks	35,679	30,653	171	10,134
AAA	ccs	California Children's Services	1,134	974	148	8,740
AAA	CTN	Court Facilities/Judicial Benefits	16	14		
AAA	DAT	District Attorney	10,058	8,641	515	30,421
AA	DCS	Child Support Services	6,008	5,162	421	24,887
AA	DPA	Human Services - Admin	62,409	53,617	3,942	233,045
AA	EDF	Economic Development Function	11,501	9,881	52	3,083
AAA	EMC	Emergency Medical Care Costs	266	229		
AAA	FLP	Family Law Program	1,198	1,029		
AA	GJY	Grand Jury	2,534	2,177		
AA	HCC	Health Care Costs	392	337	1	34
AA	IDC	Indigent Defense	2,946	2,531		
AA	LIT	Litigation Proceeds and Uses	406	349		
AAA	LNJ	Law and Justice Group	668	574	1	59
AAA	LUS	Land Use Services Department	14,242	12,236	130	7,646
AAA	MLH	Behavioral Health	57,612	49,496	765	45,245
AAA	OCH	HRD - Employee Health and Wellness	624	536	12	709
AAA	PBD	Public Defender	11,764	10,107	257	15,174
AAA	PGD	Public Guardian	942	809	22	1,305
AA	PHL	Public Health	29,445	25,297	723	42,715
AAA	PRB	Probation	29,358	25,222	1,150	67,950
AAA	ROV	Registrar of Voters	12,416	10,667	32	1,880
AA	SCL	County Schools	20	17		
AAA	SHR	Sheriff	423,503	363,843	3,593	212,392
AAA	SVR	Surveyor	2,232	1,918	35	2,067
AAA	TRC	Trial Court Funding	484	416		
AAA	TTC	Treasurer -Tax Collector	68,170	58,567	164	9,677
AA	VAF	Veterans Affairs	602	517	15	916
ther Ope	rating Units					
various)	(various)	Brd-Gov'd Fire Districts (summary)	3,792	3,258	12	728
various)	(various)	Brd-Gov'd Special Districts (summary)	75,304	64,696	200	11,777
various)	(various)	Redevelopment Agency - RDA	1,140	979	7	418

General A	Accounting	Audit D	ivision	Pay	roll			
Base:	Allocation:	Base:	Allocation:	Base:	Allocation:			
No.of Acctg. Transactions		Audit Division Actual Hours	Base x 118.4528	No.of Payroll Warrants	Base x 5.5346	Direct Charges	Credits	Total
7,371	4,772			374	2,070			9,806
13,787	8,925			1,264	6,996			22,912
70,550	45,670	96	11,401	4,253	23,539			121,397
3,437	2,225			3,765	20,838			32,777
74	48							62
77,582	50,223	3	385	13,371	74,004			163,673
80,989	52,428	14	1,599	10,835	59,968			144,044
279,591	180,993	9	1,066	101,349	560,929	7,501		1,037,152
28,685	18,569	607	71,930	1,344	7,439		27,850	83,052
277	179							408
1,518	983			10	55			2,067
2,806	1,816			2	11			4,005
2,400	1,554			23	127			2,052
3,186	2,062							4,593
446	289							638
1,892	1,225			26	144			2,002
35,978	23,290	30	3,524	3,338	18,475			65,171
164,946	106,778			19,769	109,414			310,933
9,043	5,854			312	1,727			8,826
35,951	23,273			6,679	36,966			85,520
3,961	2,564			580	3,210			7,889
92,457	59,852	94	11,075	18,547	102,651			241,590
128,226	83,007	21	2,458	29,717	164,473		1,370	341,739
21,095	13,656	58	6,811	822	4,549			37,564
376	243	442	52,386			19,714	85,712	(13,351)
608,198	393,716	929	110,043	85,080	470,886			1,550,880
10,079	6,525			927	5,131			15,640
1,574	1,019							1,435
118,121	76,465	632	74,847	4,226	23,389			242,945
3,418	2,213			409	2,264			5,910
7,390	4,784			330	1,826		2,992	7,604
132,365	85,686	819	97,013	4,471	24,745		183,053	100,865
4,216	2,729			185	1,024		82	5,069
				0.07				

			Accounts	Payable	CAP/CAFR/Fra	aud/Single Aud
			Base:	Allocation:	Base:	Allocation:
Fund	Dept		No. of Claims and Deposits	Base x 0.8591	No.of Employees	Base x 59.1145
(various)	RGP/RPR	El Mirage Project	8	7		
AAF	OOA	Aging and Adult Services	6,614	5,682	93	5,486
CJV	CIP	Capital Improvement Funds - All Funds	6,219	5,343		
RFZ	097	Flood Control District (all zones)	14,754	12,676	166	9,793
RHH	498	IHSS Public Authority	990	851	23	1,332
RRC	903	Children & Families First Comm.	5,032	4,323		
RSC	HPS	Headstart/Preschool Services	37,212	31,970	660	39,009
SAA	TRA	Transportation (all funds)	32,334	27,779	368	21,770
SAC	JOB	Workforce Development (all funds)	35,701	30,672	108	6,373
SAP	CLB	County Library	42,152	36,214	372	21,993
SFH	CAO	Disaster Recovery Fund	142	122		
SKX	106	SBC Fire Protection District	85,650	73,584	1,116	66,010
SMI	ICM	Inland Cnties Emrgncy Mdcl Agnt (ICEMA)	1,604	1,378	19	1,098
STD	905	Authority for the Handicapped	284	244		
All Other						
various)	(various)	All Other	155,870	133,912	33	1,994
various)	(various)	Self-Gov'd Special Districts (summary)	15,326	13,167		
MPA	500	Mojave Desert AQMD (all funds)	10,540	9,055		
NFY	870	S A N B A G (all funds)	400	344	44	2,610
NGJ	875	Inland Library System (all funds)	20	17	4	221
NHY	890	LAFCO	2,170	1,864	5	300
NIA	900	Law Library	5,844	5,021		
PAB	RET	Board of Retirement - Admin	204	175	46	2,694
		Totals	2,247,259	1,930,683	19,917	1,177,122

General A	Accounting	Audit D	ivision	Pay	roll			
Base:	Allocation:	Base:	Allocation:	Base:	Allocation:			
No.of Acctg. Transactions	Base x 0.6473	Audit Division Actual Hours	Base x 118.4528	No.of Payroll Warrants	Base x 5.5346	Direct Charges	Credits	Total
46	30							37
14,354	9,292			2,317	12,824			33,284
16,283	10,541							15,884
49,729	32,192			4,310	23,854		53,120	25,394
4,604	2,980			582	3,221			8,384
12,564	8,133	206	24,372	628	3,476		16,533	23,771
134,592	87,128	44	5,153	16,892	93,491		4,002	252,748
86,996	56,317			9,613	53,204			159,070
74,987	48,543	95	11,283	2,809	15,547			112,417
69,185	44,787	282	33,433	9,508	52,623			189,050
421	273							395
181,346	117,394	16	1,954	21,714	120,179		86,233	292,889
5,453	3,530	19	2,280	466	2,579			10,866
374	242	500	59,256					59,742
386,234	250,028	1,273	150,776	27,914	154,494		263,639	427,564
29,347	18,998	.,2.0		5,142	28,459		66,611	(5,987
10,674	6,910			5,.12	, .00		16,851	(886)
2,177	1,409			1,149	6,359		20,087	(9,365)
667	432			71	393		-,	1,062
4,293	2,779			133	736		3,220	2,460
6,206	4,017			.00			9,085	(47)
9,585	6,205			1,182	6,542		-,	15,616
4,665,465	3,020,181	21,235	2,515,464	529,032	2,927,996	27,216	1,189,059	10,409,602

			Accounts	Payable	CAP/CAFR/F	raud/Single Audi
			Base:	Allocation:	Base:	Allocation:
Fund	Dept		No. of Claims and Deposits	Base x 0.1919	No.of Employees	Base x 10.2588
Central S	upport Servic	e Units				
AAA	ACR	Auditor/Controller - Recorder				
AAA	ANE	Architecture & Engineering				
AAA	CAO	County Administrative Office				
AAA	CCL	County Counsel				
AAA	FMC	Facilities Management - Custodial				
AAA	FMG	Facilities Management - Grounds				
AAA	FMM	Facilities Management - Maintenance				
AAA	HRD/UNI	Human Resources				
AAA	PUR	Purchasing				
AAA	RPR/RNT	Real Estate Services/Rent				
AAA	SDD	IS - Systems Development				
Operating	g Units					
Internal S	Service Funds					
IAG	PUR	Printing Services	4,572	878	20	202
IAJ	(various)	IS - Computer Operations	5,061	971	124	1,283
IAM	(various)	IS - Network Services	15,245	2,926	91	925
IAV	PUR	Surplus Property & Storage Operations	346	66	3	26
IAY	PUR	Mail Services	2,584	496	27	275
IBA	VHS	Fleet Mgmt - Motor Pool	444	85	4	41
IBP	RMG	Risk Management (all funds)	184,346	35,382	63	644
ICB	VHS	Fleet Mgmt - Garage/Warehouse	14,794	2,839	79	812
Enterpris	e Funds					
EAA	SWM	Solid Waste Management (all funds)	25,069	4,812	93	951
EAD	MCR	Arrowhead Regional Medical Center (all funds)	79,610	15,280	2,854	29,283
General I	Fund Operatin	g Units				
AAA	ADS	Behavioral Health - Alcohol & Drug Services	6,758	1,297	45	462
AAA	APT	Airports Administration	5,681	1,090	28	282
AAA	ASR	Assessor	2,824	542	176	1,802
AAA	AWM	Agriculture/Weights & Measures	2,780	534	62	633
AAA	BDF	Board of Supervisors (all districts)	2,228	428	64	661

General A	Accounting	Audit I	Division	Pay	roll			
Base:	Allocation:	Base:	Allocation:	Base:	Allocation:			
lo.of Acctg. ransactions	Base x 0.1486	Audit Division Actual Hours	Base x 43.0259	No.of Payroll Warrants	Base x 0.9614	Direct Charges	Total	Total Allocation
							0	2,027,632
							0	110,798
							0	97,627
							0	33,627
							0	22,870
							0	11,061
							0	42,184
							0	76,222
							0	54,220
							0	28,862
							0	25,146
20,964	3,115	159	6,858	502	483		11,535	31,731
25,570	3,799	295	12,714	3,228	3,103		21,870	74,938
35,038	5,206	441	18,979	2,320	2,230		30,265	99,999
1,739	258	103	4,433	67	64		4,848	10,825
5,503	818	151	6,477	697	670		8,735	23,271
12,327	1,831	199	8,572	104	100		10,630	23,848
201,300	29,907	551	23,688	1,633	1,570		91,191	436,364
40,583	6,029	278	11,949	2,070	1,990		23,621	75,281
45,904	6,820	1,586	68,247	2,412	2,319		83,148	217,286
240,690	35,759	106	4,572	71,858	69,083		153,976	917,179
16,738	2,487			1,176	1,131		5,377	31,192
14,421	2,143	4	172	717	689		4,376	24,660
20,600	3,061			4,566	4,390		9,794	61,208
5,977	888	24	1,033	1,584	1,523		4,610	26,127
20,284	3,014			1,690	1,625		5,727	33,936

			Accounts	Payable	CAP/CAFR/F	raud/Single Audi
			Base:	Allocation:	Base:	Allocation:
Fund	Dept		No. of Claims and Deposits	Base x 0.1919	No.of Employees	Base x 10.2588
AAA	CBD	Clerk of the Board	2,450	470	15	149
AAA	CCM	County Museum	4,432	851	54	552
AAA	CCP	Regional Parks	35,679	6,848	171	1,759
AAA	CCS	California Children's Services	1,134	218	148	1,517
AAA	CTN	Court Facilities/Judicial Benefits	16	3		
AAA	DAT	District Attorney	10,058	1,930	515	5,279
AAA	DCS	Child Support Services	6,008	1,153	421	4,319
AAA	DPA	Human Services - Admin	62,409	11,978	3,942	40,443
AAA	EDF	Economic Development Function	11,501	2,207	52	535
AAA	EMC	Emergency Medical Care Costs	266	51		
AAA	FLP	Family Law Program	1,198	230		
AAA	GJY	Grand Jury	2,534	486		
AAA	HCC	Health Care Costs	392	75	1	6
AAA	IDC	Indigent Defense	2,946	565		
AAA	LIT	Litigation Proceeds and Uses	406	78		
AAA	LNJ	Law and Justice Group	668	128	1	10
AAA	LUS	Land Use Services Department	14,242	2,734	130	1,327
AAA	MLH	Behavioral Health	57,612	11,058	765	7,852
AAA	OCH	HRD - Employee Health and Wellness	624	120	12	123
AAA	PBD	Public Defender	11,764	2,258	257	2,633
AAA	PGD	Public Guardian	942	181	22	226
AAA	PHL	Public Health	29,445	5,651	723	7,413
AAA	PRB	Probation	29,358	5,635	1,150	11,792
AAA	ROV	Registrar of Voters	12,416	2,383	32	326
AAA	SCL	County Schools	20	4		
AAA	SHR	Sheriff	423,503	81,284	3,593	36,859
AAA	SVR	Surveyor	2,232	428	35	359
AAA	TRC	Trial Court Funding	484	93		
AAA	TTC	Treasurer -Tax Collector	68,170	13,084	164	1,679
AAA	VAF	Veterans Affairs	602	116	15	159
Other Ope	erating Units					
(various)	(various)	Brd-Gov'd Fire Districts (summary)	3,792	728	12	126
(various)	(various)	Brd-Gov'd Special Districts (summary)	75,304	14,453	200	2,044
(various)	(various)	Redevelopment Agency - RDA	1,140	219	7	73

			oll	Payr	Division	Audit I	ccounting	General A
			Allocation:	Base:	Allocation:	Base:	Allocation:	Base:
Total Allocation	Total	Direct Charges	Base x 0.9614	No.of Payroll Warrants	Base x 43.0259	Audit Division Actual Hours	Base x 0.1486	No.of Acctg. Transactions
11,880	2,074		360	374			1,095	7,371
27,578	4,667		1,215	1,264			2,048	13,787
148,715	27,318		4,089	4,253	4,141	96	10,482	70,550
38,642	5,865		3,620	3,765			511	3,437
76	14						11	74
195,404	31,731		12,855	13,371	140	3	11,526	77,582
172,546	28,502		10,417	10,835	581	14	12,032	80,989
1,230,191	193,039	1,257	97,435	101,349	387	9	41,539	279,591
117,476	34,424		1,292	1,344	26,128	607	4,262	28,685
500	92						41	277
2,532	465		10	10			226	1,518
4,910	905		2	2			417	2,806
2,512	460		22	23			357	2,400
5,632	1,039						473	3,186
782	144						66	446
2,446	445		25	26			281	1,892
79,066	13,895		3,209	3,338	1,280	30	5,345	35,978
373,354	62,421		19,006	19,769			24,506	164,946
10,713	1,886		300	312			1,344	9,043
102,173	16,654		6,421	6,679			5,341	35,951
9,442	1,553		558	580			588	3,961
290,244	48,654		17,831	18,547	4,023	94	13,736	92,457
407,679	65,940		28,569	29,717	893	21	19,050	128,226
46,671	9,108		790	822	2,474	58	3,134	21,095
9,039	22,391	3,303			19,028	442	56	376
1,881,148	330,268		81,795	85,080	39,971	929	90,359	608,198
18,815	3,176		891	927			1,497	10,079
1,761	327						234	1,574
306,508	63,562		4,063	4,226	27,187	632	17,549	118,121
7,085	1,176		393	409			508	3,418
9,873	2,269		317	330			1,098	7,390
176,564	75,699		4,298	4,471	35,238	819	19,665	132,365
6,165	1,096		178	185			626	4,216

			Accounts	Payable	CAP/CAFR/F	raud/Single Aud
			Base:	Allocation:	Base:	Allocation:
Fund	Dept		No. of Claims and Deposits	Base x 0.1919	No.of Employees	Base x 10.2588
(various)	RGP/RPR	El Mirage Project	8	2		
AAF	OOA	Aging and Adult Services	6,614	1,269	93	952
CJV	CIP	Capital Improvement Funds - All Funds	6,219	1,194		
RFZ	097	Flood Control District (all zones)	14,754	2,832	166	1,699
RHH	498	IHSS Public Authority	990	190	23	231
RRC	903	Children & Families First Comm.	5,032	966		
RSC	HPS	Headstart/Preschool Services	37,212	7,142	660	6,770
SAA	TRA	Transportation (all funds)	32,334	6,206	368	3,778
SAC	JOB	Workforce Development (all funds)	35,701	6,852	108	1,106
SAP	CLB	County Library	42,152	8,090	372	3,817
SFH	CAO	Disaster Recovery Fund	142	27		
SKX	106	SBC Fire Protection District	85,650	16,439	1,116	11,456
SMI	ICM	Inland Cnties Emrgncy Mdcl Agnt (ICEMA)	1,604	308	19	191
STD	905	Authority for the Handicapped	284	55		
All Other						
various)	(various)	All Other	155,870	29,917	33	346
(various)	(various)	Self-Gov'd Special Districts (summary)	15,326	2,942		
MPA	500	Mojave Desert AQMD (all funds)	10,540	2,023		
NFY	870	S A N B A G (all funds)	400	77	44	453
NGJ	875	Inland Library System (all funds)	20	4	4	38
VHY	890	LAFCO	2,170	416	5	52
NIA	900	Law Library	5,844	1,122		
PAB	RET	Board of Retirement - Admin	204	39	46	468
		Totals	1,685,159	323,438	19,227	197,198

General A	ccounting	Audit [Division	Pay	roll			
Base:	Allocation:	Base:	Allocation:	Base:	Allocation:			
No.of Acctg. Transactions	Base x 0.1486	Audit Division Actual Hours	Base x 43.0259	No.of Payroll Warrants	Base x 0.9614	Direct Charges	Total	Total Allocation
46	7						8	45
14,354	2,133			2,317	2,228		6,582	39,866
16,283	2,419						3,613	19,496
49,729	7,388			4,310	4,144		16,063	41,457
4,604	684			582	560		1,665	10,049
12,564	1,867	206	8,853	628	604		12,289	36,060
134,592	19,996	44	1,872	16,892	16,240		52,019	304,768
86,996	12,925			9,613	9,242		32,151	191,221
74,987	11,141	95	4,098	2,809	2,701		25,898	138,315
69,185	10,279	282	12,144	9,508	9,141		43,471	232,521
421	63						90	484
181,346	26,942	16	710	21,714	20,875		76,422	369,312
5,453	810	19	828	466	448		2,585	13,450
374	56	500	21,524				21,634	81,376
386,234	57,382	1,273	54,767	27,914	26,836		169,248	596,812
29,347	4,360			5,142	4,943		12,245	6,258
10,674	1,586						3,609	2,723
2,177	323			1,149	1,105		1,958	(7,407)
667	99			71	68		209	1,272
4,293	638			133	128		1,234	3,694
6,206	922						2,044	1,997
9,585	1,424			1,182	1,136		3,067	18,683
3,759,740	558,580	10,086	433,960	511,062	491,327	4,559	2,009,062	12,418,664

ARCHITECTURE AND ENGINEERING

AAA ANE

STATEMENT OF FUNCTION

The Architecture and Engineering Department is responsible for the planning, design, and administration of the County's capital improvement projects.

DESCRIPTION OF COSTS

The costs allocated include:

- (1) Current Expenditures: Salaries and employee benefits, services and supplies (net of abatements and encumbered amounts), interest on leased/purchased equipment, interfund charges, and payments on prior-year encumbrances;
- (2) Computer Software Depreciation Expense:
 Straight-line method over 36 months of the acquisition cost of computer software;
 Equipment Use Allowance:
 6.67% of the acquisition cost of capitalized equipment;
- (3) Space Use Allowance: 2% of building acquisition costs; and
- (4) Unbilled Utilities Costs.

Miscellaneous revenue is then deducted from these costs to determine the 1st Allocation Net Allocable amount.

Net Allocable Costs are allocated to all benefiting entities based on actual hours recorded.

Revenues and program reimbursements for services provided by Architecture and Engineering are credited against the applicable entity's share of 1st Allocation costs.

Architecture & Engineering

1st Allocation

Details	Source Section	Amoun
COSTS		
Current Expenditures	4	2,645,763
Computer Software Depreciation & Equipment Use	5	4,951
Space Use	7	40,496
Utilities	8	28,725
TOTAL ALLOCABLE		2,719,935
NET ALLOCABLE		2,719,935

Allocation to Function

Function	Actual Expenditures	Dist. of 1st Alloc. to Function 1.0280	Less: Unallocated Costs	Less: Program Reimbursement
A&E Services - Actual Hours	2,645,763	2,719,935	0	0
TOTALS	2,645,763	2,719,935	0	0

Architecture & Engineering

2nd Allocation

Fund	Dept	Description	Amount
AAA	ACR	Auditor/Controller - Recorder	110,798
AAA	ANE	Architecture & Engineering	0
AAA	CAO	County Administrative Office	6,261
AAA	CCL	County Counsel	154,289
AAA	FMC	Facilities Management - Custodial	22,817
AAA	FMG	Facilities Management - Grounds	9,227
AAA	FMM	Facilities Management - Maintenance	31,858
AAA	HRD/UNI	Human Resources	6,408
AAA	PUR	Purchasing	0
AAA	RPR/RNT	Real Estate Services/Rent	0
AAA	SDD	IS - Systems Development	48,443
TOTAL ALLOCABLE			390,100

Allocation to Function

	Dist. of 2nd Alloc.		
Allowed 1st	to Function	Allowed 2nd	
Allocation	0.1474	Allocation	Base Used In Allocating to Benefiting Budget Units
2,719,935	390,100	390,100	Actual Hours
2,719,935	390,100	390,100	

Architecture & Engineering AAA-ANE (1st Allocation)

			Actua	l Hours		
			Base:	Allocation:		
Fund	Dept		Actual Hours	Base x 105.8876	Credits	Total
Central S	Support Servic	e Units				
AAA	ACR	Auditor/Controller - Recorder				
AAA	ANE	Architecture & Engineering				
AAA	CAO	County Administrative Office				
AAA	CCL	County Counsel				
AAA	FMC	Facilities Management - Custodial				
AAA	FMG	Facilities Management - Grounds				
AAA	FMM	Facilities Management - Maintenance				
AAA	HRD/UNI	Human Resources				
AAA	PUR	Purchasing				
AAA	RPR/RNT	Real Estate Services/Rent				
AAA	SDD	IS - Systems Development				
Operatin	g Units					
Internal S	Service Funds					
IAG	PUR	Printing Services				
IAJ	(various)	IS - Computer Operations				
IAM	(various)	IS - Network Services				
IAV	PUR	Surplus Property & Storage Operations				
IAY	PUR	Mail Services				
IBA	VHS	Fleet Mgmt - Motor Pool				
IBP	RMG	Risk Management (all funds)				
ICB	VHS	Fleet Mgmt - Garage/Warehouse				
Enterpris	se Funds					
EAA	SWM	Solid Waste Management (all funds)				
EAD	MCR	Arrowhead Regional Medical Center (all funds)	3,284	347,735	346,111	1,62
General I	Fund Operatin	g Units				
AAA	ADS	Behavioral Health - Alcohol & Drug Services				
AAA	APT	Airports Administration	782	82,804	100,652	(17,84
AAA	ASR	Assessor				
AAA	AWM	Agriculture/Weights & Measures				
AAA	BDF	Board of Supervisors (all districts)				

Architecture & Engineering AAA-ANE (1st Allocation)

			Actual Hours				
			Base:	Allocation:			
			Actual	Base x			
Fund	Dept		Hours	105.8876	Credits	Total	
AAA	CBD	Clerk of the Board				0	
AAA	CCM	County Museum				0	
AAA	CCP	Regional Parks				0	
AAA	ccs	California Children's Services				0	
AAA	CTN	Court Facilities/Judicial Benefits				0	
AAA	DAT	District Attorney				0	
AAA	DCS	Child Support Services				0	
AAA	DPA	Human Services - Admin				0	
AAA	EDF	Economic Development Function				0	
AAA	EMC	Emergency Medical Care Costs				0	
AAA	FLP	Family Law Program				0	
AAA	GJY	Grand Jury				0	
AAA	HCC	Health Care Costs				0	
AAA	IDC	Indigent Defense				0	
AAA	LIT	Litigation Proceeds and Uses				0	
AAA	LNJ	Law and Justice Group				0	
AAA	LUS	Land Use Services Department				0	
AAA	MLH	Behavioral Health				0	
AAA	OCH	HRD - Employee Health and Wellness				0	
AAA	PBD	Public Defender				0	
AAA	PGD	Public Guardian				0	
AAA	PHL	Public Health				0	
AAA	PRB	Probation				0	
AAA	ROV	Registrar of Voters				0	
AAA	SCL	County Schools				0	
AAA	SHR	Sheriff				0	
AAA	SVR	Surveyor				0	
AAA	TRC	Trial Court Funding				0	
AAA	TTC	Treasurer -Tax Collector				0	
AAA	VAF	Veterans Affairs				0	
Other Ope	rating Units						
(various)	(various)	Brd-Gov'd Fire Districts (summary)				0	
(various)	(various)	Brd-Gov'd Special Districts (summary)	71	7,518	5,580	1,938	
(various)	(various)	Redevelopment Agency - RDA		-		0	
(various)	RGP/RPR	El Mirage Project				0	
		10-0)5				

Architecture & Engineering AAA-ANE (1st Allocation)

			Actua	al Hours		
			Base:	Allocation:		
Fund	Dept		Actual Hours	Base x 105.8876	Credits	Total
AAF	OOA	Aging and Adult Services				0
CJV	CIP	Capital Improvement Funds - All Funds	21,550	2,281,878	2,233,396	48,482
RFZ	097	Flood Control District (all zones)				0
RHH	498	IHSS Public Authority				0
RRC	903	Children & Families First Comm.				0
RSC	HPS	Headstart/Preschool Services				0
SAA	TRA	Transportation (all funds)				0
SAC	JOB	Workforce Development (all funds)				0
SAP	CLB	County Library				0
SFH	CAO	Disaster Recovery Fund				0
SKX	106	SBC Fire Protection District				0
SMI	ICM	Inland Cnties Emrgncy Mdcl Agnt (ICEMA)				0
STD	905	Authority for the Handicapped				0
All Other						
(various)	(various)	All Other				0
(various)	(various)	Self-Gov'd Special Districts (summary)				0
MPA	500	Mojave Desert AQMD (all funds)				0
NFY	870	S A N B A G (all funds)				0
NGJ	875	Inland Library System (all funds)				0
NHY	890	LAFCO				0
NIA	900	Law Library				0
PAB	RET	Board of Retirement - Admin				0
		Totals	25,687	2,719,935	2,685,739	34,196

Architecture & Engineering AAA-ANE (2nd Allocation)

			Actua	l Hours		
			Base:	Allocation:		
Fund	Dept		Actual Hours	Base x 15.1867	Total	Total Allocation
Central S	Support Servic	e Units				
AAA	ACR	Auditor/Controller - Recorder			0	0
AAA	ANE	Architecture & Engineering			0	0
AAA	CAO	County Administrative Office			0	0
AAA	CCL	County Counsel			0	0
AAA	FMC	Facilities Management - Custodial			0	0
AAA	FMG	Facilities Management - Grounds			0	0
AAA	FMM	Facilities Management - Maintenance			0	0
AAA	HRD/UNI	Human Resources			0	0
AAA	PUR	Purchasing			0	0
AAA	RPR/RNT	Real Estate Services/Rent			0	0
AAA	SDD	IS - Systems Development			0	0
Operatin	g Units					
Internal S	Service Funds					
IAG	PUR	Printing Services			0	0
IAJ	(various)	IS - Computer Operations			0	0
IAM	(various)	IS - Network Services			0	0
IAV	PUR	Surplus Property & Storage Operations			0	0
IAY	PUR	Mail Services			0	0
IBA	VHS	Fleet Mgmt - Motor Pool			0	0
IBP	RMG	Risk Management (all funds)			0	0
ICB	VHS	Fleet Mgmt - Garage/Warehouse			0	0
Enterpris	se Funds					
EAA	SWM	Solid Waste Management (all funds)			0	0
EAD	MCR	Arrowhead Regional Medical Center (all funds)	3,284	49,873	49,873	51,497
General	Fund Operatin	g Units				
AAA	ADS	Behavioral Health - Alcohol & Drug Services			0	0
AAA	APT	Airports Administration	782	11,876	11,876	(5,972)
AAA	ASR	Assessor			0	0
AAA	AWM	Agriculture/Weights & Measures			0	0
AAA	BDF	Board of Supervisors (all districts)			0	0

			Actual Hours				
			Base:	Allocation:			
Fund	Dept		Actual Hours	Base x 15.1867	Total	Total Allocation	
AAA	CBD	Clerk of the Board			0	0	
AAA	CCM	County Museum			0	0	
AAA	CCP	Regional Parks			0	0	
AAA	CCS	California Children's Services			0	0	
AAA	CTN	Court Facilities/Judicial Benefits			0	0	
AAA	DAT	District Attorney			0	0	
AAA	DCS	Child Support Services			0	0	
AAA	DPA	Human Services - Admin			0	0	
AAA	EDF	Economic Development Function			0	0	
AAA	EMC	Emergency Medical Care Costs			0	0	
AAA	FLP	Family Law Program			0	0	
AAA	GJY	Grand Jury			0	0	
AAA	HCC	Health Care Costs			0	0	
AAA	IDC	Indigent Defense			0	0	
AAA	LIT	Litigation Proceeds and Uses			0	0	
AAA	LNJ	Law and Justice Group			0	0	
AAA	LUS	Land Use Services Department			0	0	
AAA	MLH	Behavioral Health			0	0	
AAA	OCH	HRD - Employee Health and Wellness			0	0	
AAA	PBD	Public Defender			0	0	
AAA	PGD	Public Guardian			0	0	
AAA	PHL	Public Health			0	0	
AAA	PRB	Probation			0	0	
AAA	ROV	Registrar of Voters			0	0	
AAA	SCL	County Schools			0	0	
AAA	SHR	Sheriff			0	0	
AAA	SVR	Surveyor			0	0	
AAA	TRC	Trial Court Funding			0	0	
AAA	TTC	Treasurer -Tax Collector			0	0	
AAA	VAF	Veterans Affairs			0	0	
Other Ope	erating Units						
(various)	(various)	Brd-Gov'd Fire Districts (summary)			0	0	
(various)	(various)	Brd-Gov'd Special Districts (summary)	71	1,078	1,078	3,016	
(various)	(· · - · · · - · · - ·)	Redevelopment Agency - RDA			0	0	
	(various)	redevelopment rigerioy repre			U	0	

Architecture & Engineering AAA-ANE (2nd Allocation)

			Actual	Hours		
			Base:	Allocation:		
Fund	Dept		Actual Hours	Base x 15.1867	Total	Total Allocation
AAF	OOA	Aging and Adult Services			0	0
CJV	CIP	Capital Improvement Funds - All Funds	21,550	327,273	327,273	375,755
RFZ	097	Flood Control District (all zones)			0	0
RHH	498	IHSS Public Authority			0	0
RRC	903	Children & Families First Comm.			0	0
RSC	HPS	Headstart/Preschool Services			0	0
SAA	TRA	Transportation (all funds)			0	0
SAC	JOB	Workforce Development (all funds)			0	0
SAP	CLB	County Library			0	0
SFH	CAO	Disaster Recovery Fund			0	0
SKX	106	SBC Fire Protection District			0	0
SMI	ICM	Inland Cnties Emrgncy Mdcl Agnt (ICEMA)			0	0
STD	905	Authority for the Handicapped			0	0
All Other						
(various)	(various)	All Other			0	0
(various)	(various)	Self-Gov'd Special Districts (summary)			0	0
MPA	500	Mojave Desert AQMD (all funds)			0	0
NFY	870	S A N B A G (all funds)			0	0
NGJ	875	Inland Library System (all funds)			0	0
NHY	890	LAFCO			0	0
NIA	900	Law Library			0	0
PAB	RET	Board of Retirement - Admin			0	0
		Totals	25,687	390,100	390,100	424,296

COUNTY ADMINISTRATIVE OFFICE

AAA CAO

STATEMENT OF FUNCTION

The County Administrative Office is responsible for the administration of all County operations including budget coordination and long-range financial planning and forecasting.

DESCRIPTION OF COSTS

The costs allocated include:

- (1) Current Expenditures: Salaries and employee benefits, services and supplies (net of abatements and encumbered amounts), interest on leased/purchased equipment, interfund charges, and payments on prior-year encumbrances;
- (2) Computer Software Depreciation Expense:
 Straight-line method over 36 months of the acquisition cost of computer software;
 Equipment Use Allowance:
 6.67% of the acquisition cost of capitalized equipment;
- (3) Space Use Allowance: 2% of building acquisition costs; and
- (4) Unbilled Utilities Costs.

The allowable costs of the County Administrative Office are those incurred for budgeting services provided to all County funds and departments. With the exception of budgeting activities, the costs of the County Administrative Officer are considered to be costs of general government and therefore, are not allocable.

County Administrative Office

1st Allocation

Details	Source Section	Amount
COSTS		
Current Expenditures	4	5,626,193
Computer Software Depreciation & Equipment Use	5	5,463
Space Use	7	64,500
Utilities	8	45,752
TOTAL ALLOCABLE		5,741,908
REVENUE		
Miscellaneous Revenue		3,450
		3,450
NET ALLOCABLE		5,738,458

Function	Actual Expenditures	Dist. of 1st Alloc. to Function 1.0200	Less: Unallocated Costs	Less: Program Reimbursement
County Administration	482,257	491,880	491,880	0
Bdgt. & Admin. Supp. Svcs	5,143,936	5,246,579	0	0
TOTALS	5,626,193	5,738,458	491,880	0

County Administrative Office

2nd Allocation

Fund	Dept	Description	Amount
AAA	ACR	Auditor/Controller - Recorder	97,627
AAA	ANE	Architecture & Engineering	0
AAA	CAO	County Administrative Office	8,078
AAA	CCL	County Counsel	200,055
AAA	FMC	Facilities Management - Custodial	36,341
AAA	FMG	Facilities Management - Grounds	14,696
AAA	FMM	Facilities Management - Maintenance	53,993
AAA	HRD/UNI	Human Resources	7,853
AAA	PUR	Purchasing	3,217
AAA	RPR/RNT	Real Estate Services/Rent	47,133
AAA	SDD	IS - Systems Development	360,462
TOTAL	ALLOCABLE		829,456

	Dist. of 2nd Alloc.		
Allowed 1st	to Function	Allowed 2nd	
Allocation	0.1474	Allocation	Base Used In Allocating to Benefiting Budget Units
0	71,098	0	Not Allocated
5,246,579	758,358	758,358	No.of County Emps.
5,246,579	829,456	758,358	

County Administrative Office AAA-CAO (1st Allocation)

		Bdgt. & Admin. Supp. Svcs						
			Base:	Allocation:				
Fund	Dept		No.of County Emps.	Base x 284.6041	Credits	Total		
Central S	Support Servic	e Units						
AAA	ACR	Auditor/Controller - Recorder	196	55,673		55,673		
AAA	ANE	Architecture & Engineering	22	6,261		6,261		
AAA	CAO	County Administrative Office	28	8,078		8,078		
AAA	CCL	County Counsel	78	22,068		22,068		
AAA	FMC	Facilities Management - Custodial	41	11,665		11,665		
AAA	FMG	Facilities Management - Grounds	19	5,515		5,515		
AAA	FMM	Facilities Management - Maintenance	57	16,206		16,206		
AAA	HRD/UNI	Human Resources	118	33,704		33,704		
AAA	PUR	Purchasing	16	4,652		4,652		
AAA	RPR/RNT	Real Estate Services/Rent	17	4,882		4,882		
AAA	SDD	IS - Systems Development	98	27,760		27,760		
Operating	g Units							
Internal S	Service Funds							
IAG	PUR	Printing Services	20	5,605		5,605		
IAJ	(various)	IS - Computer Operations	124	35,586		35,586		
IAM	(various)	IS - Network Services	91	25,658		25,658		
IAV	PUR	Surplus Property & Storage Operations	3	712		712		
IAY	PUR	Mail Services	27	7,619		7,619		
IBA	VHS	Fleet Mgmt - Motor Pool	4	1,138		1,138		
IBP	RMG	Risk Management (all funds)	63	17,853		17,853		
СВ	VHS	Fleet Mgmt - Garage/Warehouse	79	22,538		22,538		
Enterpris	se Funds							
EAA	SWM	Solid Waste Management (all funds)	93	26,370		26,370		
EAD	MCR	Arrowhead Regional Medical Center (all funds)	2,854	812,370		812,370		
General I	Fund Operatin	g Units						
AAA	ADS	Behavioral Health - Alcohol & Drug Services	45	12,829		12,829		
AAA	APT	Airports Administration	28	7,827		7,827		
AAA	ASR	Assessor	176	49,981		49,981		
AAA	AWM	Agriculture/Weights & Measures	62	17,569		17,569		
AAA	BDF	Board of Supervisors (all districts)	64	18,346		18,346		

			Bdgt. & Ad	dmin. Supp. Svcs		
			Base:	Allocation:		
			No.of	Base x		
Fund	Dept		County Emps.	284.6041	Credits	Total
AAA	CBD	Clerk of the Board	15	4,138		4,138
AAA	CCM	County Museum	54	15,325		15,325
AAA	CCP	Regional Parks	171	48,788		48,788
AAA	ccs	California Children's Services	148	42,078		42,078
AAA	CTN	Court Facilities/Judicial Benefits				0
AAA	DAT	District Attorney	515	146,462		146,462
AAA	DCS	Child Support Services	421	119,818		119,818
AAA	DPA	Human Services - Admin	3,942	1,121,986		1,121,986
AAA	EDF	Economic Development Function	52	14,843		14,843
AAA	EMC	Emergency Medical Care Costs				0
AAA	FLP	Family Law Program				0
AAA	GJY	Grand Jury				0
AAA	HCC	Health Care Costs	1	164		164
AAA	IDC	Indigent Defense				0
AAA	LIT	Litigation Proceeds and Uses				0
AAA	LNJ	Law and Justice Group	1	285		285
AAA	LUS	Land Use Services Department	130	36,812		36,812
AAA	MLH	Behavioral Health	765	217,832		217,832
AAA	OCH	HRD - Employee Health and Wellness	12	3,415		3,415
AAA	PBD	Public Defender	257	73,056		73,056
AAA	PGD	Public Guardian	22	6,283		6,283
AAA	PHL	Public Health	723	205,648		205,648
AAA	PRB	Probation	1,150	327,141		327,141
AAA	ROV	Registrar of Voters	32	9,053		9,053
AAA	SCL	County Schools				0
AAA	SHR	Sheriff	3,593	1,022,550		1,022,550
AAA	SVR	Surveyor	35	9,950		9,950
AAA	TRC	Trial Court Funding				0
AAA	TTC	Treasurer -Tax Collector	164	46,588		46,588
AAA	VAF	Veterans Affairs	15	4,411		4,411
Other Ope	rating Units					
(various)	(various)	Brd-Gov'd Fire Districts (summary)				0
(various)	(various)	Brd-Gov'd Special Districts (summary)				0
(various)	(various)	Redevelopment Agency - RDA	7	2,014		2,014
(various)	RGP/RPR	El Mirage Project				0

County Administrative Office AAA-CAO (1st Allocation)

			Bdgt. & Ad	lmin. Supp. Svcs		
			Base:	Allocation:		
Fund	Dept		No.of County Emps.	Base x 284.6041	Credits	Total
AAF	OOA	Aging and Adult Services	93	26,413		26,413
CJV	CIP	Capital Improvement Funds - All Funds				(
RFZ	097	Flood Control District (all zones)	166	47,146		47,146
RHH	498	IHSS Public Authority				(
RRC	903	Children & Families First Comm.				(
RSC	HPS	Headstart/Preschool Services	660	187,806		187,806
SAA	TRA	Transportation (all funds)	368	104,811		104,811
SAC	JOB	Workforce Development (all funds)	108	30,683		30,683
SAP	CLB	County Library	372	105,884		105,884
SFH	CAO	Disaster Recovery Fund				(
SKX	106	SBC Fire Protection District				(
SMI	ICM	Inland Cnties Emrgncy Mdcl Agnt (ICEMA)	19	5,287		5,287
STD	905	Authority for the Handicapped				(
All Other						
various)	(various)	All Other				(
various)	(various)	Self-Gov'd Special Districts (summary)				(
MPA	500	Mojave Desert AQMD (all funds)				(
NFY	870	S A N B A G (all funds)				(
NGJ	875	Inland Library System (all funds)				(
NHY	890	LAFCO	5	1,445		1,445
AIV	900	Law Library				(
PAB	RET	Board of Retirement - Admin				C
		Totals	18,439	5,246,579		5,246,579


County Administrative Office AAA-CAO (2nd Allocation)

			S			
			Base:	Allocation:		
Fund	Dept		No.of County Emps.	Base x 42.7380	Total	Total Allocation
Central S	Support Servic	e Units				
AAA	ACR	Auditor/Controller - Recorder			0	55,673
AAA	ANE	Architecture & Engineering			0	6,261
AAA	CAO	County Administrative Office			0	8,078
AAA	CCL	County Counsel			0	22,068
AAA	FMC	Facilities Management - Custodial			0	11,665
AAA	FMG	Facilities Management - Grounds			0	5,515
AAA	FMM	Facilities Management - Maintenance			0	16,206
AAA	HRD/UNI	Human Resources			0	33,704
AAA	PUR	Purchasing			0	4,652
AAA	RPR/RNT	Real Estate Services/Rent			0	4,882
AAA	SDD	IS - Systems Development			0	27,760
Operatin	g Units					
Internal	Service Funds					
IAG	PUR	Printing Services	20	842	842	6,446
IAJ	(various)	IS - Computer Operations	124	5,344	5,344	40,930
IAM	(various)	IS - Network Services	91	3,853	3,853	29,511
IAV	PUR	Surplus Property & Storage Operations	3	107	107	818
IAY	PUR	Mail Services	27	1,144	1,144	8,763
IBA	VHS	Fleet Mgmt - Motor Pool	4	171	171	1,309
IBP	RMG	Risk Management (all funds)	63	2,681	2,681	20,534
ICB	VHS	Fleet Mgmt - Garage/Warehouse	79	3,385	3,385	25,923
Enterpris	se Funds					
EAA	SWM	Solid Waste Management (all funds)	93	3,960	3,960	30,330
EAD	MCR	Arrowhead Regional Medical Center (all funds)	2,854	121,991	121,991	934,360
General	Fund Operatin	g Units				
AAA	ADS	Behavioral Health - Alcohol & Drug Services	45	1,926	1,926	14,756
AAA	APT	Airports Administration	28	1,175	1,175	9,002
AAA	ASR	Assessor	176	7,505	7,505	57,486
AAA	AWM	Agriculture/Weights & Measures	62	2,638	2,638	20,207
AAA	BDF	Board of Supervisors (all districts)	64	2,755	2,755	21,101

		Bdgt. & Admin. Supp. Svcs					
			Base:	Allocation:			
Fund	Dept		No.of County Emps.	Base x 42.7380	Total	Total Allocation	
AAA	CBD	Clerk of the Board	15	621	621	4,759	
AAA	CCM	County Museum	54	2,301	2,301	17,626	
AAA	CCP	Regional Parks	171	7,326	7,326	56,114	
AAA	CCS	California Children's Services	148	6,319	6,319	48,396	
AAA	CTN	Court Facilities/Judicial Benefits			0	0	
AAA	DAT	District Attorney	515	21,994	21,994	168,455	
AAA	DCS	Child Support Services	421	17,993	17,993	137,811	
AAA	DPA	Human Services - Admin	3,942	168,485	168,485	1,290,471	
AAA	EDF	Economic Development Function	52	2,229	2,229	17,072	
AAA	EMC	Emergency Medical Care Costs			0	0	
AAA	FLP	Family Law Program			0	0	
AAA	GJY	Grand Jury			0	0	
AAA	HCC	Health Care Costs	1	25	25	189	
AAA	IDC	Indigent Defense			0	0	
AAA	LIT	Litigation Proceeds and Uses			0	0	
AAA	LNJ	Law and Justice Group	1	43	43	327	
AAA	LUS	Land Use Services Department	130	5,528	5,528	42,340	
AAA	MLH	Behavioral Health	765	32,711	32,711	250,543	
AAA	OCH	HRD - Employee Health and Wellness	12	513	513	3,928	
AAA	PBD	Public Defender	257	10,971	10,971	84,026	
AAA	PGD	Public Guardian	22	944	944	7,227	
AAA	PHL	Public Health	723	30,882	30,882	236,530	
AAA	PRB	Probation	1,150	49,126	49,126	376,267	
AAA	ROV	Registrar of Voters	32	1,359	1,359	10,412	
AAA	SCL	County Schools			0	0	
AAA	SHR	Sheriff	3,593	153,553	153,553	1,176,103	
AAA	SVR	Surveyor	35	1,494	1,494	11,444	
AAA	TRC	Trial Court Funding			0	0	
AAA	TTC	Treasurer -Tax Collector	164	6,996	6,996	53,583	
AAA	VAF	Veterans Affairs	15	662	662	5,074	
Other Ope	rating Units						
(various)	(various)	Brd-Gov'd Fire Districts (summary)			0	0	
(various)	(various)	Brd-Gov'd Special Districts (summary)			0	0	
(various)	(various)	Redevelopment Agency - RDA	7	302	302	2,317	
(various)	RGP/RPR	El Mirage Project			0	0	

County Administrative Office AAA-CAO (2nd Allocation)

			Bdgt. & Ad	lmin. Supp. Svcs	3	
			Base:	Allocation:		
Fund	Dept		No.of County Emps.	Base x 42.7380	Total	Total Allocation
AAF	OOA	Aging and Adult Services	93	3,966	3,966	30,380
CJV	CIP	Capital Improvement Funds - All Funds			0	0
RFZ	097	Flood Control District (all zones)	166	7,080	7,080	54,225
RHH	498	IHSS Public Authority			0	0
RRC	903	Children & Families First Comm.			0	0
RSC	HPS	Headstart/Preschool Services	660	28,202	28,202	216,008
SAA	TRA	Transportation (all funds)	368	15,739	15,739	120,550
SAC	JOB	Workforce Development (all funds)	108	4,607	4,607	35,290
SAP	CLB	County Library	372	15,900	15,900	121,784
SFH	CAO	Disaster Recovery Fund			0	0
SKX	106	SBC Fire Protection District			0	0
SMI	ICM	Inland Cnties Emrgncy Mdcl Agnt (ICEMA)	19	794	794	6,081
STD	905	Authority for the Handicapped			0	0
All Other						
(various)	(various)	All Other			0	0
(various)	(various)	Self-Gov'd Special Districts (summary)			0	0
MPA	500	Mojave Desert AQMD (all funds)			0	0
NFY	870	S A N B A G (all funds)			0	0
NGJ	875	Inland Library System (all funds)			0	0
NHY	890	LAFCO	5	217	217	1,662
NIA	900	Law Library			0	0
PAB	RET	Board of Retirement - Admin			0	0
		Totals	17,749	758,358	758,358	6,004,937



COUNTY COUNSEL

AAA CCL

STATEMENT OF FUNCTION

County Counsel provides civil legal services to County Departments, Boards, Commissions, Board-Governed Special Districts, as well as County schools. County Counsel also provides legal advice to the Grand Jury.

DESCRIPTION OF COSTS

The costs allocated include:

- (1) Current Expenditures: Salaries and employee benefits, services and supplies (net of abatements and encumbered amounts), interest on leased/purchased equipment, interfund charges, and payments on prior-year encumbrances;
- (2) Computer Software Depreciation Expense:
 Straight-line method over 36 months of the acquisition cost of computer software;
 Equipment Use Allowance:
 6.67% of the acquisition cost of capitalized equipment;
- (3) Space Use Allowance: 2% of building acquisition costs; and
- (4) Unbilled Utilities Costs.

All costs related to the legislative function, which are considered to be general government, have been identified and excluded from all allocations. The Net Allocable Cost is allocated to all benefiting entities based on actual hours recorded.

Revenues and program reimbursements for services provided by County Counsel are credited against each applicable entity's share of 1st Allocation costs.

County Counsel

1st Allocation

Details	Source Section	Amount
соѕтѕ		
Current Expenditures	4	11,919,128
Computer Software Depreciation & Equipment Use	5	5,424
Space Use	7	109,402
Utilities	8	77,603
TOTAL ALLOCABLE		12,111,557
REVENUE		
Miscellaneous Revenue		1,652
		1,652
NET ALLOCABLE		12,109,905

Function	Actual Expenditures	Dist. of 1st Alloc. to Function 1.0160	Less: Unallocated Costs	Less: Program Reimbursement
General Government	233,127	236,858	236,858	0
Legal Services	11,686,001	11,873,046	0	1,509,574
TOTALS	11,919,128	12,109,905	236,858	1,509,574

County Counsel

2nd Allocation

Fund	Dept	Description	Amount
AAA	ACR	Auditor/Controller - Recorder	33,627
AAA	ANE	Architecture & Engineering	0
AAA	CAO	County Administrative Office	22,068
AAA	CCL	County Counsel	1,504,412
AAA	FMC	Facilities Management - Custodial	61,648
AAA	FMG	Facilities Management - Grounds	24,927
AAA	FMM	Facilities Management - Maintenance	91,806
AAA	HRD/UNI	Human Resources	47,080
AAA	PUR	Purchasing	9,499
AAA	RPR/RNT	Real Estate Services/Rent	2,129
AAA	SDD	IS - Systems Development	4,908
TOTAL ALLOCABLE		1,802,103	

Allowed 1st	Dist. of 2nd Alloc. to Function	Allowed 2nd		
Allocation	0.1512	Allocation	Base Used In Allocating to Benefiting Budget Units	
0	35,247	0	Not Allocated	
10,363,472	1,766,856	1,766,856	Actual Hours	
10,363,472	1,802,103	1,766,856		

County Counsel AAA-CCL (1st Allocation)

			Legal	Services		
			Base:	Allocation:		
Fund D	Dept		Actual Hours	Base x 161.7613	Credits	Total
Central S	Support Servic	e Units				
AAA	ACR	Auditor/Controller - Recorder	482	77,969		77,969
AAA	ANE	Architecture & Engineering	977	158,041	3,752	154,289
AAA	CAO	County Administrative Office	1,252	202,525	2,470	200,05
AAA	CCL	County Counsel	9,300	1,504,412		1,504,412
AAA	FMC	Facilities Management - Custodial	88	14,316		14,316
AAA	FMG	Facilities Management - Grounds				(
AAA	FMM	Facilities Management - Maintenance	88	14,316		14,316
AAA	HRD/UNI	Human Resources	1,459	235,969	28,001	207,968
AAA	PUR	Purchasing	233	37,731		37,73
AAA	RPR/RNT	Real Estate Services/Rent	225	36,437		36,43
AAA	SDD	IS - Systems Development	386	62,399		62,399
Operating	g Units Service Funds					
AG	PUR	Printing Services				(
AJ	(various)	IS - Computer Operations				
AM	(various)	IS - Network Services				
AV	PUR	Surplus Property & Storage Operations				
AY	PUR	Mail Services				(
BA	VHS	Fleet Mgmt - Motor Pool	18	2,993	48	2,94
BP	RMG	Risk Management (all funds)	13,809	2,233,729	2,622,505	(388,776
СВ	VHS	Fleet Mgmt - Garage/Warehouse	13,009	2,233,729	808	(808)
		Floot ingine Surage/Warehouse			000	(000
_	se Funds					
EAA	SWM	Solid Waste Management (all funds)	2,845	460,154	540,918	(80,764
EAD	MCR	Arrowhead Regional Medical Center (all funds)	1,113	180,113	222,070	(41,957
eneral l	Fund Operatin	g Units				
AAA	ADS	Behavioral Health - Alcohol & Drug Services				(
AAA	APT	Airports Administration	638	103,285	111,863	(8,578
AAA	ASR	Assessor	1,294	209,319		209,319
AAA	AWM	Agriculture/Weights & Measures	62	10,070		10,070
AAA	BDF	Board of Supervisors (all districts)	3,333	539,215		539,21

County Counsel AAA-CCL (1st Allocation)

			Legal	Services		
			Base:	Allocation:		
			Actual	Base x		
Fund	Dept		Hours	161.7613	Credits	Total
AAA	CBD	Clerk of the Board	308	49,831		49,831
AAA	CCM	County Museum	118	19,120		19,120
AAA	CCP	Regional Parks	593	95,924		95,924
AAA	ccs	California Children's Services			728	(728)
AAA	CTN	Court Facilities/Judicial Benefits				0
AAA	DAT	District Attorney	292	47,194		47,194
AAA	DCS	Child Support Services	59	9,520	1,012	8,508
AAA	DPA	Human Services - Admin	2,376	384,369	1,162,820	(778,451)
AAA	EDF	Economic Development Function	213	34,415	40,552	(6,137)
AAA	EMC	Emergency Medical Care Costs				0
AAA	FLP	Family Law Program				0
AAA	GJY	Grand Jury	6	1,011		1,011
AAA	HCC	Health Care Costs			(6)	6
AAA	IDC	Indigent Defense				0
AAA	LIT	Litigation Proceeds and Uses				0
AAA	LNJ	Law and Justice Group	20	3,276		3,276
AAA	LUS	Land Use Services Department	4,150	671,342	233,261	438,081
AAA	MLH	Behavioral Health	1,028	166,323	194,811	(28,488)
AAA	ОСН	HRD - Employee Health and Wellness			·	0
AAA	PBD	Public Defender	423	68,401		68,401
AAA	PGD	Public Guardian				0
AAA	PHL	Public Health	1,144	185,047	214,697	(29,650)
AAA	PRB	Probation	362	58,622	,	58,622
AAA	ROV	Registrar of Voters	131	21,191		21,191
AAA	SCL	County Schools	475	76,837	190	76,647
AAA	SHR	Sheriff	4,809	777,934	608,690	169,244
AAA	SVR	Surveyor	9	1,456	28,319	(26,863)
AAA	TRC	Trial Court Funding		,	-,-	0
AAA	TTC	Treasurer -Tax Collector	1,991	322,010	328,553	(6,543)
AAA	VAF	Veterans Affairs	168	27,176	,	27,176
						·
Other Ope	rating Units					
(various)	(various)	Brd-Gov'd Fire Districts (summary)				0
(various)	(various)	Brd-Gov'd Special Districts (summary)	679	109,957	124,200	(14,243)
(various)	(various)	Redevelopment Agency - RDA	134	21,676	19,234	2,442
(various)	RGP/RPR	El Mirage Project				0

County Counsel AAA-CCL (1st Allocation)

			Legal	Services		
			Base:	Allocation:		
Fund	Dept		Actual Hours	Base x 161.7613	Credits	Total
AAF	OOA	Aging and Adult Services	248	40,109		40,109
CJV	CIP	Capital Improvement Funds - All Funds				0
RFZ	097	Flood Control District (all zones)	1,646	266,291	297,296	(31,005)
RHH	498	IHSS Public Authority	13	2,127	255	1,872
RRC	903	Children & Families First Comm.	308	49,822	8,622	41,200
RSC	HPS	Headstart/Preschool Services	120	19,371	3,800	15,571
SAA	TRA	Transportation (all funds)	1,588	256,909	237,579	19,330
SAC	JOB	Workforce Development (all funds)	174	28,066	28,298	(232)
SAP	CLB	County Library	91	14,720	13,158	1,562
SFH	CAO	Disaster Recovery Fund				0
SKX	106	SBC Fire Protection District	333	53,867	62,695	(8,828)
SMI	ICM	Inland Cnties Emrgncy Mdcl Agnt (ICEMA)	210	33,954	44,519	(10,565)
STD	905	Authority for the Handicapped				0
All Other						
(various)	(various)	All Other	1,327	214,973	215,323	(350)
(various)	(various)	Self-Gov'd Special Districts (summary)	83	13,426	18,208	(4,782)
MPA	500	Mojave Desert AQMD (all funds)				0
NFY	870	S A N B A G (all funds)	830	134,213	122,729	11,484
NGJ	875	Inland Library System (all funds)				0
NHY	890	LAFCO				0
NIA	900	Law Library				0
PAB	RET	Board of Retirement - Admin				0
		Totals	64,061	10,363,472	7,541,978	2,821,494

County Counsel AAA-CCL (2nd Allocation)

			Base:	Allocation:		
Fund	Dept		Actual Hours	Base x 35.6399	Total	Total Allocation
Central S	Support Servic	e Units				
AAA	ACR	Auditor/Controller - Recorder			0	77,969
AAA	ANE	Architecture & Engineering			0	154,289
AAA	CAO	County Administrative Office			0	200,055
AAA	CCL	County Counsel			0	1,504,412
AAA	FMC	Facilities Management - Custodial			0	14,316
AAA	FMG	Facilities Management - Grounds			0	0
AAA	FMM	Facilities Management - Maintenance			0	14,316
AAA	HRD/UNI	Human Resources			0	207,968
AAA	PUR	Purchasing			0	37,731
AAA	RPR/RNT	Real Estate Services/Rent			0	36,437
AAA	SDD	IS - Systems Development			0	62,399
Operatin	_					
Internal	Service Funds					
IAG	PUR	Printing Services			0	0
IAJ	(various)	IS - Computer Operations			0	0
IAM	(various)	IS - Network Services			0	0
IAV	PUR	Surplus Property & Storage Operations			0	0
IAY	PUR	Mail Services			0	0
IBA	VHS	Fleet Mgmt - Motor Pool	18	659	659	3,604
IBP	RMG	Risk Management (all funds)	13,809	492,144	492,144	103,368
ICB	VHS	Fleet Mgmt - Garage/Warehouse			0	(808)
Enterpri	se Funds					
EAA	SWM	Solid Waste Management (all funds)	2,845	101,383	101,383	20,619
EAD	MCR	Arrowhead Regional Medical Center (all funds)	1,113	39,683	39,683	(2,274)
General	Fund Operatin	g Units				
AAA	ADS	Behavioral Health - Alcohol & Drug Services			0	0
AAA	APT	Airports Administration	638	22,756	22,756	14,178
AAA	ASR	Assessor	1,294	46,118	46,118	255,437
AAA	AWM	Agriculture/Weights & Measures	62	2,219	2,219	12,288
AAA	BDF	Board of Supervisors (all districts)	3,333	118,802	118,802	658,017

County Counsel AAA-CCL (2nd Allocation)

				Services		
			Base:	Allocation:		
			Actual	Base x		Total
Fund	Dept		Hours	35.6399	Total	Total Allocation
AAA	CBD	Clerk of the Board	308	10,979	10,979	60,809
AAA	CCM	County Museum	118	4,213	4,213	23,333
AAA	CCP	Regional Parks	593	21,134	21,134	117,059
AAA	CCS	California Children's Services			0	(728)
AAA	CTN	Court Facilities/Judicial Benefits			0	0
AAA	DAT	District Attorney	292	10,398	10,398	57,592
AAA	DCS	Child Support Services	59	2,097	2,097	10,605
AAA	DPA	Human Services - Admin	2,376	84,686	84,686	(693,765)
AAA	EDF	Economic Development Function	213	7,582	7,582	1,445
AAA	EMC	Emergency Medical Care Costs			0	0
AAA	FLP	Family Law Program			0	0
AAA	GJY	Grand Jury	6	223	223	1,234
AAA	HCC	Health Care Costs			0	6
AAA	IDC	Indigent Defense			0	0
AAA	LIT	Litigation Proceeds and Uses			0	0
AAA	LNJ	Law and Justice Group	20	722	722	3,997
AAA	LUS	Land Use Services Department	4,150	147,913	147,913	585,993
AAA	MLH	Behavioral Health	1,028	36,645	36,645	8,157
AAA	OCH	HRD - Employee Health and Wellness			0	0
AAA	PBD	Public Defender	423	15,070	15,070	83,471
AAA	PGD	Public Guardian			0	0
AAA	PHL	Public Health	1,144	40,770	40,770	11,120
AAA	PRB	Probation	362	12,916	12,916	71,538
AAA	ROV	Registrar of Voters	131	4,669	4,669	25,860
AAA	SCL	County Schools	475	16,929	16,929	93,576
AAA	SHR	Sheriff	4,809	171,398	171,398	340,642
AAA	SVR	Surveyor	9	321	321	(26,542)
AAA	TRC	Trial Court Funding			0	0
AAA	TTC	Treasurer -Tax Collector	1,991	70,947	70,947	64,404
AAA	VAF	Veterans Affairs	168	5,987	5,987	33,163
Other Ope	rating Units					
(various)	(various)	Brd-Gov'd Fire Districts (summary)			0	0
(various)	(various)	Brd-Gov'd Special Districts (summary)	679	24,226	24,226	9,983
(various)	(various)	Redevelopment Agency - RDA	134	4,776	4,776	7,218
(various)	RGP/RPR	El Mirage Project			0	0

County Counsel AAA-CCL (2nd Allocation)

			Legal	Services		
			Base:	Allocation:		
Fund	Dept		Actual Hours	Base x 35.6399	Total	Total Allocation
AAF	OOA	Aging and Adult Services	248	8,837	8,837	48,946
CJV	CIP	Capital Improvement Funds - All Funds			0	0
RFZ	097	Flood Control District (all zones)	1,646	58,670	58,670	27,666
RHH	498	IHSS Public Authority	13	469	469	2,341
RRC	903	Children & Families First Comm.	308	10,977	10,977	52,178
RSC	HPS	Headstart/Preschool Services	120	4,268	4,268	19,839
SAA	TRA	Transportation (all funds)	1,588	56,603	56,603	75,934
SAC	JOB	Workforce Development (all funds)	174	6,184	6,184	5,951
SAP	CLB	County Library	91	3,243	3,243	4,806
SFH	CAO	Disaster Recovery Fund			0	0
SKX	106	SBC Fire Protection District	333	11,868	11,868	3,040
SMI	ICM	Inland Cnties Emrgncy Mdcl Agnt (ICEMA)	210	7,481	7,481	(3,084)
STD	905	Authority for the Handicapped			0	0
All Other						
(various)	(various)	All Other	1,327	47,364	47,364	47,013
(various)	(various)	Self-Gov'd Special Districts (summary)	83	2,958	2,958	(1,824)
MPA	500	Mojave Desert AQMD (all funds)			0	0
NFY	870	S A N B A G (all funds)	830	29,570	29,570	41,055
NGJ	875	Inland Library System (all funds)			0	0
NHY	890	LAFCO			0	0
NIA	900	Law Library			0	0
PAB	RET	Board of Retirement - Admin			0	0
		Totals	49,571	1,766,856	1,766,856	4,588,350

FACILITIES MANAGEMENT - CUSTODIAL

AAA FMD FMC

STATEMENT OF FUNCTION

Facilities Management - Custodial Division administers custodial services provided to County-owned and certain leased facilities through a combination of in-house personnel and private custodial service providers.

DESCRIPTION OF COSTS

The costs allocated include:

- (1) Current Expenditures:
 - Salaries and employee benefits, services and supplies (net of abatements and encumbered amounts), interest on leased/purchased equipment, interfund charges, and payments on prior-year encumbrances;
- (2) Computer Software Depreciation Expense:

Straight-line method over 36 months of the acquisition cost of computer software;

Equipment Use Allowance:

6.67% of the acquisition cost of capitalized equipment;

- (3) Space Use Allowance: 2% of building acquisition costs; and
- (4) Unbilled Utilities Costs.

Net Allocable Costs are allocated to all benefiting entities based on their portion of the total contract and job costs. Custodial job costs are charged to specific job numbers and then to the building occupants. Charges for buildings with multiple occupants are allocated based on square footage.

Revenues and program reimbursements for services provided by Facilities Management - Custodial are credited against the applicable entity's share of 1st Allocation costs.

Facilities Management - Custodial

1st Allocation

Details	Source Section	Amount
costs		
Current Expenditures	4	4,298,051
Computer Software Depreciation & Equipment Use	5	196
Space Use	7	14,776
Utilities	8	58,576
TOTAL ALLOCABLE		4,371,599
REVENUE		
Miscellaneous Revenue		118
		118
NET ALLOCABLE		4,371,481

Function	Actual Expenditures	Dist. of 1st Alloc. to Function 1.0171	Less: Unallocated Costs	Less: Program Reimbursement
Custodial Services	4,298,051	4,371,481	0	0
TOTALS	4,298,051	4,371,481	0	0

Facilities Management - Custodial

2nd Allocation

Fund	Dept	Description	Amount
AAA	ACR	Auditor/Controller - Recorder	22,870
AAA	ANE	Architecture & Engineering	0
AAA	CAO	County Administrative Office	11,665
AAA	CCL	County Counsel	14,316
AAA	FMC	Facilities Management - Custodial	8,436
AAA	FMG	Facilities Management - Grounds	11,279
AAA	FMM	Facilities Management - Maintenance	41,067
AAA	HRD/UNI	Human Resources	31,855
AAA	PUR	Purchasing	1,762
AAA	RPR/RNT	Real Estate Services/Rent	0
AAA	SDD	IS - Systems Development	99,531
TOTAL	ALLOCABLE		242,780

	Dist. of 2nd Alloc.		
Allowed 1st	to Function	Allowed 2nd	
Allocation	0.0565	Allocation	Base Used In Allocating to Benefiting Budget Units
4,371,481	242,780	242,780	Contracts and Job Costs
4,371,481	242,780	242,780	

Facilities Management - Custodial AAA-FMC (1st Allocation)

			Custodial Services			
			Base:	Allocation:		
Fund	Dept		Job Costs	Base x 1.1532	Credits	Total
Central S	Support Servic	e Units				
AAA	ACR	Auditor/Controller - Recorder	113,170	130,506	110,784	19,722
AAA	ANE	Architecture & Engineering	19,786	22,817	110,704	22,817
AAA	CAO	County Administrative Office	31,514	36,341		36,34
AAA	CCL	County Counsel	53,503	61,698	50	61,648
AAA	FMC	Facilities Management - Custodial	7,315	8,436	30	8,436
AAA	FMG	Facilities Management - Grounds	3,292	3,796		3,796
	FMM		•	•		3,796 10,756
AAA ^ ^ ^	HRD/UNI	Facilities Management - Maintenance Human Resources	9,327	10,756	1.046	•
AAA			41,700	48,087	1,216	46,87
AAA	PUR	Purchasing	8,069	9,305	260	9,04
AAA	RPR/RNT	Real Estate Services/Rent	4,258	4,910	1,066	3,84
AAA	SDD	IS - Systems Development				
Operating	_					
Internal S	Service Funds					
IAG	PUR	Printing Services	10,890	12,558		12,55
IAJ	(various)	IS - Computer Operations	160,334	184,895	153,519	31,37
IAM	(various)	IS - Network Services	5,888	6,790	2,719	4,07
IAV	PUR	Surplus Property & Storage Operations	12,935	14,917		14,91
IAY	PUR	Mail Services	3,669	4,231		4,23
IBA	VHS	Fleet Mgmt - Motor Pool				(
IBP	RMG	Risk Management (all funds)	877	1,011	609	40.
ICB	VHS	Fleet Mgmt - Garage/Warehouse	11	13	11	2
Enterpris	se Funds					
EAA	SWM	Solid Waste Management (all funds)	17,283	19,930	17,275	2,655
EAD	MCR	Arrowhead Regional Medical Center (all funds)				(
General I	Fund Operatin	g Units				
AAA	ADS	Behavioral Health - Alcohol & Drug Services				(
AAA	APT	Airports Administration	4,109	4,738	1,567	3,17
AAA	ASR	Assessor	58,512	67,475	978	66,49
AAA	AWM	Agriculture/Weights & Measures	13,349	15,394	5,851	9,54
AAA	BDF	Board of Supervisors (all districts)	66,458	76,638	4,817	71,82

Facilities Management - Custodial AAA-FMC (1st Allocation)

			Custodi	al Services		
			Base:	Allocation:		
			Job Costs	Base x		
Fund	Dept			1.1532	Credits	Total
AAA	CBD	Clerk of the Board	10,902	12,572		12,572
AAA	ССМ	County Museum	57,522	66,333	1,015	65,318
AAA	CCP	Regional Parks	4,065	4,688	77	4,611
AAA	ccs	California Children's Services				0
AAA	CTN	Court Facilities/Judicial Benefits				0
AAA	DAT	District Attorney	91,575	105,603	(4,565)	110,168
AAA	DCS	Child Support Services	454	523	454	69
AAA	DPA	Human Services - Admin	79,136	91,258	60,482	30,776
AAA	EDF	Economic Development Function				0
AAA	EMC	Emergency Medical Care Costs				0
AAA	FLP	Family Law Program				0
AAA	GJY	Grand Jury				0
AAA	HCC	Health Care Costs				0
AAA	IDC	Indigent Defense				0
AAA	LIT	Litigation Proceeds and Uses				0
AAA	LNJ	Law and Justice Group				0
AAA	LUS	Land Use Services Department	64,241	74,083		74,083
AAA	MLH	Behavioral Health	162,351	187,220	165,559	21,661
AAA	OCH	HRD - Employee Health and Wellness				0
AAA	PBD	Public Defender	79,893	92,131	38,549	53,582
AAA	PGD	Public Guardian	22,455	25,895	455	25,440
AAA	PHL	Public Health	190,471	219,648	40,551	179,097
AAA	PRB	Probation	286,271	330,123	89,349	240,774
AAA	ROV	Registrar of Voters	27,175	31,338	240	31,098
AAA	SCL	County Schools				0
AAA	SHR	Sheriff	500,397	577,049	129,394	447,655
AAA	SVR	Surveyor	3,930	4,532	•	4,532
AAA	TRC	Trial Court Funding	•			0
AAA	TTC	Treasurer -Tax Collector	59,710	68,856	19,042	49,814
AAA	VAF	Veterans Affairs	6,791	7,831	•	7,831
Other One	rating Units					
-	_	Prd Could Fire Dietriete (cummon)				0
(various)	(various)	Brd-Govid Special Districts (summary)	05.050	20.007	42.000	0 45 705
(various)	(various)	Brd-Gov'd Special Districts (summary)	25,050	28,887	13,092	15,795
(various)	(various)	Redevelopment Agency - RDA				0
(various)	RGP/RPR	El Mirage Project	13-05			0

Facilities Management - Custodial AAA-FMC (1st Allocation)

			Custodi	al Services		
			Base:	Allocation:		
Fund	Dept		Job Costs	Base x 1.1532	Credits	Total
AAF	OOA	Aging and Adult Services				(
CJV	CIP	Capital Improvement Funds - All Funds	625	721		721
RFZ	097	Flood Control District (all zones)	11,793	13,599		13,599
RHH	498	IHSS Public Authority				C
RRC	903	Children & Families First Comm.				C
RSC	HPS	Headstart/Preschool Services	51,965	59,925	12,344	47,581
SAA	TRA	Transportation (all funds)	147,107	169,642	129,667	39,975
SAC	JOB	Workforce Development (all funds)				C
SAP	CLB	County Library	5,364	6,186	5,264	922
SFH	CAO	Disaster Recovery Fund				C
SKX	106	SBC Fire Protection District	24,877	28,688	8,808	19,880
SMI	ICM	Inland Cnties Emrgncy Mdcl Agnt (ICEMA)				C
STD	905	Authority for the Handicapped				C
All Other						
various)	(various)	All Other	1,230,429	1,418,909	944,167	474,742
various)	(various)	Self-Gov'd Special Districts (summary)				C
MPA	500	Mojave Desert AQMD (all funds)				C
NFY	870	S A N B A G (all funds)				C
NGJ	875	Inland Library System (all funds)				C
NHY	890	LAFCO				C
AIV	900	Law Library				(
PAB	RET	Board of Retirement - Admin				(
		Totals	3,790,798	4,371,481	1,954,666	2,416,815

Facilities Management - Custodial AAA-FMC (2nd Allocation)

		Custodial Services							
			Base:	Allocation:					
Fund	Dept		Job Costs	Base x 0.0694	Total	Total Allocation			
Central S	Support Servic	ee Units							
AAA	ACR	Auditor/Controller - Recorder			0	19,722			
AAA	ANE	Architecture & Engineering			0	22,817			
AAA	CAO	County Administrative Office			0	36,341			
AAA	CCL	County Counsel			0	61,648			
AAA	FMC	Facilities Management - Custodial			0	8,436			
AAA	FMG	Facilities Management - Grounds			0	3,796			
AAA	FMM	Facilities Management - Maintenance			0	10,756			
AAA	HRD/UNI	Human Resources			0	46,871			
AAA	PUR	Purchasing			0	9,045			
AAA	RPR/RNT	Real Estate Services/Rent			0	3,844			
AAA	SDD	IS - Systems Development			0	0			
Operatin Internal	ng Units Service Funds								
IAG	PUR	Printing Services	10,890	756	756	13,314			
IAJ	(various)	IS - Computer Operations	160,334	11,125	11,125	42,501			
IAM	(various)	IS - Network Services	5,888	409	409	4,480			
IAV	PUR	Surplus Property & Storage Operations	12,935	898	898	15,814			
IAY	PUR	Mail Services	3,669	255	255	4,485			
IBA	VHS	Fleet Mgmt - Motor Pool	·		0	0			
IBP	RMG	Risk Management (all funds)	877	61	61	463			
ICB	VHS	Fleet Mgmt - Garage/Warehouse	11	1	1	2			
Enterpri	se Funds								
EAA	SWM	Solid Waste Management (all funds)	17,283	1,199	1,199	3,855			
EAD	MCR	Arrowhead Regional Medical Center (all funds)			0	0			
General	Fund Operatin	ng Units							
AAA	ADS	Behavioral Health - Alcohol & Drug Services			0	0			
AAA	APT	Airports Administration	4,109	285	285	3,457			
AAA	ASR	Assessor	58,512	4,060	4,060	70,557			
AAA	AWM	Agriculture/Weights & Measures	13,349	926	926	10,469			
AAA	BDF	Board of Supervisors (all districts)	66,458	4,611	4,611	76,433			

Facilities Management - Custodial AAA-FMC (2nd Allocation)

			Custodi	al Services		
			Base:	Allocation:		
			Job Costs	Base x		Total
Fund	Dept			0.0694	Total	Total Allocation
AAA	CBD	Clerk of the Board	10,902	756	756	13,328
AAA	CCM	County Museum	57,522	3,991	3,991	69,310
AAA	CCP	Regional Parks	4,065	282	282	4,893
AAA	CCS	California Children's Services			0	0
AAA	CTN	Court Facilities/Judicial Benefits			0	0
AAA	DAT	District Attorney	91,575	6,354	6,354	116,522
AAA	DCS	Child Support Services	454	31	31	101
AAA	DPA	Human Services - Admin	79,136	5,491	5,491	36,267
AAA	EDF	Economic Development Function			0	0
AAA	EMC	Emergency Medical Care Costs			0	0
AAA	FLP	Family Law Program			0	0
AAA	GJY	Grand Jury			0	0
AAA	HCC	Health Care Costs			0	0
AAA	IDC	Indigent Defense			0	0
AAA	LIT	Litigation Proceeds and Uses			0	0
AAA	LNJ	Law and Justice Group			0	0
AAA	LUS	Land Use Services Department	64,241	4,458	4,458	78,540
AAA	MLH	Behavioral Health	162,351	11,265	11,265	32,926
AAA	OCH	HRD - Employee Health and Wellness			0	0
AAA	PBD	Public Defender	79,893	5,544	5,544	59,126
AAA	PGD	Public Guardian	22,455	1,558	1,558	26,998
AAA	PHL	Public Health	190,471	13,216	13,216	192,313
AAA	PRB	Probation	286,271	19,864	19,864	260,637
AAA	ROV	Registrar of Voters	27,175	1,886	1,886	32,983
AAA	SCL	County Schools			0	0
AAA	SHR	Sheriff	500,397	34,722	34,722	482,377
AAA	SVR	Surveyor	3,930	273	273	4,805
AAA	TRC	Trial Court Funding			0	0
AAA	TTC	Treasurer -Tax Collector	59,710	4,143	4,143	53,957
AAA	VAF	Veterans Affairs	6,791	471	471	8,302
Other Ope	erating Units					
(various)	(various)	Brd-Gov'd Fire Districts (summary)			0	0
(various)	(various)	Brd-Gov'd Special Districts (summary)	25,050	1,738	1,738	17,533
(various)	(various)	Redevelopment Agency - RDA	,		0	0
(various)	RGP/RPR	El Mirage Project			-	•

Facilities Management - Custodial AAA-FMC (2nd Allocation)

			Custodi	al Services		
			Base:	Allocation:		
Fund	Dept		Job Costs	Base x 0.0694	Total	Total Allocation
AAF	OOA	Aging and Adult Services			0	0
CJV	CIP	Capital Improvement Funds - All Funds	625	43	43	764
RFZ	097	Flood Control District (all zones)	11,793	818	818	14,418
RHH	498	IHSS Public Authority			0	0
RRC	903	Children & Families First Comm.			0	0
RSC	HPS	Headstart/Preschool Services	51,965	3,606	3,606	51,186
SAA	TRA	Transportation (all funds)	147,107	10,208	10,208	50,182
SAC	JOB	Workforce Development (all funds)			0	0
SAP	CLB	County Library	5,364	372	372	1,294
SFH	CAO	Disaster Recovery Fund			0	0
SKX	106	SBC Fire Protection District	24,877	1,726	1,726	21,607
SMI	ICM	Inland Cnties Emrgncy Mdcl Agnt (ICEMA)			0	0
STD	905	Authority for the Handicapped			0	0
All Other						
(various)	(various)	All Other	1,230,429	85,377	85,377	560,119
(various)	(various)	Self-Gov'd Special Districts (summary)			0	0
MPA	500	Mojave Desert AQMD (all funds)			0	0
NFY	870	S A N B A G (all funds)			0	0
NGJ	875	Inland Library System (all funds)			0	0
NHY	890	LAFCO			0	0
NIA	900	Law Library			0	0
PAB	RET	Board of Retirement - Admin			0	0
		Totals	3,498,864	242,780	242,780	2,659,596

FACILITIES MANAGEMENT - GROUNDS

AAA FMD FMG

STATEMENT OF FUNCTION

Facilities Management - Grounds Division provides preservation and care services to the grounds surrounding County-owned buildings. Services include maintaining of parking lots, drives, walks, sprinkler systems, trees, shrubs, lawns and flower beds.

DESCRIPTION OF COSTS

The costs allocated include:

- (1) Current Expenditures: Salaries and employee benefits, services and supplies (net of abatements and encumbered amounts), interest on leased/purchased equipment, interfund charges, and payments on prior-year encumbrances;
- (2) Computer Software Depreciation Expense:
 Straight-line method over 36 months of the acquisition cost of computer software;
 Equipment Use Allowance:
 6.67% of the acquisition cost of capitalized equipment;
- (3) Space Use Allowance: 2% of building acquisition costs; and
- (4) Unbilled Utilities Costs.

Net Allocable Costs are allocated to all benefiting entities based on their portion of the total job costs. Grounds job costs are charged to specific job numbers, which are, in turn, charged directly to the building occupants. Charges for buildings with multiple occupants are allocated based on square footage.

Revenues and program reimbursements for services provided by the Grounds Division are credited against the applicable entity's share of 1st Allocation costs.

Facilities Management - Grounds

1st Allocation

Details	Source Section	Amount
costs		
Current Expenditures	4	1,761,966
Computer Software Depreciation & Equipment Use	5	4,729
Space Use	7	6,649
Utilities	8	26,359
TOTAL ALLOCABLE		1,799,704
REVENUE		
Miscellaneous Revenue		3
		3
NET ALLOCABLE		1,799,701

Function	Actual Expenditures	Dist. of 1st Alloc. to Function 1.0214	Less: Unallocated Costs	Less: Program Reimbursement
Grounds Services	1,761,966	1,799,701	0	0
TOTALS	1,761,966	1,799,701	0	0

Facilities Management - Grounds

2nd Allocation

Fund	Dept	Description	Amoun
AAA	ACR	Auditor/Controller - Recorder	11,061
AAA	ANE	Architecture & Engineering	0
AAA	CAO	County Administrative Office	5,515
AAA	CCL	County Counsel	0
AAA	FMC	Facilities Management - Custodial	3,796
AAA	FMG	Facilities Management - Grounds	19,867
AAA	FMM	Facilities Management - Maintenance	18,480
AAA	HRD/UNI	Human Resources	5,244
AAA	PUR	Purchasing	2,222
AAA	RPR/RNT	Real Estate Services/Rent	0
AAA	SDD	IS - Systems Development	44,825
TOTAL	ALLOCABLE		111,010

	Dist. of 2nd Alloc.		
Allowed 1st	to Function	Allowed 2nd	
Allocation	0.0630	Allocation	Base Used In Allocating to Benefiting Budget Units
1,799,701	111,010	111,010	Job Costs
1,799,701	111,010	111,010	

Facilities Management - Grounds AAA-FMG (1st Allocation)

			Grounds Services			
			Base:	Allocation:		
Fund	Dept		Job Costs	Base x 1.1751	Credits	Total
Central S	Support Servic	e Units				
AAA	ACR	Auditor/Controller - Recorder	51,230	60,202	51,190	9,012
AAA	ANE	Architecture & Engineering	7,852	9,227		9,22
AAA	CAO	County Administrative Office	12,506	14,696		14,696
AAA	CCL	County Counsel	21,212	24,927		24,927
AAA	FMC	Facilities Management - Custodial	9,598	11,279		11,279
AAA	FMG	Facilities Management - Grounds	16,906	19,867		19,86
AAA	FMM	Facilities Management - Maintenance	12,238	14,381		14,38
AAA	HRD/UNI	Human Resources	8,090	9,507		9,507
AAA	PUR	Purchasing	1,273	1,496		1,496
AAA	RPR/RNT	Real Estate Services/Rent				(
AAA	SDD	IS - Systems Development				(
Operatin	g Units Service Funds					
AG	PUR	Printing Services	2,002	2,353		2,35
AJ	(various)	IS - Computer Operations	27,447	32,254	26,252	6,00
AM	(various)	IS - Network Services	13,069	15,359	1,250	14,10
AV	PUR	Surplus Property & Storage Operations	2,108	2,477	·	2,47
AY	PUR	Mail Services	598	703		70:
BA	VHS	Fleet Mgmt - Motor Pool				
BP	RMG	Risk Management (all funds)	52	61		6
СВ	VHS	Fleet Mgmt - Garage/Warehouse	716	842	716	120
Enterpris	se Funds					
ΞΑΑ	SWM	Solid Waste Management (all funds)	6,508	7,648	6,508	1,140
EAD	MCR	Arrowhead Regional Medical Center (all funds)	505,355	593,864	498,829	95,03
Seneral I	Fund Operatin	g Units				
AAA	ADS	Behavioral Health - Alcohol & Drug Services				(
AA	APT	Airports Administration	414	487	31,789	(31,30
AAA	ASR	Assessor	22,839	26,840		26,84
AAA	AWM	Agriculture/Weights & Measures	1,222	1,436		1,43
AAA	BDF	Board of Supervisors (all districts)	23,710	27,863		27,86

Facilities Management - Grounds AAA-FMG (1st Allocation)

			Ground	s Services		
			Base:	Allocation:		
			Job Costs	Base x		
Fund	Dept			1.1751	Credits	Total
AA	CBD	Clerk of the Board	4,326	5,084		5,084
AAA	CCM	County Museum	74,464	87,505	1,232	86,273
AAA	CCP	Regional Parks	650	764		764
AA	CCS	California Children's Services				0
AA	CTN	Court Facilities/Judicial Benefits				0
AAA	DAT	District Attorney	37,220	43,739		43,739
AA	DCS	Child Support Services				0
AA	DPA	Human Services - Admin	21,828	25,651	21,493	4,158
AAA	EDF	Economic Development Function				0
AAA	EMC	Emergency Medical Care Costs				0
AAA	FLP	Family Law Program				0
AA	GJY	Grand Jury				0
AA	HCC	Health Care Costs				0
AA	IDC	Indigent Defense				0
λAA	LIT	Litigation Proceeds and Uses				0
AA	LNJ	Law and Justice Group				0
λAA	LUS	Land Use Services Department	22,684	26,657	300	26,357
AA	MLH	Behavioral Health	41,131	48,335	42,422	5,913
AA	OCH	HRD - Employee Health and Wellness				0
AA	PBD	Public Defender	26,825	31,523	3,510	28,013
AA	PGD	Public Guardian	8,960	10,529	5,353	5,176
AA	PHL	Public Health	64,887	76,251	3,562	72,689
AA	PRB	Probation	175,046	205,704	112,194	93,510
AA	ROV	Registrar of Voters	4,390	5,159		5,159
AA	SCL	County Schools				0
AA	SHR	Sheriff	63,850	75,033	29,868	45,165
AA	SVR	Surveyor				0
AA	TRC	Trial Court Funding				0
λAA	TTC	Treasurer -Tax Collector	14,049	16,510		16,510
AAA	VAF	Veterans Affairs	1,250	1,469		1,469
Other Ope	rating Units					
various)	(various)	Brd-Gov'd Fire Districts (summary)				0
various)	(various)	Brd-Gov'd Special Districts (summary)	2,390	2,808		2,808
various)	(various)	Redevelopment Agency - RDA	_,550	_,-,-		0
various)	RGP/RPR	El Mirage Project				0

Facilities Management - Grounds AAA-FMG (1st Allocation)

			s Services			
			Base:	Allocation:		
Fund	Dept		Job Costs	Base x 1.1751	Credits	Total
AAF	OOA	Aging and Adult Services				0
CJV	CIP	Capital Improvement Funds - All Funds	41,616	48,905	39,605	9,300
RFZ	097	Flood Control District (all zones)	•	,	•	0
RHH	498	IHSS Public Authority				0
RRC	903	Children & Families First Comm.				0
RSC	HPS	Headstart/Preschool Services				0
SAA	TRA	Transportation (all funds)	31,789	37,356		37,356
SAC	JOB	Workforce Development (all funds)				0
SAP	CLB	County Library	24,282	28,535	24,282	4,253
SFH	CAO	Disaster Recovery Fund				0
SKX	106	SBC Fire Protection District	6,381	7,498	3,340	4,158
SMI	ICM	Inland Cnties Emrgncy Mdcl Agnt (ICEMA)				0
STD	905	Authority for the Handicapped				0
All Other						
(various)	(various)	All Other	116,512	136,918		136,918
(various)	(various)	Self-Gov'd Special Districts (summary)				0
MPA	500	Mojave Desert AQMD (all funds)				0
NFY	870	S A N B A G (all funds)				0
NGJ	875	Inland Library System (all funds)				0
NHY	890	LAFCO				0
NIA	900	Law Library				0
PAB	RET	Board of Retirement - Admin				0
		Totals	1,531,475	1,799,701	903,695	896,006

Facilities Management - Grounds AAA-FMG (2nd Allocation)


			Base:	Allocation:		
Fund	Dept		Job Costs	Base x 0.0798	Total	Total Allocation
Central S	Support Service	ee Units				
AAA	ACR	Auditor/Controller - Recorder			0	9,012
AAA	ANE	Architecture & Engineering			0	9,227
AAA	CAO	County Administrative Office			0	14,696
AAA	CCL	County Counsel			0	24,927
AAA	FMC	Facilities Management - Custodial			0	11,279
AAA	FMG	Facilities Management - Grounds			0	19,867
AAA	FMM	Facilities Management - Maintenance			0	14,381
AAA	HRD/UNI	Human Resources			0	9,507
AAA	PUR	Purchasing			0	1,496
AAA	RPR/RNT	Real Estate Services/Rent			0	0
AAA	SDD	IS - Systems Development			0	0
Operatin	g Units Service Funds					
IAG	PUR	Printing Services	2,002	160	160	2,513
IAJ	(various)	IS - Computer Operations	27,447	2,191	2,191	8,194
IAM	(various)	IS - Network Services	13,069	1,043	1,043	15,152
IAV	PUR	Surplus Property & Storage Operations	2,108	168	168	2,646
IAY	PUR	Mail Services	598	48	48	750
IBA	VHS	Fleet Mgmt - Motor Pool			0	0
IBP	RMG	Risk Management (all funds)	52	4	4	65
ICB	VHS	Fleet Mgmt - Garage/Warehouse	716	57	57	183
Enterpris	se Funds					
EAA	SWM	Solid Waste Management (all funds)	6,508	520	520	1,659
EAD	MCR	Arrowhead Regional Medical Center (all funds)	505,355	40,343	40,343	135,377
General	Fund Operatin	ng Units				
AAA	ADS	Behavioral Health - Alcohol & Drug Services			0	0
AAA	APT	Airports Administration	414	33	33	(31,269)
AAA	ASR	Assessor	22,839	1,823	1,823	28,663
AAA	AWM	Agriculture/Weights & Measures	1,222	98	98	1,534
AAA	BDF	Board of Supervisors (all districts)	23,710	1,893	1,893	29,755

Facilities Management - Grounds AAA-FMG (2nd Allocation)

			s Services			
			Base:	Allocation:		
			Job Costs	Base x		Total
Fund	Dept			0.0798	Total	Allocation
AAA	CBD	Clerk of the Board	4,326	345	345	5,429
AAA	CCM	County Museum	74,464	5,944	5,944	92,218
AAA	CCP	Regional Parks	650	52	52	816
AAA	CCS	California Children's Services			0	0
AAA	CTN	Court Facilities/Judicial Benefits			0	0
AAA	DAT	District Attorney	37,220	2,971	2,971	46,710
AAA	DCS	Child Support Services			0	0
AAA	DPA	Human Services - Admin	21,828	1,743	1,743	5,900
AAA	EDF	Economic Development Function			0	0
AAA	EMC	Emergency Medical Care Costs			0	0
AAA	FLP	Family Law Program			0	0
AAA	GJY	Grand Jury			0	0
AAA	HCC	Health Care Costs			0	0
AAA	IDC	Indigent Defense			0	0
AAA	LIT	Litigation Proceeds and Uses			0	0
AAA	LNJ	Law and Justice Group			0	0
AAA	LUS	Land Use Services Department	22,684	1,811	1,811	28,168
AAA	MLH	Behavioral Health	41,131	3,284	3,284	9,197
AAA	OCH	HRD - Employee Health and Wellness			0	0
AAA	PBD	Public Defender	26,825	2,141	2,141	30,155
AAA	PGD	Public Guardian	8,960	715	715	5,891
AAA	PHL	Public Health	64,887	5,180	5,180	77,869
AAA	PRB	Probation	175,046	13,974	13,974	107,484
AAA	ROV	Registrar of Voters	4,390	350	350	5,509
AAA	SCL	County Schools			0	0
AAA	SHR	Sheriff	63,850	5,097	5,097	50,262
AAA	SVR	Surveyor			0	0
AAA	TRC	Trial Court Funding			0	0
AAA	TTC	Treasurer -Tax Collector	14,049	1,122	1,122	17,631
AAA	VAF	Veterans Affairs	1,250	100	100	1,569
Other Ope	erating Units					
(various)	(various)	Brd-Gov'd Fire Districts (summary)			0	0
(various)	(various)	Brd-Gov'd Special Districts (summary)	2,390	191	191	2,999
(various)	(various)	Redevelopment Agency - RDA	_,		0	0
(various)	RGP/RPR	El Mirage Project			0	0

Facilities Management - Grounds AAA-FMG (2nd Allocation)

			Ground	nds Services			
			Base:	Allocation:			
Fund	Dept		Job Costs	Base x 0.0798	Total	Total Allocation	
AAF	OOA	Aging and Adult Services			0	0	
CJV	CIP	Capital Improvement Funds - All Funds	41,616	3,322	3,322	12,622	
RFZ	097	Flood Control District (all zones)			0	0	
RHH	498	IHSS Public Authority			0	0	
RRC	903	Children & Families First Comm.			0	0	
RSC	HPS	Headstart/Preschool Services			0	0	
SAA	TRA	Transportation (all funds)	31,789	2,538	2,538	39,894	
SAC	JOB	Workforce Development (all funds)			0	0	
SAP	CLB	County Library	24,282	1,938	1,938	6,192	
SFH	CAO	Disaster Recovery Fund			0	0	
SKX	106	SBC Fire Protection District	6,381	509	509	4,668	
SMI	ICM	Inland Cnties Emrgncy Mdcl Agnt (ICEMA)			0	0	
STD	905	Authority for the Handicapped			0	0	
All Other							
(various)	(various)	All Other	116,512	9,301	9,301	146,220	
(various)	(various)	Self-Gov'd Special Districts (summary)			0	0	
MPA	500	Mojave Desert AQMD (all funds)			0	0	
NFY	870	S A N B A G (all funds)			0	0	
NGJ	875	Inland Library System (all funds)			0	0	
NHY	890	LAFCO			0	0	
NIA	900	Law Library			0	0	
PAB	RET	Board of Retirement - Admin			0	0	
		Totals	1,390,570	111,010	111,010	1,007,016	



FACILITIES MANAGEMENT - MAINTENANCE

AAA FMD FMM

STATEMENT OF FUNCTION

Facilities Management - Maintenance Division is responsible for the general maintenance, heating, air conditioning, electrical, plumbing and painting of all County buildings except those leased buildings for which maintenance is included in the lease. In addition, the Maintenance Division is responsible for the minor remodel and maintenance portion of the County capital improvement program.

DESCRIPTION OF COSTS

The costs allocated include:

- (1) Current Expenditures:
 - Salaries and employee benefits, services and supplies (net of abatements and encumbered amounts), interest on leased/purchased equipment, interfund charges, and payments on prior-year encumbrances;
- (2) Computer Software Depreciation Expense:
 - Straight-line method over 36 months of the acquisition cost of computer software;
 - Equipment Use Allowance:
 - 6.67% of the acquisition cost of capitalized equipment;
- (3) Space Use Allowance: 2% of building acquisition costs; and
- (4) Unbilled Utilities Costs.

Net Allocable Costs are allocated to all benefiting entities based on their portion of the total job costs. Maintenance job costs are charged to specific job numbers and then to the benefiting entities. Charges for buildings with multiple occupants are allocated based on square feet.

Revenues and program reimbursements for services provided by Facilities Management - Maintenance are credited against the applicable entity's share of 1st Allocation costs.

Facilities Management - Maintenance

1st Allocation

Details	Source Section	Amount
costs		
Current Expenditures	4	7,944,469
Computer Software Depreciation & Equipment Use	5	8,895
Space Use	7	18,839
Utilities	8	74,685
TOTAL ALLOCABLE		8,046,889
REVENUE		
Miscellaneous Revenue		60
		60
NET ALLOCABLE		8,046,829

Function	Actual Expenditures	Dist. of 1st Alloc. to Function 1.0129	Less: Unallocated Costs	Less: Program Reimbursement
Maintenance Services	7,944,469	8,046,829	0	150,390
TOTALS	7,944,469	8,046,829	0	150,390

Facilities Management - Maintenance

2nd Allocation

Fund	Dept	Description	Amount
AAA	ACR	Auditor/Controller - Recorder	42,184
AAA	ANE	Architecture & Engineering	0
AAA	CAO	County Administrative Office	16,206
AAA	CCL	County Counsel	14,316
AAA	FMC	Facilities Management - Custodial	10,756
AAA	FMG	Facilities Management - Grounds	14,381
AAA	FMM	Facilities Management - Maintenance	52,360
AAA	HRD/UNI	Human Resources	16,276
AAA	PUR	Purchasing	20,377
AAA	RPR/RNT	Real Estate Services/Rent	0
AAA	SDD	IS - Systems Development	127,139
TOTAL	ALLOCABLE		313,995

	Dist. of 2nd Alloc.		
Allowed 1st Allocation	to Function 0.0395	Allowed 2nd Allocation	Base Used In Allocating to Benefiting Budget Units
7,896,439	313,995	313,995	Job Costs
7,896,439	313,995	313,995	

Facilities Management - Maintenance AAA-FMM (1st Allocation)

			Maintenan	ce Services		
			Base:	Allocation:		
Fund	Dept		Job Costs	Base x 1.2443	Credits	Total
Central S	Support Servic	ee Units				
AAA	ACR	Auditor/Controller - Recorder	53,265	66,279	20,686	45,593
AAA	ANE	Architecture & Engineering	26,174	32,569	711	31,858
AAA	CAO	County Administrative Office	61,502	76,529	22,536	53,993
AAA	CCL	County Counsel	78,522	97,707	5,901	91,806
AAA	FMC	Facilities Management - Custodial	33,003	41,067		41,067
AAA	FMG	Facilities Management - Grounds	14,851	18,480		18,480
AAA	FMM	Facilities Management - Maintenance	42,079	52,360		52,360
AAA	HRD/UNI	Human Resources	55,061	68,514	8,278	60,236
AAA	PUR	Purchasing	4,393	5,466	649	4,817
AAA	RPR/RNT	Real Estate Services/Rent	14,100	17,546	3,967	13,579
AAA	SDD	IS - Systems Development	1,114	1,386	(1,678)	3,064
Operatin	ng Units Service Funds					
IAG	PUR	Printing Services	5,884	7,321		7,321
IAJ	(various)	IS - Computer Operations	127,036	158,075	57,649	100,426
IAM	(various)	IS - Network Services	89,806	111,748	73,382	38,366
IAV	PUR	Surplus Property & Storage Operations	6,100	7,591		7,591
IAY	PUR	Mail Services	1,730	2,153		2,153
IBA	VHS	Fleet Mgmt - Motor Pool	2,376	2,956		2,956
IBP	RMG	Risk Management (all funds)	9,047	11,258	1,385	9,873
ICB	VHS	Fleet Mgmt - Garage/Warehouse	16,976	21,123	7,026	14,097
Enterpris	se Funds					
EAA	SWM	Solid Waste Management (all funds)	25,858	32,175	15,665	16,510
EAD	MCR	Arrowhead Regional Medical Center (all funds)	5,068	6,306	5,068	1,238
General	Fund Operatin	ng Units				
AAA	ADS	Behavioral Health - Alcohol & Drug Services	1,679	2,090		2,090
AAA	APT	Airports Administration	1,199	1,492	(40)	1,532
AAA	ASR	Assessor	71,452	88,910	5,146	83,764
AAA	AWM	Agriculture/Weights & Measures	8,500	10,576	3,395	7,181
AAA	BDF	Board of Supervisors (all districts)	92,202	114,730	10,884	103,846

Facilities Management - Maintenance AAA-FMM (1st Allocation)

			Maintena	nce Services		
			Base:	Allocation:		
			Job Costs	Base x		
Fund	Dept			1.2443	Credits	Total
AA	CBD	Clerk of the Board	14,971	18,629	1,449	17,180
AAA	CCM	County Museum	87,869	109,339	(3,658)	112,997
AAA	CCP	Regional Parks	1,881	2,341		2,341
AAA	ccs	California Children's Services				0
AAA	CTN	Court Facilities/Judicial Benefits	1,030	1,282	(496)	1,778
AAA	DAT	District Attorney	143,159	178,137	2,663	175,474
AAA	DCS	Child Support Services	550	684	(61)	745
AAA	DPA	Human Services - Admin	14,085	17,526	6,682	10,844
AAA	EDF	Economic Development Function	1,690	2,104	1,568	536
AAA	EMC	Emergency Medical Care Costs				0
AAA	FLP	Family Law Program				0
AA	GJY	Grand Jury	947	1,178		1,178
AA	HCC	Health Care Costs				0
AA	IDC	Indigent Defense				0
AA	LIT	Litigation Proceeds and Uses				0
AA	LNJ	Law and Justice Group				C
λAA	LUS	Land Use Services Department	93,571	116,433	16,406	100,027
λAA	MLH	Behavioral Health	48,579	60,449	11,870	48,579
AA	OCH	HRD - Employee Health and Wellness	5,864	7,297	5,864	1,433
AA	PBD	Public Defender	106,621	132,672	108,550	24,122
AA	PGD	Public Guardian	10,580	13,166	1,210	11,956
λAA	PHL	Public Health	181,819	226,242	23,361	202,881
λAA	PRB	Probation	1,347,793	1,677,099	334,330	1,342,769
AA	ROV	Registrar of Voters	14,341	17,845	(7,252)	25,097
AA	SCL	County Schools				0
AA	SHR	Sheriff	1,363,725	1,696,923	124,944	1,571,979
AA	SVR	Surveyor	12,587	15,663	427	15,236
AA	TRC	Trial Court Funding				0
AAA	TTC	Treasurer -Tax Collector	76,791	95,553	27,145	68,408
AAA	VAF	Veterans Affairs	10,662	13,267	2,818	10,449
ther Ope	rating Units					
various)	(various)	Brd-Gov'd Fire Districts (summary)				0
various)	(various)	Brd-Gov'd Special Districts (summary)	15,180	18,889	2,072	16,817
various)	(various)	Redevelopment Agency - RDA	1,432	1,782	2,782	(1,000
various)	RGP/RPR	El Mirage Project	•		•	0

Facilities Management - Maintenance AAA-FMM (1st Allocation)

			Maintena	nce Services		
			Base:	Allocation:		
Fund	Dept		Job Costs	Base x 1.2443	Credits	Total
AAF	OOA	Aging and Adult Services			90	(90)
CJV	CIP	Capital Improvement Funds - All Funds	971,068	1,208,329	1,306,721	(98,392)
RFZ	097	Flood Control District (all zones)	40,021	49,799	4,166	45,633
RHH	498	IHSS Public Authority				0
RRC	903	Children & Families First Comm.	1,304	1,622	571	1,051
RSC	HPS	Headstart/Preschool Services	408	508	1,277	(769)
SAA	TRA	Transportation (all funds)	106,325	132,303	60,955	71,348
SAC	JOB	Workforce Development (all funds)	5,676	7,063	4,067	2,996
SAP	CLB	County Library	17,329	21,563	5,262	16,301
SFH	CAO	Disaster Recovery Fund				0
SKX	106	SBC Fire Protection District	27,951	34,780	9,172	25,608
SMI	ICM	Inland Cnties Emrgncy Mdcl Agnt (ICEMA)				0
STD	905	Authority for the Handicapped				0
All Other						
(various)	(various)	All Other	771,148	959,563	739,147	220,416
(various)	(various)	Self-Gov'd Special Districts (summary)				0
MPA	500	Mojave Desert AQMD (all funds)				0
NFY	870	S A N B A G (all funds)				0
NGJ	875	Inland Library System (all funds)				0
NHY	890	LAFCO				0
NIA	900	Law Library				0
PAB	RET	Board of Retirement - Admin				0
		Totals	6,345,934	7,896,439	3,034,712	4,861,727

Facilities Management - Maintenance AAA-FMM (2nd Allocation)

	Maintenance Services							
			Base:	Allocation:				
Fund	Dept		Job Costs	Base x 0.0527	Total	Total Allocation		
Central S	Support Servic	e Units						
AAA	ACR				0	45,593		
AAA	ANE				0	31,858		
AAA	CAO				0	53,993		
AAA	CCL				0	91,806		
AAA	FMC				0	41,067		
AAA	FMG				0	18,480		
AAA	FMM				0	52,360		
AAA	HRD/UNI				0	60,236		
AAA	PUR				0	4,817		
AAA	RPR/RNT				0	13,579		
AAA	SDD				0	3,064		
Operating	_							
Internal S	Service Funds							
IAG	PUR	Printing Services	5,884	310	310	7,631		
IAJ	(various)	IS - Computer Operations	127,036	6,691	6,691	107,116		
IAM	(various)	IS - Network Services	89,806	4,730	4,730	43,096		
IAV	PUR	Surplus Property & Storage Operations	6,100	321	321	7,912		
IAY	PUR	Mail Services	1,730	91	91	2,244		
IBA	VHS	Fleet Mgmt - Motor Pool	2,376	125	125	3,081		
IBP	RMG	Risk Management (all funds)	9,047	476	476	10,349		
ICB	VHS	Fleet Mgmt - Garage/Warehouse	16,976	894	894	14,991		
Enterpris	se Funds							
EAA	SWM	Solid Waste Management (all funds)	25,858	1,362	1,362	17,872		
EAD	MCR	Arrowhead Regional Medical Center (all funds)	5,068	267	267	1,505		
General I	Fund Operatin	g Units						
AAA	ADS	Behavioral Health - Alcohol & Drug Services	1,679	88	88	2,178		
AAA	APT	Airports Administration	1,199	63	63	1,595		
AAA	ASR	Assessor	71,452	3,763	3,763	87,527		
AAA	AWM	Agriculture/Weights & Measures	8,500	448	448	7,629		
AAA	BDF	Board of Supervisors (all districts)	92,202	4,856	4,856	108,702		

Facilities Management - Maintenance AAA-FMM (2nd Allocation)

	Maintenance Services							
			Base:	Allocation:				
			Job Costs	Base x		Total		
Fund	Dept			0.0527	Total	Allocation		
AAA	CBD	Clerk of the Board	14,971	788	788	17,968		
AAA	CCM	County Museum	87,869	4,628	4,628	117,624		
AAA	CCP	Regional Parks	1,881	99	99	2,440		
AAA	ccs	California Children's Services			0	0		
AAA	CTN	Court Facilities/Judicial Benefits	1,030	54	54	1,833		
AAA	DAT	District Attorney	143,159	7,540	7,540	183,014		
AAA	DCS	Child Support Services	550	29	29	774		
AAA	DPA	Human Services - Admin	14,085	742	742	11,586		
AAA	EDF	Economic Development Function	1,690	89	89	625		
AAA	EMC	Emergency Medical Care Costs			0	0		
AAA	FLP	Family Law Program			0	0		
AAA	GJY	Grand Jury	947	50	50	1,228		
AAA	HCC	Health Care Costs			0	0		
AAA	IDC	Indigent Defense			0	0		
AAA	LIT	Litigation Proceeds and Uses			0	0		
AAA	LNJ	Law and Justice Group			0	0		
AAA	LUS	Land Use Services Department	93,571	4,928	4,928	104,955		
AAA	MLH	Behavioral Health	48,579	2,559	2,559	51,137		
AAA	OCH	HRD - Employee Health and Wellness	5,864	309	309	1,742		
AAA	PBD	Public Defender	106,621	5,615	5,615	29,737		
AAA	PGD	Public Guardian	10,580	557	557	12,513		
AAA	PHL	Public Health	181,819	9,576	9,576	212,457		
AAA	PRB	Probation	1,347,793	70,984	70,984	1,413,754		
AAA	ROV	Registrar of Voters	14,341	755	755	25,852		
AAA	SCL	County Schools			0	0		
AAA	SHR	Sheriff	1,363,725	71,824	71,824	1,643,803		
AAA	SVR	Surveyor	12,587	663	663	15,899		
AAA	TRC	Trial Court Funding			0	0		
AAA	TTC	Treasurer -Tax Collector	76,791	4,044	4,044	72,453		
AAA	VAF	Veterans Affairs	10,662	562	562	11,010		
Other Ope	erating Units							
(various)	(various)	Brd-Gov'd Fire Districts (summary)			0	0		
(various)	(various)	Brd-Gov'd Special Districts (summary)	15,180	799	799	17,616		
(various)	(various)	Redevelopment Agency - RDA	1,432	75	75	(925)		
(various)	RGP/RPR	El Mirage Project	, -		0	0		

			Maintenar	aintenance Services				
			Base:	Allocation:				
Fund	Dept		Job Costs	Base x 0.0527	Total	Total Allocation		
AAF	OOA	Aging and Adult Services			0	(90)		
CJV	CIP	Capital Improvement Funds - All Funds	971,068	51,143	51,143	(47,249)		
RFZ	097	Flood Control District (all zones)	40,021	2,108	2,108	47,741		
RHH	498	IHSS Public Authority			0	0		
RRC	903	Children & Families First Comm.	1,304	69	69	1,120		
RSC	HPS	Headstart/Preschool Services	408	22	22	(747)		
SAA	TRA	Transportation (all funds)	106,325	5,600	5,600	76,948		
SAC	JOB	Workforce Development (all funds)	5,676	299	299	3,295		
SAP	CLB	County Library	17,329	913	913	17,214		
SFH	CAO	Disaster Recovery Fund			0	0		
SKX	106	SBC Fire Protection District	27,951	1,472	1,472	27,080		
SMI	ICM	Inland Cnties Emrgncy Mdcl Agnt (ICEMA)			0	0		
STD	905	Authority for the Handicapped			0	0		
All Other								
(various)	(various)	All Other	771,148	40,614	40,614	261,030		
(various)	(various)	Self-Gov'd Special Districts (summary)			0	0		
MPA	500	Mojave Desert AQMD (all funds)			0	0		
NFY	870	S A N B A G (all funds)			0	0		
NGJ	875	Inland Library System (all funds)			0	0		
NHY	890	LAFCO			0	0		
NIA	900	Law Library			0	0		
PAB	RET	Board of Retirement - Admin			0	0		
		Totals	5,961,870	313,995	313,995	5,175,722		

HUMAN RESOURCES

AAA HRD/UNI

STATEMENT OF FUNCTION

Human Resources assists departments in acquiring, developing, and maintaining effective work forces. Human Resources maintains County employee records, conducts salary and job classifications, and offers personnel management and employee recruitment. Human Resources also administers the Employee Health and Wellness program, the Employee Benefits program, and unemployment claims.

The Civil Service Commission regulates the employee appeals process, makes final decisions on employee disciplinary actions and grievances, and investigates personnel operations and conditions of employment.

The Employee Relations Panel reviews matters concerning employee-employer relationships which include employee representation in elections, appeals on position classifications, investigation of grievances and unfair labor practices, and other special investigations.

DESCRIPTION OF COSTS

The costs allocated include:

- (1) Current Expenditures:
 - Salaries and employee benefits, services and supplies (net of abatements and encumbered amounts), interest on leased/purchased equipment, interfund charges, and payments on prior-year encumbrances;
- (2) Computer Software Depreciation Expense:
 - Straight-line method over 36 months of the acquisition cost of computer software:
 - Equipment Use Allowance:
 - 6.67% of the acquisition cost of capitalized equipment;
- (3) Space Use Allowance: 2% of building acquisition costs; and
- (4) Unbilled Utilities Costs.

The Net Allocable Costs are distributed among all functions based on actual costs, and allocated to all benefiting entities as follows:

- (1) Personnel Services total number of employees served;
- (2) Employee Benefits total number of employees covered;
- (3) Unemployment Insurance costs total costs of unemployment claims;
- (4) Civil Service Commission total number of employees covered.

Revenues and program reimbursements for services provided by Human Resources are credited against the applicable entity's share of 1st Allocation costs.

Human Resources

1st Allocation

Details	Source Section	Amount
COSTS		
Current Expenditures	4	18,994,194
Computer Software Depreciation & Equipment Use	5	798
Space Use	7	51,161
Utilities	8	90,751
TOTAL ALLOCABLE		19,136,904
REVENUE		
Miscellaneous Revenue		80
		80
NET ALLOCABLE		19,136,824

Function	Actual Expenditures	Dist. of 1st Alloc. to Function 1.0076	Less: Unallocated Costs	Less: Program Reimbursement
Personnel Services	6,847,956	6,899,917	0	232,373
Employee Benefits	6,721,154	6,772,153	0	3,074,168
Unemployment Insurance	4,395,364	4,428,715	0	0
Civil Service Commission	174,520	175,845	0	49,769
Commuter Services	658,167	663,161	663,161	0
HRD Admin. Support - OCH	197,034	197,034	197,034	0
TOTALS	18,994,194	19,136,824	860,195	3,356,309

Human Resources

2nd Allocation

Fund	Dept	Description	Amount
AAA	ACR	Auditor/Controller - Recorder	76,222
AAA	ANE	Architecture & Engineering	0
AAA	CAO	County Administrative Office	33,704
AAA	CCL	County Counsel	207,968
AAA	FMC	Facilities Management - Custodial	46,871
AAA	FMG	Facilities Management - Grounds	9,507
AAA	FMM	Facilities Management - Maintenance	60,236
AAA	HRD/UNI	Human Resources	86,378
AAA	PUR	Purchasing	2,911
AAA	RPR/RNT	Real Estate Services/Rent	0
AAA	SDD	IS - Systems Development	655,843
ΓΟΤΑL	ALLOCABLE		1,179,640

	Dist. of 2nd Alloc.		
Allowed 1st	to Function	Allowed 2nd	
Allocation	0.0628	Allocation	Base Used In Allocating to Benefiting Budget Units
6,667,545	429,752	429,752	No. of Emps. Served
3,697,985	421,795	421,795	No. of Emps. Covered
4,428,715	275,837	275,837	UI Costs
126,076	10,952	10,952	No. of CSC-covered emps.
0	41,304	0	Not Allocated
0	0	0	Not Allocated
14,920,320	1,179,640	1,138,336	

			Civil Service Comm		Employee Benefits	
			Base:	Allocation:	Base:	Allocation:
und Dept	Dept		No. of CSC- covered emps.	Base x 8.0327	No. of Emps. Covered	Base x 173.5601
entral S	Support Servic	e Units				
AA	ACR	Auditor/Controller - Recorder	193	1,551	196	33,951
AA	ANE	Architecture & Engineering	20	161	22	3,818
AA	CAO	County Administrative Office	27	217	28	4,926
AA	CCL	County Counsel	71	571	78	13,458
AA	FMC	Facilities Management - Custodial	41	329	41	7,114
AA	FMG	Facilities Management - Grounds	19	156	19	3,363
AA	FMM	Facilities Management - Maintenance	57	457	57	9,883
AA	HRD/UNI	Human Resources	118	951	118	20,554
AA	PUR	Purchasing	16	131	16	2,837
AA	RPR/RNT	Real Estate Services/Rent	17	138	17	2,977
AA	SDD	IS - Systems Development	98	784	98	16,929
-	g Units Service Funds					
\G	PUR	Printing Services	20	158	20	3,418
J	(various)	IS - Computer Operations	122	983	124	21,702
M	(various)	IS - Network Services	84	673	91	15,647
V	PUR	Surplus Property & Storage Operations	3	20	3	434
·Υ	PUR	Mail Services	27	215	27	4,646
SA.	VHS	Fleet Mgmt - Motor Pool	4	32	4	694
SP.	RMG	Risk Management (all funds)	63	504	63	10,888
В	VHS	Fleet Mgmt - Garage/Warehouse	79	636	79	13,745
nterpris	se Funds					
AA	SWM	Solid Waste Management (all funds)	92	737	93	16,081
AD	MCR	Arrowhead Regional Medical Center (all funds)	2,181	17,520	2,854	495,407
eneral	Fund Operatin	g Units				
AΑ	ADS	Behavioral Health - Alcohol & Drug Services	43	347	45	7,824
AΑ	APT	Airports Administration	28	221	28	4,773
AA	ASR	Assessor	175	1,403	176	30,480
AA	AWM	Agriculture/Weights & Measures	60	485	62	10,714
AA	BDF	Board of Supervisors (all districts)	7	58	64	11,188

Persor	nnel Svcs	Unemplo	oyment Ins			
Base:	Allocation:	Base:	Allocation:			
No. of Emps. Served	Base x 360.8925	UI Costs	Base x 1.1164	Credits	Total	
196	70,596	25,870	28,881	213,207	(78,228)	
22	7,940	1,435	1,602	7,113	6,408	
28	10,244	1,080	1,206	8,740	7,853	
78	27,983	20,567	22,960	17,892	47,080	
41	14,791	18,622	20,789	11,168	31,855	
19	6,993			5,268	5,244	
57	20,550			14,615	16,276	
118	42,738	19,828	22,135		86,378	
16	5,899			4,440	4,428	
17	6,191			5,730	3,576	
98	35,201	16,438	18,351	76,144	(4,880)	
20	7,107			4,613	6,070	
124	45,125	32,058	35,789	102,506	1,093	
91	32,536	10,238	11,429	81,512	(21,227)	
3	902			728	628	
27	9,661	6,111	6,822	7,041	14,303	
4	1,444			971	1,199	
63	22,639	7,425	8,289	33,423	8,897	
79	28,580	23,543	26,283	23,307	45,936	
93	33,438	4,649	5,190	25,370	30,077	
	1,030,126	371,317	414,528	884,673	1,072,908	
45	16,268	2,350	2,624	21,243	5,819	
28	9,925	6,269	6,999	7,405	14,512	
176	63,378	41,488	46,316	51,577	89,999	
62	22,278	 -	40 == :	16,824	16,654	
64	23,264	44,550	49,734		84,244	

			Civil Ser	Civil Service Comm		Employee Benefits		
			Base:	Allocation:	Base:	Allocation:		
- und	Dept		No. of CSC- covered emps.	Base x 8.0327	No. of Emps. Covered	Base x 173.5601		
AAA	CBD	Clerk of the Board	14	109	15	2,523		
AAA	CCM	County Museum	34	272	54	9,346		
AAA	CCP	Regional Parks	73	585	171	29,752		
AAA	CCS	California Children's Services	148	1,188	148	25,660		
AAA	CTN	Court Facilities/Judicial Benefits						
AAA	DAT	District Attorney	513	4,124	515	89,317		
AAA	DCS	Child Support Services	421	3,382	421	73,069		
AAA	DPA	Human Services - Admin	3,424	27,501	3,942	684,221		
AAA	EDF	Economic Development Function	49	394	52	9,052		
AAA	EMC	Emergency Medical Care Costs						
AAA	FLP	Family Law Program						
AAA	GJY	Grand Jury						
AAA	HCC	Health Care Costs	1	5	1	100		
AAA	IDC	Indigent Defense						
AAA	LIT	Litigation Proceeds and Uses						
AAA	LNJ	Law and Justice Group	1	8	1	174		
AAA	LUS	Land Use Services Department	129	1,028	130	22,449		
AAA	MLH	Behavioral Health	712	5,723	765	132,840		
AAA	OCH	HRD - Employee Health and Wellness	9	72	12	2,083		
AAA	PBD	Public Defender	232	1,865	257	44,552		
AAA	PGD	Public Guardian	22	177	22	3,832		
AAA	PHL	Public Health	684	5,493	723	125,411		
AAA	PRB	Probation	1,118	8,981	1,150	199,501		
AAA	ROV	Registrar of Voters	31	252	32	5,521		
AAA	SCL	County Schools						
λAA	SHR	Sheriff	3,159	25,379	3,593	623,581		
λAA	SVR	Surveyor	34	271	35	6,068		
AAA	TRC	Trial Court Funding						
AAA	TTC	Treasurer -Tax Collector	151	1,214	164	28,410		
AAA	VAF	Veterans Affairs	15	125	15	2,690		
Other Ope	erating Units							
various)	(various)	Brd-Gov'd Fire Districts (summary)			12	2,136		
various)	(various)	Brd-Gov'd Special Districts (summary)			200	34,579		
various)	(various)	Redevelopment Agency - RDA	7	57	7	1,228		
various)	RGP/RPR	El Mirage Project				•		

Persor	nnel Svcs	Unempl	oyment Ins			
Base:	Allocation:	Base:	Allocation:			
No. of Emps. Served	Base x 360.8925	UI Costs	Base x 1.1164	Credits	Total	
15	5,247			20,052	(12,173)	
54	19,433	12,064	13,468	12,648	29,870	
171	61,865	73,948	82,553	33,745	141,010	
148	53,357	8,161	9,111	43,918	45,397	
					0	
515	185,721	53,192	59,382	130,370	208,173	
421	151,936	132,529	147,951	227,537	148,801	
3,942	1,422,735	634,026	707,808	1,582,221	1,260,044	
52	18,822	8,259	9,220	20,150	17,337	
					0	
					0	
					0	
1	208				313	
					0	
					0	
1	361			243	299	
130	46,680	105,949	118,278	54,673	133,762	
765	276,222	147,610	164,787	596,024	(16,452)	
12	4,331			2,936	3,550	
257	92,638	67,265	75,093	59,723	154,425	
22	7,967			6,157	5,819	
723	260,773	167,611	187,116	342,099	236,693	
1,150	414,832	190,719	212,913	326,211	510,016	
32	11,479	50,190	56,031	12,042	61,241	
					0	
3,593	1,296,645	215,661	240,758	175,070	2,011,293	
35	12,617			10,051	8,905	
					0	
164	59,075	24,416	27,257	48,871	67,086	
15	5,594	2,380	2,657	3,888	7,177	
					2,136	
				41,584	(7,005)	
7	2,554				3,839	
					0	

			Civil Serv	rice Comm	Employ	ee Benefits
			Base:	Allocation:	Base:	Allocation:
Fund Dept	Dept		No. of CSC- covered emps.	Base x 8.0327	No. of Emps. Covered	Base x 173.5601
AAF	OOA	Aging and Adult Services	38	302	93	16,108
CJV	CIP	Capital Improvement Funds - All Funds				
RFZ	097	Flood Control District (all zones)	151	1,215	166	28,751
RHH	498	IHSS Public Authority			23	3,912
RRC	903	Children & Families First Comm.			24	4,145
RSC	HPS	Headstart/Preschool Services	67	542	660	114,530
SAA	TRA	Transportation (all funds)	321	2,578	368	63,917
SAC	JOB	Workforce Development (all funds)	82	659	108	18,711
SAP	CLB	County Library	344	2,763	372	64,571
SFH	CAO	Disaster Recovery Fund				
SKX	106	SBC Fire Protection District			1,116	193,807
SMI	ICM	Inland Cnties Emrgncy Mdcl Agnt (ICEMA)	14	112	19	3,224
STD	905	Authority for the Handicapped				
All Other						
(various)	(various)	All Other			1,075	186,691
(various)	(various)	Self-Gov'd Special Districts (summary)			328	56,974
MPA	500	Mojave Desert AQMD (all funds)				
NFY	870	S A N B A G (all funds)			44	7,663
NGJ	875	Inland Library System (all funds)			4	648
NHY	890	LAFCO			5	881
NIA	900	Law Library				
PAB	RET	Board of Retirement - Admin	33	263	46	7,910
		Totals	15,696	126,076	21,311	3,697,985

Perso	nnel Svcs	Unempl	oyment Ins			
Base:	Allocation:	Base:	Allocation:			
No. of Emps. Served	Base x 360.8925	UI Costs	Base x 1.1164	Credits	Total	
93	33,494	14,506	16,194	16,331	49,767	
					0	
166	59,783	42,741	47,715	214,716	(77,252)	
		1,283	1,432	1,580	3,764	
		12,575	14,038	320	17,864	
660	238,147	913,429	1,019,726	196,751	1,176,194	
368	132,906	277,304	309,574	100,946	408,028	
108	38,907	7,293	8,141	18,208	48,211	
372	134,266	23,838	26,612	68,706	159,506	
					0	
		4,668	5,211	147,365	51,653	
19	6,704			5,196	4,845	
					0	
		114,845	128,210	4,602	310,298	
					56,974	
					0	
					7,663	
					648	
					881	
					0	
46	16,448	6,763	7,550		32,172	
18 /80	6,667,545	3 067 063	4,428,715	6,150,444	8,769,876	

			Civil Serv	vice Comm	Employee Benefits		
			Base:	Allocation:	Base:	Allocation	
Fund Dept		No. of CSC- covered emps.	Base x 0.7293	No. of Emps. Covered	Base x 20.4592		
Central S	Support Servic	e Units					
AAA	ACR	Auditor/Controller - Recorder					
AAA	ANE	Architecture & Engineering					
AAA	CAO	County Administrative Office					
AAA	CCL	County Counsel					
AAA	FMC	Facilities Management - Custodial					
AAA	FMG	Facilities Management - Grounds					
AAA	FMM	Facilities Management - Maintenance					
AAA	HRD/UNI	Human Resources					
AAA	PUR	Purchasing					
AAA	RPR/RNT	Real Estate Services/Rent					
AAA	SDD	IS - Systems Development					
Operating	g Units						
nternal S	Service Funds						
AG	PUR	Printing Services	20	14	20	403	
AJ	(various)	IS - Computer Operations	122	89	124	2,558	
AM	(various)	IS - Network Services	84	61	91	1,844	
AV	PUR	Surplus Property & Storage Operations	3	2	3	51	
AY	PUR	Mail Services	27	20	27	548	
ВА	VHS	Fleet Mgmt - Motor Pool	4	3	4	82	
ВР	RMG	Risk Management (all funds)	63	46	63	1,283	
СВ	VHS	Fleet Mgmt - Garage/Warehouse	79	58	79	1,620	
Enterpris	se Funds						
EAA	SWM	Solid Waste Management (all funds)	92	67	93	1,896	
EAD	MCR	Arrowhead Regional Medical Center (all funds)	2,181	1,591	2,854	58,399	
General I	Fund Operatin	g Units					
AAA	ADS	Behavioral Health - Alcohol & Drug Services	43	31	45	922	
AAA	APT	Airports Administration	28	20	28	563	
AAA	ASR	Assessor	175	127	176	3,593	
AAA	AWM	Agriculture/Weights & Measures	60	44	62	1,263	
AAA	BDF	Board of Supervisors (all districts)	7	5	64	1,319	

Perso	nnel Svcs	Unemplo	yment Ins			
Base:	Allocation:	Base:	Allocation:			
No. of Emps. Served	Base x 24.1640	UI Costs	Base x 0.0714	Total	Total Allocation	
				0	(78,228)	
				0	6,408	
				0	7,853	
				0	47,080	
				0	31,855	
				0	5,244	
				0	16,276	
				0	86,378	
				0	4,428	
				0	3,576	
				0	(4,880)	
20 124 91	476 3,021 2,178	32,058 10,238	2,289 731	893 7,958 4,815	6,963 9,051 (16,412)	
3	60	.0,200		113	742	
27	647	6,111	436	1,650	15,953	
4	97			181	1,380	
63	1,516	7,425	530	3,375	12,272	
79	1,914	23,543	1,681	5,273	51,209	
93	2,239	4,649	332	4,533	34,610	
2,854	68,973	371,317	26,512	155,475	1,228,382	
45	1,089	2,350	168	2,211	8,030	
	665	6,269	448	1,695	16,207	
28				10,926	100,925	
28 176	4,244	41,488	2,962	10,920	100,923	
	4,244 1,492	41,488	2,962	2,799	19,452	

			Civil Ser	Civil Service Comm		Employee Benefits	
			Base:	Allocation:	Base:	Allocation	
Fund	Dept		No. of CSC- covered emps.	Base x 0.7293	No. of Emps. Covered	Base x 20.4592	
AAA	CBD	Clerk of the Board	14	10	15	297	
AAA	CCM	County Museum	34	25	54	1,102	
AAA	CCP	Regional Parks	73	53	171	3,507	
AAA	CCS	California Children's Services	148	108	148	3,025	
AAA	CTN	Court Facilities/Judicial Benefits					
AAA	DAT	District Attorney	513	374	515	10,529	
AAA	DCS	Child Support Services	421	307	421	8,613	
AAA	DPA	Human Services - Admin	3,424	2,497	3,942	80,656	
AAA	EDF	Economic Development Function	49	36	52	1,067	
AAA	EMC	Emergency Medical Care Costs					
AAA	FLP	Family Law Program					
AAA	GJY	Grand Jury					
AAA	HCC	Health Care Costs	1		1	12	
AAA	IDC	Indigent Defense					
AAA	LIT	Litigation Proceeds and Uses					
AAA	LNJ	Law and Justice Group	1	1	1	20	
AAA	LUS	Land Use Services Department	129	93	130	2,646	
AAA	MLH	Behavioral Health	712	520	765	15,659	
AAA	OCH	HRD - Employee Health and Wellness	9	7	12	246	
AAA	PBD	Public Defender	232	169	257	5,252	
AAA	PGD	Public Guardian	22	16	22	452	
AAA	PHL	Public Health	684	499	723	14,783	
AAA	PRB	Probation	1,118	815	1,150	23,517	
AAA	ROV	Registrar of Voters	31	23	32	651	
AAA	SCL	County Schools					
AAA	SHR	Sheriff	3,159	2,304	3,593	73,508	
AAA	SVR	Surveyor	34	25	35	715	
AAA	TRC	Trial Court Funding					
AAA	TTC	Treasurer -Tax Collector	151	110	164	3,349	
AAA	VAF	Veterans Affairs	15	11	15	317	
Other Ope	erating Units						
(various)	(various)	Brd-Gov'd Fire Districts (summary)			12	252	
(various)	(various)	Brd-Gov'd Special Districts (summary)			200	4,076	
(various)	(various)	Redevelopment Agency - RDA	7	5	7	145	
(various)	RGP/RPR	El Mirage Project					

		yment Ins	Unemplo	nel Svcs	Person
		Allocation:	Base:	Allocation:	Base:
Total Allocation	Total	Base x 0.0714	UI Costs	Base x 24.1640	No. of Emps. Served
(11,515)	659			351	15
33,159	3,289	861	12,064	1,301	54
153,993	12,982	5,280	73,948	4,142	171
52,685	7,288	583	8,161	3,573	148
0	0				
235,310	27,136	3,798	53,192	12,435	515
177,357	28,556	9,463	132,529	10,173	421
1,483,728	223,683	45,270	634,026	95,261	3,942
20,290	2,953	590	8,259	1,260	52
0	0				
0	0				
0	0				
339	26			14	1
0	0				
0	0				
345	45			24	1
147,192	13,430	7,565	105,949	3,126	130
28,761	45,213	10,539	147,610	18,495	765
4,092	542			290	12
170,852	16,427	4,803	67,265	6,203	257
6,821	1,001			533	22
281,403	44,710	11,968	167,611	17,460	723
575,741	65,726	13,617	190,719	27,776	1,150
66,267	5,026	3,584	50,190	769	32
0	0				
2,189,322	178,028	15,398	215,661	86,818	3,593
10,490	1,585			845	35
0	0				
76,244	9,158	1,743	24,416	3,955	164
8,050	873	170	2,380	375	15
2,388	252				
(2,929)	4,076				
4,160	321			171	7
0	0				

			Civil Serv	vice Comm	Employe	e Benefits
			Base:	Allocation:	Base:	Allocation:
Fund	Dept		No. of CSC- covered emps.	Base x 0.7293	No. of Emps. Covered	Base x 20.4592
AAF	OOA	Aging and Adult Services	38	27	93	1,899
CJV	CIP	Capital Improvement Funds - All Funds				
RFZ	097	Flood Control District (all zones)	151	110	166	3,389
RHH	498	IHSS Public Authority			23	461
RRC	903	Children & Families First Comm.			24	489
RSC	HPS	Headstart/Preschool Services	67	49	660	13,501
SAA	TRA	Transportation (all funds)	321	234	368	7,535
SAC	JOB	Workforce Development (all funds)	82	60	108	2,206
SAP	CLB	County Library	344	251	372	7,612
SFH	CAO	Disaster Recovery Fund				
SKX	106	SBC Fire Protection District			1,116	22,846
SMI	ICM	Inland Cnties Emrgncy Mdcl Agnt (ICEMA)	14	10	19	380
STD	905	Authority for the Handicapped				
All Other						
(various)	(various)	All Other			1,075	22,007
(various)	(various)	Self-Gov'd Special Districts (summary)			328	6,716
MPA	500	Mojave Desert AQMD (all funds)				
NFY	870	S A N B A G (all funds)			44	903
NGJ	875	Inland Library System (all funds)			4	76
NHY	890	LAFCO			5	104
NIA	900	Law Library				
PAB	RET	Board of Retirement - Admin	33	24	46	932
		Totals	15,019	10,952	20,621	421,795

Perso	nnel Svcs	Unempl	oyment Ins			
Base:	Allocation:	Base:	Allocation:			
No. of Emps. Served	Base x 24.1640	UI Costs	Base x 0.0714	Total	Total Allocation	
93	2,243	14,506	1,036	5,205	54,971	
				0	0	
166	4,003	42,741	3,052	10,554	(66,698)	
		1,283	92	553	4,317	
		12,575	898	1,387	19,250	
660	15,945	913,429	65,219	94,715	1,270,909	
368	8,899	277,304	19,800	36,467	444,495	
108	2,605	7,293	521	5,391	53,602	
372	8,990	23,838	1,702	18,554	178,060	
				0	0	
		4,668	333	23,179	74,832	
19	449			839	5,684	
				0	0	
		114,845	8,200	30,207	340,506	
				6,716	63,691	
				0	0	
				903	8,567	
				76	724	
				104	985	
				0	0	
46	1,101	6,763	483	2,541	34,712	
17,790	429,752	3,863,223	275,837	1,138,336	9,908,212	

PURCHASING

AAA PUR

STATEMENT OF FUNCTION

Purchasing serves as the central procurement point for equipment, services and supplies required by County departments and Board-governed special districts. Purchasing is also responsible for the storage, redistribution, and disposal of surplus equipment and supplies.

DESCRIPTION OF COSTS

The costs allocated include:

- (1) Current Expenditures:
 Salaries and employee benefits, services and supplies (net of abatements and encumbered amounts), interest on leased/purchased equipment, interfund charges, and payments on prior-year encumbrances;
- (2) Computer Software Depreciation Expense:
 Straight-line method over 36 months of the acquisition cost of computer software;
 Equipment Use Allowance:
 6.67% of the acquisition cost of capitalized equipment;
- (3) Space Use Allowance: 2% of building acquisition costs; and
- (4) Unbilled Utilities Costs.

Miscellaneous revenue is then deducted from these costs to determine the 1st Allocation Net Allocable.

Net Allocable Costs are allocated to all benefiting entities based on the total number of purchase requisitions and resulting purchase orders processed for each entity.

Revenues and program reimbursements for services provided by Purchasing are credited against the applicable entity's share of allocable costs.

Purchasing

1st Allocation

Details	Source Section	Amount
costs		
Current Expenditures	4	1,598,315
Computer Software Depreciation & Equipment Use	5	1,431
Space Use	7	12,510
Utilities	8	25,776
TOTAL ALLOCABLE		1,638,031
REVENUE		
Miscellaneous Revenue		86
		86
NET ALLOCABLE		1,637,945

Function	Actual Expenditures	Dist. of 1st Alloc. to Function 1.0248	Less: Unallocated Costs	Less: Program Reimbursement
Purchasing Services	1,598,315	1,637,945	0	595,676
TOTALS	1,598,315	1,637,945	0	595,676

Purchasing

2nd Allocation

Fund	Dept	Description	Amount
AAA	ACR	Auditor/Controller - Recorder	54,220
AAA	ANE	Architecture & Engineering	0
AAA	CAO	County Administrative Office	4,652
AAA	CCL	County Counsel	37,731
AAA	FMC	Facilities Management - Custodial	9,045
AAA	FMG	Facilities Management - Grounds	1,496
AAA	FMM	Facilities Management - Maintenance	4,817
AAA	HRD/UNI	Human Resources	4,428
AAA	PUR	Purchasing	1,379
AAA	RPR/RNT	Real Estate Services/Rent	0
AAA	SDD	IS - Systems Development	120,499
OTAL	ALLOCABLE		238,267

	Dist. of 2nd Alloc.		
Allowed 1st	to Function	Allowed 2nd	
Allocation	0.1491	Allocation	Base Used In Allocating to Benefiting Budget Units
1,042,269	238,267	238,267	No.of Purch.Trans.
1,042,269	238,267	238,267	

Purchasing AAA-PUR (1st Allocation)

			Purchasir	ng Services		
			Base:	Allocation:		
Fund	Dept		No.of Purch.Trans	Base x 76.6037	Credits	Total
Central S	Support Servic	e Units				
AAA	ACR	Auditor/Controller - Recorder	380	29,109		29,10
AAA	ANE	Architecture & Engineering				(
AAA	CAO	County Administrative Office	42	3,217		3,21
AAA	CCL	County Counsel	124	9,499		9,49
AAA	FMC	Facilities Management - Custodial	23	1,762		1,76
AAA	FMG	Facilities Management - Grounds	29	2,222		2,22
AAA	FMM	Facilities Management - Maintenance	266	20,377		20,37
AAA	HRD/UNI	Human Resources	38	2,911		2,91
AAA	PUR	Purchasing	18	1,379		1,37
AAA	RPR/RNT	Real Estate Services/Rent	4	306		30
AAA	SDD	IS - Systems Development	44	3,371		3,37
Operating	_					
Internal S	Service Funds					
IAG	PUR	Printing Services	12	919		91
IAJ	(various)	IS - Computer Operations	522	39,987		39,98
IAM	(various)	IS - Network Services	570	43,664		43,66
IAV	PUR	Surplus Property & Storage Operations	6	460		46
IAY	PUR	Mail Services	8	613		61
IBA	VHS	Fleet Mgmt - Motor Pool	20	1,532		1,53
IBP	RMG	Risk Management (all funds)	24	1,838		1,83
ICB	VHS	Fleet Mgmt - Garage/Warehouse	30	2,298		2,29
Enterpris	se Funds					
EAA	SWM	Solid Waste Management (all funds)	112	8,580		8,58
EAD	MCR	Arrowhead Regional Medical Center (all funds)	884	67,718		67,71
General I	Fund Operatin	g Units				
AAA	ADS	Behavioral Health - Alcohol & Drug Services	4	306		30
AAA	APT	Airports Administration	146	11,184		11,18
AAA	ASR	Assessor	12	919		91
AAA	AWM	Agriculture/Weights & Measures	24	1,838		1,83
AAA	BDF	Board of Supervisors (all districts)	100	7,660		7,66

			Purchasii	ng Services		
			Base:	Allocation:		
			No.of	Base x		
Fund	Dept		Purch.Trans.	76.6037	Credits	Total
AAA	CBD	Clerk of the Board	14	1,072		1,072
AAA	CCM	County Museum	22	1,685		1,685
AAA	CCP	Regional Parks	334	25,586		25,586
AAA	CCS	California Children's Services	12	919		919
AAA	CTN	Court Facilities/Judicial Benefits				0
AAA	DAT	District Attorney	92	7,048		7,048
AAA	DCS	Child Support Services	60	4,596		4,596
AAA	DPA	Human Services - Admin	900	68,943		68,943
AAA	EDF	Economic Development Function	1,030	78,902		78,902
AAA	EMC	Emergency Medical Care Costs				0
AAA	FLP	Family Law Program				0
AAA	GJY	Grand Jury				0
AAA	HCC	Health Care Costs	6	460		460
AAA	IDC	Indigent Defense				0
AAA	LIT	Litigation Proceeds and Uses	34	2,605		2,605
AAA	LNJ	Law and Justice Group	92	7,048		7,048
AAA	LUS	Land Use Services Department	278	21,296		21,296
AAA	MLH	Behavioral Health	460	35,238		35,238
AAA	OCH	HRD - Employee Health and Wellness				0
AAA	PBD	Public Defender	138	10,571		10,571
AAA	PGD	Public Guardian				0
AAA	PHL	Public Health	684	52,397		52,397
AAA	PRB	Probation	274	20,989		20,989
AAA	ROV	Registrar of Voters	38	2,911		2,911
AAA	SCL	County Schools				0
AAA	SHR	Sheriff	1,350	103,415		103,415
AAA	SVR	Surveyor	26	1,992		1,992
AAA	TRC	Trial Court Funding				0
AAA	TTC	Treasurer -Tax Collector	136	10,418		10,418
AAA	VAF	Veterans Affairs				0
Other Ope	rating Units					
(various)	(various)	Brd-Gov'd Fire Districts (summary)	94	7,201		7,201
(various)	(various)	Brd-Gov'd Special Districts (summary)	348	26,658		26,658
(various)	(various)	Redevelopment Agency - RDA	72	5,515		5,515
(various)	RGP/RPR	El Mirage Project				0

Purchasing AAA-PUR (1st Allocation)

			Purchasir	ng Services		
			Base:	Allocation:		
Fund	Dept		No.of Purch.Trans	Base x 76.6037	Credits	Total
AAF	OOA	Aging and Adult Services	92	7,048		7,048
CJV	CIP	Capital Improvement Funds - All Funds	674	51,631		51,631
RFZ	097	Flood Control District (all zones)	314	24,054		24,054
RHH	498	IHSS Public Authority	10	766		766
RRC	903	Children & Families First Comm.				0
RSC	HPS	Headstart/Preschool Services	674	51,631		51,631
SAA	TRA	Transportation (all funds)	284	21,755		21,755
SAC	JOB	Workforce Development (all funds)	1,016	77,829		77,829
SAP	CLB	County Library	120	9,192		9,192
SFH	CAO	Disaster Recovery Fund				0
SKX	106	SBC Fire Protection District	330	25,279		25,279
SMI	ICM	Inland Cnties Emrgncy Mdcl Agnt (ICEMA)	150	11,491		11,491
STD	905	Authority for the Handicapped				0
All Other						
various)	(various)	All Other	6	460		460
(various)	(various)	Self-Gov'd Special Districts (summary)				0
MPA	500	Mojave Desert AQMD (all funds)				0
NFY	870	S A N B A G (all funds)				0
NGJ	875	Inland Library System (all funds)				0
NHY	890	LAFCO				0
NIA	900	Law Library				0
PAB	RET	Board of Retirement - Admin				0
		Totals	13,606	1,042,269		1,042,269

Purchasing AAA-PUR (2nd Allocation)

			Purchasii	ng Services		
			Base:	Allocation:		
Fund	Dept		No.of Purch.Trans.	Base x 18.8532	Total	Total Allocation
Central S	Support Service	ee Units				
AAA	ACR	Auditor/Controller - Recorder			0	29,109
AAA	ANE	Architecture & Engineering			0	0
AAA	CAO	County Administrative Office			0	3,217
AAA	CCL	County Counsel			0	9,499
AAA	FMC	Facilities Management - Custodial			0	1,762
AAA	FMG	Facilities Management - Grounds			0	2,222
AAA	FMM	Facilities Management - Maintenance			0	20,377
AAA	HRD/UNI	Human Resources			0	2,911
AAA	PUR	Purchasing			0	1,379
AAA	RPR/RNT	Real Estate Services/Rent			0	306
AAA	SDD	IS - Systems Development			0	3,371
Operating	g Units					
Internal S	Service Funds					
IAG	PUR	Printing Services	12	226	226	1,145
IAJ	(various)	IS - Computer Operations	522	9,841	9,841	49,828
IAM	(various)	IS - Network Services	570	10,746	10,746	54,410
IAV	PUR	Surplus Property & Storage Operations	6	113	113	573
IAY	PUR	Mail Services	8	151	151	764
IBA	VHS	Fleet Mgmt - Motor Pool	20	377	377	1,909
IBP	RMG	Risk Management (all funds)	24	452	452	2,291
ICB	VHS	Fleet Mgmt - Garage/Warehouse	30	566	566	2,864
Enterpris	e Funds					
EAA	SWM	Solid Waste Management (all funds)	112	2,112	2,112	10,691
EAD	MCR	Arrowhead Regional Medical Center (all funds)	884	16,666	16,666	84,384
General I	Fund Operatin	g Units				
AAA	ADS	Behavioral Health - Alcohol & Drug Services	4	75	75	382
AAA	APT	Airports Administration	146	2,753	2,753	13,937
AAA	ASR	Assessor	12	226	226	1,145
AAA	AWM	Agriculture/Weights & Measures	24	452	452	2,291
AAA	BDF	Board of Supervisors (all districts)	100	1,885	1,885	9,546

			ng Services	es .		
			Base:	Allocation:		
Fund	Dept		No.of Purch.Trans.	Base x 18.8532	Total	Total Allocation
AAA	CBD	Clerk of the Board	14	264	264	1,336
AAA	CCM	County Museum	22	415	415	2,100
AAA	CCP	Regional Parks	334	6,297	6,297	31,883
AAA	CCS	California Children's Services	12	226	226	1,145
AAA	CTN	Court Facilities/Judicial Benefits			0	0
AAA	DAT	District Attorney	92	1,734	1,734	8,782
AAA	DCS	Child Support Services	60	1,131	1,131	5,727
AAA	DPA	Human Services - Admin	900	16,968	16,968	85,911
AAA	EDF	Economic Development Function	1,030	19,419	19,419	98,321
AAA	EMC	Emergency Medical Care Costs			0	0
AAA	FLP	Family Law Program			0	0
AAA	GJY	Grand Jury			0	0
AAA	HCC	Health Care Costs	6	113	113	573
AAA	IDC	Indigent Defense			0	0
AAA	LIT	Litigation Proceeds and Uses	34	641	641	3,246
AAA	LNJ	Law and Justice Group	92	1,734	1,734	8,782
AAA	LUS	Land Use Services Department	278	5,241	5,241	26,537
AAA	MLH	Behavioral Health	460	8,672	8,672	43,910
AAA	OCH	HRD - Employee Health and Wellness			0	0
AAA	PBD	Public Defender	138	2,602	2,602	13,173
AAA	PGD	Public Guardian			0	0
AAA	PHL	Public Health	684	12,896	12,896	65,292
AAA	PRB	Probation	274	5,166	5,166	26,155
AAA	ROV	Registrar of Voters	38	716	716	3,627
AAA	SCL	County Schools			0	0
AAA	SHR	Sheriff	1,350	25,452	25,452	128,867
AAA	SVR	Surveyor	26	490	490	2,482
AAA	TRC	Trial Court Funding			0	0
AAA	TTC	Treasurer -Tax Collector	136	2,564	2,564	12,982
AAA	VAF	Veterans Affairs			0	0
Other Ope	rating Units					
(various)	(various)	Brd-Gov'd Fire Districts (summary)	94	1,772	1,772	8,973
(various)	(various)	Brd-Gov'd Special Districts (summary)	348	6,561	6,561	33,219
(various)	(various)	Redevelopment Agency - RDA	72	1,357	1,357	6,873
(various)	RGP/RPR	El Mirage Project			0	0
-			17-08			

Purchasing AAA-PUR (2nd Allocation)

			Purchasir	ng Services		
			Base:	Allocation:		
Fund	Dept		No.of Purch.Trans.	Base x 18.8532	Total	Total Allocation
AAF	OOA	Aging and Adult Services	92	1,734	1,734	8,782
CJV	CIP	Capital Improvement Funds - All Funds	674	12,707	12,707	64,338
RFZ	097	Flood Control District (all zones)	314	5,920	5,920	29,973
RHH	498	IHSS Public Authority	10	189	189	955
RRC	903	Children & Families First Comm.			0	0
RSC	HPS	Headstart/Preschool Services	674	12,707	12,707	64,338
SAA	TRA	Transportation (all funds)	284	5,354	5,354	27,110
SAC	JOB	Workforce Development (all funds)	1,016	19,155	19,155	96,984
SAP	CLB	County Library	120	2,262	2,262	11,455
SFH	CAO	Disaster Recovery Fund			0	0
SKX	106	SBC Fire Protection District	330	6,222	6,222	31,501
SMI	ICM	Inland Cnties Emrgncy Mdcl Agnt (ICEMA)	150	2,828	2,828	14,319
STD	905	Authority for the Handicapped			0	0
All Other						
(various)	(various)	All Other	6	113	113	573
(various)	(various)	Self-Gov'd Special Districts (summary)			0	0
MPA	500	Mojave Desert AQMD (all funds)			0	0
NFY	870	S A N B A G (all funds)			0	0
NGJ	875	Inland Library System (all funds)			0	0
NHY	890	LAFCO			0	0
NIA	900	Law Library			0	0
PAB	RET	Board of Retirement - Admin			0	0
		Totals	12,638	238,267	238,267	1,280,536

REAL ESTATE SERVICES

AAA RPR/RNT

STATEMENT OF FUNCTION

Real Estate Services is responsible for managing real property rented and purchased for County projects and facilities. Services include appraisals, acquisitions and relocation assistance. Real Estate Services negotiates and recommends land leases, rentals, sales and purchases, and disposes of all real property deemed to be surplus.

DESCRIPTION OF COSTS

The costs allocated include:

- (1) Current Expenditures: Salaries and employee benefits, services and supplies (net of abatements and encumbered amounts), interest on leased/purchased equipment, interfund charges, and payments on prior-year encumbrances;
- (2) Computer Software Depreciation Expense:
 Straight-line method over 36 months of the acquisition cost of computer software;
 Equipment Use Allowance:
 6.67% of the acquisition cost of capitalized equipment;
- (3) Space Use Allowance: 2% of building acquisition costs; and
- (4) Unbilled Utilities Costs.

The Net Allocable amount is allocated to all benefiting entities based on job costs. Real Estate Services job costs are charged to specific job numbers, and then to the benefiting entities. Job costs for buildings with multiple occupants are allocated based on square footage.

Revenues and program reimbursements for services provided by Real Estate Services are credited against the applicable entity's share of 1st Allocation costs.

Real Estate Services/Rent

1st Allocation

Details	Source Section	Amoun
COSTS		
Current Expenditures	4	2,015,371
Space Use	7	6,903
Utilities	8	14,757
TOTAL ALLOCABLE		2,037,031
REVENUE		
Miscellaneous Revenue		23
		23
NET ALLOCABLE		2,037,008

Allocation to Function

Function	Actual Expenditures	Dist. of 1st Alloc. to Function 1.0107	Less: Unallocated Costs	Less: Program Reimbursement
Real Estate Services	2,015,371	2,037,008	0	0
TOTALS	2,015,371	2,037,008	0	0

Real Estate Services/Rent

2nd Allocation

Fund	Dept	Description	Amount
AAA	ACR	Auditor/Controller - Recorder	28,862
AAA	ANE	Architecture & Engineering	0
AAA	CAO	County Administrative Office	4,882
AAA	CCL	County Counsel	36,437
AAA	FMC	Facilities Management - Custodial	3,844
AAA	FMG	Facilities Management - Grounds	0
AAA	FMM	Facilities Management - Maintenance	13,579
AAA	HRD/UNI	Human Resources	3,576
AAA	PUR	Purchasing	306
AAA	RPR/RNT	Real Estate Services/Rent	23,213
AAA	SDD	IS - Systems Development	5,712
OTAL	ALLOCABLE		120,409

Allocation to Function

Dist. of 2nd Alloc.			
Allowed 1st Allocation	to Function 0.0597	Allowed 2nd Allocation	Base Used In Allocating to Benefiting Budget Units
2,037,008	120,409	120,409	Job Costs
2,037,008	120,409	120,409	

Real Estate Services/Rent AAA-RPR/RNT (1st Allocation)

			Base:	Allocation:		
			Job Costs	Base x		
Fund	Dept			1.5266	Credits	Total
Central S	Support Servic	e Units				
AAA	ACR	Auditor/Controller - Recorder	98	149		149
AAA	ANE	Architecture & Engineering	00			(
AAA	CAO	County Administrative Office	30,875	47,133		47,133
AAA	CCL	County Counsel	2,129	3,250	1,121	2,129
AAA	FMC	Facilities Management - Custodial	_,0	0,200	.,	_,
AAA	FMG	Facilities Management - Grounds				(
AAA	FMM	Facilities Management - Maintenance				(
AAA	HRD/UNI	Human Resources				(
AAA	PUR	Purchasing				(
AAA	RPR/RNT	Real Estate Services/Rent	48,360	73,825	50,612	23,213
AAA	SDD	IS - Systems Development	-,	-,		(
Operatin	g Units					
Internal S	Service Funds					
IAG	PUR	Printing Services				(
IAJ	(various)	IS - Computer Operations				(
IAM	(various)	IS - Network Services	35,181	53,706	31,996	21,710
IAV	PUR	Surplus Property & Storage Operations				(
IAY	PUR	Mail Services				(
IBA	VHS	Fleet Mgmt - Motor Pool				(
IBP	RMG	Risk Management (all funds)				(
ICB	VHS	Fleet Mgmt - Garage/Warehouse	49	74	49	25
Enterpris	se Funds					
EAA	SWM	Solid Waste Management (all funds)	8,076	12,329	7,223	5,106
EAD	MCR	Arrowhead Regional Medical Center (all funds)	13,552	20,689	9,750	10,939
General F	Fund Operatin	g Units				
AAA	ADS	Behavioral Health - Alcohol & Drug Services	975	1,488	845	64
AAA	APT	Airports Administration	102,294	156,158	103,009	53,14
AAA	ASR	Assessor	2,844	4,341	65	4,27
AAA	AWM	Agriculture/Weights & Measures	1,950	2,977	309	2,668
AAA	BDF	Board of Supervisors (all districts)	5,574	8,509		8,50

			Real Esta	ate Services		
			Base:	Allocation:		
			Job Costs	Base x		
Fund	Dept			1.5266	Credits	Total
AAA	CBD	Clerk of the Board				0
AAA	CCM	County Museum	9,262	14,140	7,865	6,275
AAA	CCP	Regional Parks	2,795	4,267	796	3,471
AAA	CCS	California Children's Services	65	99	114	(15)
AAA	CTN	Court Facilities/Judicial Benefits				0
AAA	DAT	District Attorney	2,551	3,895	2,860	1,035
AAA	DCS	Child Support Services	12,139	18,531	11,180	7,351
AAA	DPA	Human Services - Admin	170,170	259,775	170,560	89,215
AAA	EDF	Economic Development Function	6,321	9,650	7,507	2,143
AAA	EMC	Emergency Medical Care Costs				0
AAA	FLP	Family Law Program				0
AAA	GJY	Grand Jury				0
AAA	HCC	Health Care Costs				0
AAA	IDC	Indigent Defense				0
AAA	LIT	Litigation Proceeds and Uses				0
AAA	LNJ	Law and Justice Group				0
AAA	LUS	Land Use Services Department	5,102	7,789	5,492	2,297
AAA	MLH	Behavioral Health	17,924	27,362	17,721	9,641
AAA	OCH	HRD - Employee Health and Wellness	1,755	2,679	1,788	891
AAA	PBD	Public Defender	1,934	2,952	2,348	604
AAA	PGD	Public Guardian				0
AAA	PHL	Public Health	33,735	51,499	31,850	19,649
AAA	PRB	Probation	5,801	8,856	7,345	1,511
AAA	ROV	Registrar of Voters				0
AAA	SCL	County Schools				0
AAA	SHR	Sheriff	47,028	71,790		71,790
AAA	SVR	Surveyor				0
AAA	TRC	Trial Court Funding				0
AAA	TTC	Treasurer -Tax Collector				0
AAA	VAF	Veterans Affairs	780	1,191		1,191
Other Ope	rating Units					
(various)	(various)	Brd-Gov'd Fire Districts (summary)				0
(various)	(various)	Brd-Gov'd Special Districts (summary)	60,515	92,380	54,991	37,389
(various)	(various)	Redevelopment Agency - RDA	9,246	14,115	7,995	6,120
(various)	RGP/RPR	El Mirage Project	56,924	86,898	7,995 49,042	37,856
(various)	NGF/RFR	Li wiii age i Toject	18-05	00,030	4 5,042	37,000

Real Estate Services/Rent AAA-RPR/RNT (1st Allocation)

			Real Esta	ate Services		
			Base:	Allocation:		
Fund	Dept		Job Costs	Base x 1.5266	Credits	Total
AAF	OOA	Aging and Adult Services	65	99	162	(63)
CJV	CIP	Capital Improvement Funds - All Funds	49	74	(16)	90
RFZ	097	Flood Control District (all zones)	80,485	122,867	73,816	49,051
RHH	498	IHSS Public Authority	292	447	358	89
RRC	903	Children & Families First Comm.	2,389	3,647	2,698	949
RSC	HPS	Headstart/Preschool Services	49,628	75,759	42,242	33,517
SAA	TRA	Transportation (all funds)	280,930	428,857	296,831	132,026
SAC	JOB	Workforce Development (all funds)	13,569	20,714	9,522	11,192
SAP	CLB	County Library	24,042	36,701	20,501	16,200
SFH	CAO	Disaster Recovery Fund				0
SKX	106	SBC Fire Protection District	25,286	38,599	19,711	18,888
SMI	ICM	Inland Cnties Emrgncy Mdcl Agnt (ICEMA)	2,551	3,895	2,129	1,766
STD	905	Authority for the Handicapped				0
All Other						
(various)	(various)	All Other	49,659	75,809	44,404	31,405
(various)	(various)	Self-Gov'd Special Districts (summary)			75	(75)
MPA	500	Mojave Desert AQMD (all funds)				0
NFY	870	S A N B A G (all funds)	109,428	167,048	166,140	908
NGJ	875	Inland Library System (all funds)				0
NHY	890	LAFCO				0
NIA	900	Law Library				0
PAB	RET	Board of Retirement - Admin				0
		Totals	1,334,377	2,037,008	1,263,006	774,002

Real Estate Services/Rent AAA-RPR/RNT (2nd Allocation)

			Base:	Allocation:		
			Job Costs	Base x		Total
Fund	Dept			0.0961	Total	Allocation
Central Su	pport Servic	e Units				
AAA	ACR	Auditor/Controller - Recorder			0	149
AAA	ANE	Architecture & Engineering			0	0
AAA	CAO	County Administrative Office			0	47,133
AAA	CCL	County Counsel			0	2,129
AAA	FMC	Facilities Management - Custodial			0	0
AAA	FMG	Facilities Management - Grounds			0	0
AAA	FMM	Facilities Management - Maintenance			0	0
AAA	HRD/UNI	Human Resources			0	0
AAA	PUR	Purchasing			0	0
AAA	RPR/RNT	Real Estate Services/Rent			0	23,213
AAA	SDD	IS - Systems Development			0	0
Operating						
	ervice Funds					
IAG	PUR	Printing Services			0	0
IAJ	(various)	IS - Computer Operations			0	0
IAM	(various)	IS - Network Services	35,181	3,381	3,381	25,091
IAV	PUR	Surplus Property & Storage Operations			0	0
IAY	PUR	Mail Services			0	0
IBA	VHS	Fleet Mgmt - Motor Pool			0	0
IBP	RMG	Risk Management (all funds)			0	0
ICB	VHS	Fleet Mgmt - Garage/Warehouse	49	5	5	30
Enterprise	Funds					
EAA	SWM	Solid Waste Management (all funds)	8,076	776	776	5,882
EAD	MCR	Arrowhead Regional Medical Center (all funds)	13,552	1,302	1,302	12,241
General Fu	und Operatin	g Units				
AAA	ADS	Behavioral Health - Alcohol & Drug Services	975	94	94	737
AAA	APT	Airports Administration	102,294	9,831	9,831	62,979
AAA	ASR	Assessor	2,844	273	273	4,549
AAA	AWM	Agriculture/Weights & Measures	1,950	187	187	2,855
AAA	BDF	Board of Supervisors (all districts)	5,574	536	536	9,044

			Real Esta	ate Services		
			Base:	Allocation:		
			Job Costs	Base x		Total
Fund	Dept			0.0961	Total	Allocation
AAA	CBD	Clerk of the Board			0	0
AAA	CCM	County Museum	9,262	890	890	7,165
AAA	CCP	Regional Parks	2,795	269	269	3,739
AAA	CCS	California Children's Services	65	6	6	(9)
AAA	CTN	Court Facilities/Judicial Benefits			0	0
AAA	DAT	District Attorney	2,551	245	245	1,280
AAA	DCS	Child Support Services	12,139	1,167	1,167	8,517
AAA	DPA	Human Services - Admin	170,170	16,354	16,354	105,569
AAA	EDF	Economic Development Function	6,321	607	607	2,750
AAA	EMC	Emergency Medical Care Costs			0	0
AAA	FLP	Family Law Program			0	0
AAA	GJY	Grand Jury			0	0
AAA	HCC	Health Care Costs			0	0
AAA	IDC	Indigent Defense			0	0
AAA	LIT	Litigation Proceeds and Uses			0	0
AAA	LNJ	Law and Justice Group			0	0
AAA	LUS	Land Use Services Department	5,102	490	490	2,788
AAA	MLH	Behavioral Health	17,924	1,723	1,723	11,363
AAA	OCH	HRD - Employee Health and Wellness	1,755	169	169	1,060
AAA	PBD	Public Defender	1,934	186	186	790
AAA	PGD	Public Guardian			0	0
AAA	PHL	Public Health	33,735	3,242	3,242	22,891
AAA	PRB	Probation	5,801	558	558	2,068
AAA	ROV	Registrar of Voters			0	0
AAA	SCL	County Schools			0	0
AAA	SHR	Sheriff	47,028	4,520	4,520	76,310
AAA	SVR	Surveyor			0	0
AAA	TRC	Trial Court Funding			0	0
AAA	TTC	Treasurer -Tax Collector			0	0
AAA	VAF	Veterans Affairs	780	75	75	1,266
Other Ope	rating Units					
(various)	(various)	Brd-Gov'd Fire Districts (summary)			0	0
(various)	(various)	Brd-Gov'd Special Districts (summary)	60,515	5,816	5,816	43,205
(various)	(various)	Redevelopment Agency - RDA	9,246	889	889	7,009
(various)	RGP/RPR	El Mirage Project	56,924	5,471	5,471	43,326
			18-08	-1···	-1	.0,0_0

Real Estate Services/Rent AAA-RPR/RNT (2nd Allocation)

			Real Esta	te Services		
			Base:	Allocation:		
Fund	Dept		Job Costs	Base x 0.0961	Total	Total Allocation
AAF	OOA	Aging and Adult Services	65	6	6	(57)
CJV	CIP	Capital Improvement Funds - All Funds	49	5	5	95
RFZ	097	Flood Control District (all zones)	80,485	7,735	7,735	56,786
RHH	498	IHSS Public Authority	292	28	28	117
RRC	903	Children & Families First Comm.	2,389	230	230	1,178
RSC	HPS	Headstart/Preschool Services	49,628	4,769	4,769	38,287
SAA	TRA	Transportation (all funds)	280,930	26,998	26,998	159,024
SAC	JOB	Workforce Development (all funds)	13,569	1,304	1,304	12,496
SAP	CLB	County Library	24,042	2,310	2,310	18,510
SFH	CAO	Disaster Recovery Fund			0	0
SKX	106	SBC Fire Protection District	25,286	2,430	2,430	21,318
SMI	ICM	Inland Cnties Emrgncy Mdcl Agnt (ICEMA)	2,551	245	245	2,011
STD	905	Authority for the Handicapped			0	0
All Other						
(various)	(various)	All Other	49,659	4,772	4,772	36,178
(various)	(various)	Self-Gov'd Special Districts (summary)			0	(75)
MPA	500	Mojave Desert AQMD (all funds)			0	0
NFY	870	S A N B A G (all funds)	109,428	10,516	10,516	11,424
NGJ	875	Inland Library System (all funds)			0	0
NHY	890	LAFCO			0	0
NIA	900	Law Library			0	0
PAB	RET	Board of Retirement - Admin			0	0
		Totals	1,252,915	120,409	120,409	894,411

INFORMATION SERVICES - SYSTEMS DEVELOPMENT

AAA SDD

STATEMENT OF FUNCTION

Information Services - Systems Development Division is responsible for analyzing, studying, developing, and implementing automated systems to provide improved financial, management, and statistical information. Systems Development also performs maintenance and modifications to new and on-going computer systems.

DESCRIPTION OF COSTS

The costs allocated include:

- (1) Current Expenditures: Salaries and employee benefits, services and supplies (net of abatements and encumbered amounts), interest on leased/purchased equipment, interfund charges, and payments on
- (2) Computer Software Depreciation Expense:
 Straight-line method over 36 months of the acquisition cost of computer software;
 Equipment Use Allowance:
 6.67% of the acquisition cost of capitalized equipment;
- (3) Space Use Allowance: 2% of building acquisition costs; and
- (4) Unbilled Utilities Costs.

Miscellaneous revenue is deducted from these costs to determine the 1st Allocation Net Allocable amount. Allocable costs are distributed to Systems Development functions based on each function's actual costs. The function's costs are then allocated to benefiting entities as follows:

(1) GIS Services - actual service hours;

prior-year encumbrances;

- (2) Countywide Technology number of employees;
- (3) GIS Services direct charges;
- (4) Systems Development Services actual service hours.

For services whose cost is allocated, revenues and program reimbursements are credited against the applicable entity's share of 1st Allocation costs.

IS - Systems Development

1st Allocation

Details	Source Section	Amount
COSTS		
Current Expenditures	4	14,905,814
Computer Software Depreciation & Equipment Use	5	10,973
Space Use	7	3,382
Utilities	8	6,277
TOTAL ALLOCABLE		14,926,447
REVENUE		
Miscellaneous Revenue		5,000
		5,000
NET ALLOCABLE		14,921,447

Allocation to Function

Function	Actual Expenditures	Dist. of 1st Alloc. to Function 1.0011	Less: Unallocated Costs	Less: Program Reimbursement
GIS Services	367,682	368,072	0	0
Countywide Technology	1,572,646	1,574,318	527,876	14,478
GIS Services -direct charges	201,925	201,925	0	0
Systems Development Services	12,763,561	12,777,131	0	11,043
TOTALS	14,905,814	14,921,447	527,876	25,521

IS - Systems Development

2nd Allocation

Fund	Dept	Description	Amount
AAA	ACR	Auditor/Controller - Recorder	25,146
AAA	ANE	Architecture & Engineering	0
AAA	CAO	County Administrative Office	27,760
AAA	CCL	County Counsel	62,399
AAA	FMC	Facilities Management - Custodial	0
AAA	FMG	Facilities Management - Grounds	0
AAA	FMM	Facilities Management - Maintenance	3,064
AAA	HRD/UNI	Human Resources	(4,880)
AAA	PUR	Purchasing	3,371
AAA	RPR/RNT	Real Estate Services/Rent	0
AAA	SDD	IS - Systems Development	1,858,182
TOTAL	ALLOCABLE		1,975,042

Allocation to Function

	Dist. of 2nd Alloc.		
Allowed 1st	to Function	Allowed 2nd	
Allocation	0.1325	Allocation	Base Used In Allocating to Benefiting Budget Units
368,072	48,718	48,718	GIS Actual Hours
1,031,965	208,378	208,378	No. of Emps. Covered
201,925	26,755	26,755	Direct Charge
12,766,088	1,691,191	1,691,191	SDD Actual Hours
14,368,050	1,975,042	1,975,042	

			GIS Se	ervices	Countyw	ide Tech
			Base:	Allocation:	Base:	Allocation
und	Dept		GIS Actual Hours	Base x 123.6720	No. of Emps. Covered	Base x 51.8248
entral S	Support Servic	e Units				
AA	ACR	Auditor/Controller - Recorder			196	10,138
AA	ANE	Architecture & Engineering			22	1,140
AA	CAO	County Administrative Office			28	1,471
AA	CCL	County Counsel			78	4,018
AA	FMC	Facilities Management - Custodial			41	2,124
AA	FMG	Facilities Management - Grounds			19	1,004
AA	FMM	Facilities Management - Maintenance			57	2,951
AA	HRD/UNI	Human Resources			118	6,137
AA	PUR	Purchasing			16	847
AA	RPR/RNT	Real Estate Services/Rent			17	889
AA	SDD	IS - Systems Development	2,403	297,208	98	5,055
perating	g Units Service Funds					
AG	PUR	Printing Services			20	1,021
٩J	(various)	IS - Computer Operations	32	3,958	124	6,480
AΜ	(various)	IS - Network Services			91	4,672
٩V	PUR	Surplus Property & Storage Operations			3	130
ΑY	PUR	Mail Services			27	1,387
ЗА	VHS	Fleet Mgmt - Motor Pool			4	207
3P	RMG	Risk Management (all funds)			63	3,251
СВ	VHS	Fleet Mgmt - Garage/Warehouse			79	4,104
nterpris	se Funds					
AA	SWM	Solid Waste Management (all funds)			93	4,802
AD	MCR	Arrowhead Regional Medical Center (all funds)			2,854	147,928
eneral l	Fund Operatin	g Units				
AA	ADS	Behavioral Health - Alcohol & Drug Services			45	2,336
AA	APT	Airports Administration			28	1,425
AA	ASR	Assessor	70	8,719	176	9,101
AA	AWM	Agriculture/Weights & Measures			62	3,199
AA	BDF	Board of Supervisors (all districts)			64	3,341

Base:	Allocation:				
SDD Actual Hours	Base x 83.8779	Direct Charges	Credits	Total	
15,406	1,292,257		2,307	1,300,088	
1,867	156,608		109,306	48,443	
4,223	354,233		(4,758)	360,462	
11	889			4,908	
1,161	97,407			99,531	
522	43,820			44,825	
1,481	124,188			127,139	
8,219	689,426		39,721	655,843	
1,426	119,652			120,499	
58	4,823			5,712	
18,550	1,555,919			1,858,182	
86 17.702	7,214 1.484.933		6,393 962.379	1,841 532.992	
17,702	1,484,933		962,379	532,992	
5,700	478,087	120	435,794	47,086	
				130	
				1,387	
				207	
149	12,498		16,550	(801)	
				4,104	
1,604	134,498	807	126,630	13,477	
180	15,098	144	18,137	145,033	
	•		•	·	
		500	44 EGO	2,336	
	000 044	500 72	11,562 290,461	(9,637) 357,245	
7 500				.107 /40	
7,509 35	629,814 2,936	12	500	5,635	

			GIS S	ervices	Countyw	ide Tech
			Base:	Allocation:	Base:	Allocation
und	Dept		GIS Actual Hours	Base x 123.6720	No. of Emps. Covered	Base x 51.8248
AA	CBD	Clerk of the Board			15	753
AA	CCM	County Museum			54	2,791
AA	CCP	Regional Parks	78	9,646	171	8,884
AA	CCS	California Children's Services			148	7,662
AA	CTN	Court Facilities/Judicial Benefits				
AA	DAT	District Attorney			515	26,670
AA	DCS	Child Support Services			421	21,818
AA	DPA	Human Services - Admin	56	6,926	3,942	204,307
AA	EDF	Economic Development Function	6	742	52	2,703
AA	EMC	Emergency Medical Care Costs				
AA	FLP	Family Law Program				
AA	GJY	Grand Jury				
AA	HCC	Health Care Costs			1	30
AA	IDC	Indigent Defense				
AA	LIT	Litigation Proceeds and Uses				
AA	LNJ	Law and Justice Group			1	52
AA	LUS	Land Use Services Department	3	371	130	6,703
AA	MLH	Behavioral Health	61	7,544	765	39,666
AA	OCH	HRD - Employee Health and Wellness			12	622
AA	PBD	Public Defender			257	13,303
AA	PGD	Public Guardian			22	1,144
AA	PHL	Public Health			723	37,447
AA	PRB	Probation			1,150	59,571
AA	ROV	Registrar of Voters	94	11,563	32	1,648
AA	SCL	County Schools				
AA	SHR	Sheriff	2	247	3,593	186,200
AA	SVR	Surveyor	1	124	35	1,812
AA	TRC	Trial Court Funding				
AA	TTC	Treasurer -Tax Collector			164	8,483
.AA	VAF	Veterans Affairs			15	803
ther Ope	rating Units					
/arious)	(various)	Brd-Gov'd Fire Districts (summary)			12	638
various)	(various)	Brd-Gov'd Special Districts (summary)			200	10,325
various)	(various)	Redevelopment Agency - RDA			7	367
various)	RGP/RPR	El Mirage Project				

Base:	Allocation:				
SDD Actual Hours	Base x 83.8779	Direct Charges	Credits	Total	
2,372	198,975		3,107	196,622	
141	11,827	42	16,830	(2,171)	
114	9,604		8,500	19,634	
				7,662	
				0	
1,405	117,817			144,487	
1,870	156,848	162	162,031	16,797	
16,857	1,413,933	10,644	1,229,857	405,953	
1,018	85,371	12,420	107,405	(6,169)	
				0	
				0	
				0	
5	419		429	20	
				0	
				0	
2,978	249,747		230,873	18,925	
549	45,999	15,810	66,607	2,276	
7,039	590,417	120	625,444	12,303	
				622	
116	9,752	708	2,509	21,255	
				1,144	
389	32,629	10,500	56,321	24,255	
1,239	103,942		32,328	131,185	
1,080	90,630	10,500	103,196	11,146	
		36		36	
9,785	820,746	303	105,154	902,342	
575	48,247		73,319	(23,137)	
				0	
9,192	770,986	513	31,209	748,773	
				803	
				000	
050	00.057	40.000	44.000	638	
350	29,357	13,323	44,233	8,773	
		2,352	2,208	511	

			GIS Se	ervices	Countywide Tech	
			Base:	Allocation:	Base:	Allocation
Fund	Dept		GIS Actual Hours	Base x 123.6720	No. of Emps. Covered	Base x 51.8248
AAF	OOA	Aging and Adult Services			93	4,810
CJV	CIP	Capital Improvement Funds - All Funds				
RFZ	097	Flood Control District (all zones)	2	247	166	8,585
RHH	498	IHSS Public Authority			23	1,168
RRC	903	Children & Families First Comm.				
RSC	HPS	Headstart/Preschool Services			660	34,198
SAA	TRA	Transportation (all funds)	150	18,489	368	19,085
SAC	JOB	Workforce Development (all funds)			108	5,587
SAP	CLB	County Library	3	371	372	19,281
SFH	CAO	Disaster Recovery Fund				
SKX	106	SBC Fire Protection District			1,116	57,870
SMI	ICM	Inland Cnties Emrgncy Mdcl Agnt (ICEMA)			19	963
STD	905	Authority for the Handicapped				
All Other						
(various)	(various)	All Other			33	1,748
(various)	(various)	Self-Gov'd Special Districts (summary)				
MPA	500	Mojave Desert AQMD (all funds)				
NFY	870	S A N B A G (all funds)			44	2,288
NGJ	875	Inland Library System (all funds)			4	193
NHY	890	LAFCO	16	1,917	5	263
NIA	900	Law Library				
PAB	RET	Board of Retirement - Admin			46	2,362
		Totals	2,977	368,072	19,917	1,031,965

Base:	Allocation:				
SDD Actual Hours	Base x 83.8779	Direct Charges	Credits	Total	
				4,810	
				0	
682	57,171	11,364	51,432	25,936	
				1,168	
264	22,144		22,295	(151)	
				34,198	
2,601	218,141	10,500	364,316	(98,100)	
				5,587	
			257	19,395	
				0	
148	12,456	36	10,241	60,121	
74	6,165	282	6,499	911	
				0	
462	38,739	76,310	113,298	3,499	
	,	-,-	-,	0	
				0	
1,984	166,456	10,500	246,917	(67,673)	
				193	
40	3,355	13,857	10,851	8,541	
				0	
				2,362	
152,198	12,766,088	201,925	5,742,648	8,625,402	

			GIS Se	ervices	Countywide Tech	
			Base:	Allocation:	Base:	Allocation
Fund	Dept		GIS Actual Hours	Base x 85.0233	No. of Emps. Covered	Base x 10.8404
Central S	Support Servic	e Units				
AAA	ACR	Auditor/Controller - Recorder				
AAA	ANE	Architecture & Engineering				
AAA	CAO	County Administrative Office				
AAA	CCL	County Counsel				
AAA	FMC	Facilities Management - Custodial				
AAA	FMG	Facilities Management - Grounds				
AAA	FMM	Facilities Management - Maintenance				
AAA	HRD/UNI	Human Resources				
AAA	PUR	Purchasing				
AAA	RPR/RNT	Real Estate Services/Rent				
AAA	SDD	IS - Systems Development				
Operatin	g Units					
nternal S	Service Funds					
AG	PUR	Printing Services			20	213
AJ	(various)	IS - Computer Operations	32	2,721	124	1,355
IAM	(various)	IS - Network Services			91	977
IAV	PUR	Surplus Property & Storage Operations			3	27
AY	PUR	Mail Services			27	290
IBA	VHS	Fleet Mgmt - Motor Pool			4	43
BP	RMG	Risk Management (all funds)			63	680
ICB	VHS	Fleet Mgmt - Garage/Warehouse			79	858
Enterpris	se Funds					
EAA	SWM	Solid Waste Management (all funds)			93	1,004
EAD	MCR	Arrowhead Regional Medical Center (all funds)			2,854	30,943
3eneral l	Fund Operatin	g Units				
AAA	ADS	Behavioral Health - Alcohol & Drug Services			45	489
AAA	APT	Airports Administration			28	298
AAA	ASR	Assessor	70	5,994	176	1,904
AAA	AWM	Agriculture/Weights & Measures			62	669
AAA	BDF	Board of Supervisors (all districts)			64	699

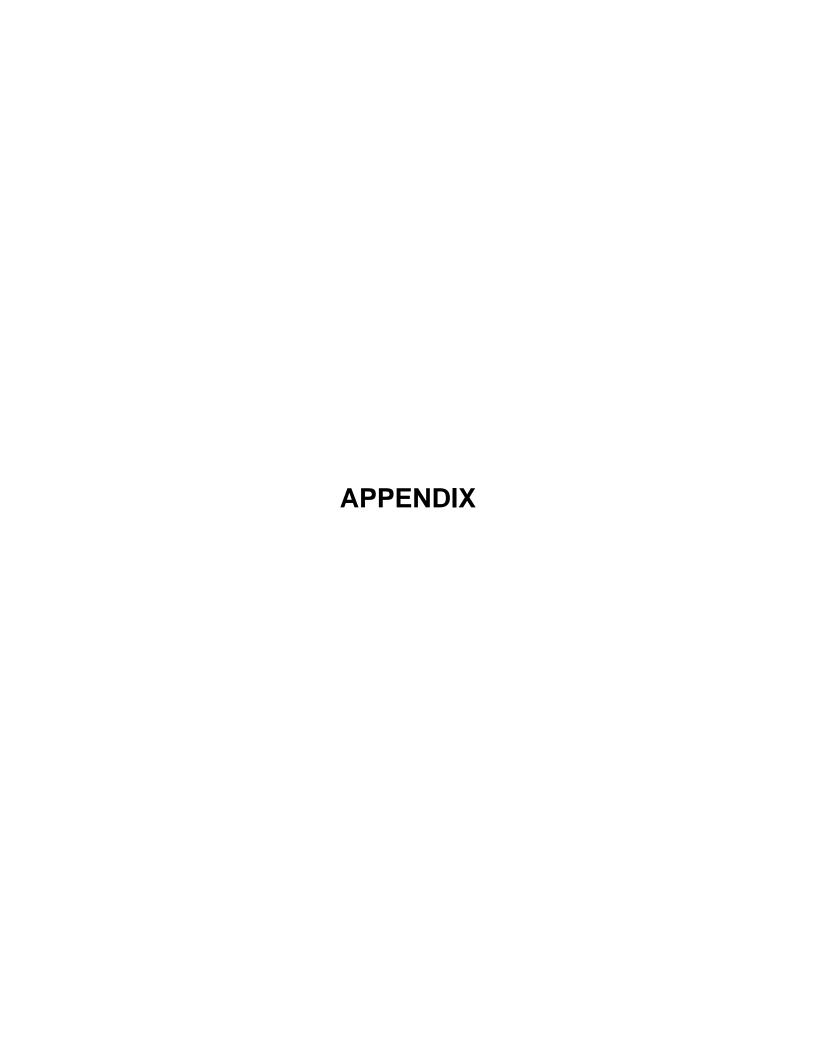
Base:	Allocation:				
SDD Actual Hours	Base x 17.0357	Direct Charges	Total	Total Allocation	
			0	1,300,088	
			0	48,443	
			0	360,462	
			0	4,908	
			0	99,531	
			0	44,825	
			0	127,139	
			0	655,843	
			0	120,499	
			0	5,712	
			0	1,858,182	
86 17,702 5,700	1,465 301,591 97,100	16	1,679 305,667 98,093 27 290 43	3,520 838,659 145,179 157 1,677 251	
149	2,538		3,218 858	2,417 4,963	
	27,317	107	28,428	41,905	
1.604				179,061	
1,604		10	34 028		
1,604 180	3,066	19	34,028		
			489	2,825	
180	3,066	66	489 364	2,825 (9,272)	
			489	2,825	

			GIS S	ervices	Countywide Tech		
			Base:	Allocation:	Base:	Allocation	
Fund	Dept		GIS Actual Hours	Base x 85.0233	No. of Emps. Covered	Base x 10.8404	
AAA	CBD	Clerk of the Board			15	158	
AAA	CCM	County Museum			54	584	
AAA	CCP	Regional Parks	78	6,632	171	1,858	
AAA	CCS	California Children's Services			148	1,603	
AAA	CTN	Court Facilities/Judicial Benefits					
AAA	DAT	District Attorney			515	5,579	
AAA	DCS	Child Support Services			421	4,564	
AAA	DPA	Human Services - Admin	56	4,761	3,942	42,736	
AAA	EDF	Economic Development Function	6	510	52	565	
AAA	EMC	Emergency Medical Care Costs					
AAA	FLP	Family Law Program					
AAA	GJY	Grand Jury					
AAA	HCC	Health Care Costs			1	6	
AAA	IDC	Indigent Defense					
AAA	LIT	Litigation Proceeds and Uses					
AAA	LNJ	Law and Justice Group			1	11	
AAA	LUS	Land Use Services Department	3	255	130	1,402	
AAA	MLH	Behavioral Health	61	5,186	765	8,297	
AAA	OCH	HRD - Employee Health and Wellness			12	130	
AAA	PBD	Public Defender			257	2,783	
AAA	PGD	Public Guardian			22	239	
AAA	PHL	Public Health			723	7,833	
AAA	PRB	Probation			1,150	12,461	
AAA	ROV	Registrar of Voters	94	7,950	32	345	
AAA	SCL	County Schools					
AAA	SHR	Sheriff	2	170	3,593	38,948	
AAA	SVR	Surveyor	1	85	35	379	
AAA	TRC	Trial Court Funding					
AAA	TTC	Treasurer -Tax Collector			164	1,774	
AAA	VAF	Veterans Affairs			15	168	
Other Ope	rating Units						
various)	(various)	Brd-Gov'd Fire Districts (summary)			12	133	
various)	(various)	Brd-Gov'd Special Districts (summary)			200	2,160	
(various)	(various)	Redevelopment Agency - RDA			7	77	
(various)	RGP/RPR	El Mirage Project					

Base:	Allocation:				
SDD Actual Hours	Base x 17.0357	Direct Charges	Total	Total Allocation	
2,372	40,412		40,570	237,191	
141	2,402	6	2,991	821	
114	1,951		10,441	30,075	
			1,603	9,265	
			0	0	
1,405	23,929		29,507	173,995	
1,870	31,856	21	36,441	53,238	
16,857	287,171	1,410	336,078	742,031	
1,018	17,339	1,646	20,060	13,891	
			0	0	
			0	0	
			0	0	
5	85		91	112	
			0	0	
			0	0	
2,978	50,724		50,735	69,660	
549	9,342	2,095	13,094	15,370	
7,039	119,914	16	133,413	145,716	
			130	752	
116	1,981	94	4,857	26,112	
			239	1,383	
389	6,627	1,391	15,851	40,106	
1,239	21,111		33,571	164,756	
1,080	18,407	1,391	28,093	39,239	
		5	5	41	
9,785	166,694	40	205,853	1,108,195	
575	9,799		10,263	(12,874)	
			0	0	
9,192	156,588	68	158,430	907,203	
			168	971	
			133	771	
350	5,962	1,765	9,888	18,660	
	•	312	388	899	
			0	0	

			GIS Se	ervices	Countyw	ide Tech	
			Base:	Allocation:	Base:	Allocation	
Fund	Dept		GIS Actual Hours	Base x 85.0233	No. of Emps. Covered	Base x 10.8404	
AAF	OOA	Aging and Adult Services			93	1,006	
CJV	CIP	Capital Improvement Funds - All Funds					
RFZ	097	Flood Control District (all zones)	2	170	166	1,796	
RHH	498	IHSS Public Authority			23	244	
RRC	903	Children & Families First Comm.					
RSC	HPS	Headstart/Preschool Services			660	7,153	
SAA	TRA	Transportation (all funds)	150	12,711	368	3,992	
SAC	JOB	Workforce Development (all funds)			108	1,169	
SAP	CLB	County Library	3	255	372	4,033	
SFH	CAO	Disaster Recovery Fund					
SKX	106	SBC Fire Protection District			1,116	12,105	
SMI	ICM	Inland Cnties Emrgncy Mdcl Agnt (ICEMA)			19	201	
STD	905	Authority for the Handicapped					
All Other							
(various)	(various)	All Other			33	366	
(various)	(various)	Self-Gov'd Special Districts (summary)					
MPA	500	Mojave Desert AQMD (all funds)					
NFY	870	S A N B A G (all funds)			44	479	
NGJ	875	Inland Library System (all funds)			4	40	
NHY	890	LAFCO	16	1,318	5	55	
NIA	900	Law Library					
PAB	RET	Board of Retirement - Admin			46	494	
		Totals	574	48,718	19,227	208,378	

Base:	Allocation:				
SDD Actual Hours	Base x 17.0357	Direct Charges	Total	Total Allocation	
			1,006	5,816	
			0	0	
682	11,612	1,506	15,083	41,019	
			244	1,412	
264	4,497		4,497	4,346	
			7,153	41,352	
2,601	44,305	1,391	62,399	(35,701)	
			1,169	6,756	
			4,288	23,683	
			0	0	
148	2,530	5	14,640	74,761	
74	1,252	37	1,491	2,402	
			0	0	
462	7,868	10,111	18,345	21,844	
	,	-,	0	0	
			0	0	
1,984	33,807	1,391	35,677	(31,996)	
•	,	•	40	234	
40	681	1,836	3,890	12,432	
		•	0	0	
			494	2,856	
00.074	1,691,191	26,755	1,975,042	10,600,444	



COST ESTIMATION ALLOWANCE

The purpose of the following schedules is to determine the expected increases/decreases in service unit expenditures during the current fiscal year, and offset those amounts by expected increases/decreases in receipts for the same fiscal year. The resulting net adjustment was allocated from all service units to operating units to estimate the operating units' FY 2011-2012 claimable costs. The FY 2010-2011 budget figures and 2009-2010 actual amounts have been used in this analysis.

Cost estimation schedules are:

Section-page

20-02	Summary of Cost Estimation Allowances - final schedule of adjustments allocated to operating units from schedules at 20-10 and 20-12.
20-10	Summary of Cost Estimation Allowances Allocated To Service Units - first allocation of service unit adjustments shown at 20-12 to other service units.
20-12	Service Unit Cost Estimation Allowances - schedule of adjustments to service unit computed by comparing budget and actual expenditures/receipts.

COST	re .	ΛІ	$I \cap I$	$\sim \Lambda T$	ED	ED		
CUS		ᄔ	LU	JA I	ED	rr.	OIVI	

COSTS ALLOCATED TO Fund Dept		D TO	Auditor/ Controller AAA-ACR	Arch. & Eng. AAA-ANE	County Admin. Office AAA-CAO	County Counsel AAA-CCL	Fac. Mgmt Custodial AAA-FMC				
Operating	Units										
Internal Se	ervice Funds										
IAG	PUR	Printing Services	2,174	0	766	0	(7,789)				
IAJ	(various)	IS - Computer Operations	4,336	0	4,865	0	(114,677)				
IAM	(various)	IS - Network Services	5,657	0	3,508	0	(4,211)				
IAV	PUR	Surplus Property & Storage Operations	734	0	97	0	(9,252)				
IAY	PUR	Mail Services	1,529	0	1,042	0	(2,624)				
IBA	VHS	Fleet Mgmt - Motor Pool	1,737	0	156	246	0				
IBP	RMG	Risk Management (all funds)	19,910	0	2,441	183,721	(627)				
ICB	VHS	Fleet Mgmt - Garage/Warehouse	4,745	0	3,081	0	(8)				
Operating	Units										
Enterprise	Funds										
EAA	SWM	Solid Waste Management (all funds)	13,495	0	3,605	37,847	(12,361)				
EAD	MCR	Arrowhead Regional Medical Center (all funds)	43,597	417	111,066	14,814	0				
Operating	Units										
General Fu	ınd Operating	Units									
AAA	ADS	Behavioral Health - Alcohol & Drug Services	1,426	0	1,754	0	0				
AAA	APT	Airports Administration	1,123	99	1,070	8,495	(2,939)				
AAA	ASR	Assessor	2,810	0	6,833	17,216	(41,850)				
AAA	AWM	Agriculture/Weights & Measures	1,160	0	2,402	828	(9,547)				
AAA	BDF	Board of Supervisors (all districts)	1,569	0	2,508	44,350	(47,533)				
AAA	CBD	Clerk of the Board	545	0	566	4,099	(7,797)				
AAA	CCM	County Museum	1,263	0	2,095	1,573	(41,142)				
AAA	CCP	Regional Parks	6,650	0	6,670	7,890	(2,908)				
AAA	ccs	California Children's Services	1,763	0	5,753	0	0				
AAA	CTN	Court Facilities/Judicial Benefits	4	0	0	0	0				

COSTS ALLOCATED FROM ...

	IS System Dev	Real Est Services AAA-	Purch.	Human Resources AAA-	Fac. Mgmt Maint.	Fac. Mgmt Grounds
Total	AAA-SDD	RPR/RNT	AAA-PUR	HRD/UNI	AAA-FMM	AAA-FMG
(7,585)	(1,180)	0	2,247	162	(3,159)	(808)
(289,027)	(203,464)	0	97,738	1,452	(68,205)	(11,073)
(21,933)	(65,784)	(15,215)	106,725	877	(48,216)	(5,273)
(11,427)	(26)	0	1,123	21	(3,275)	(850)
302	(273)	0	1,498	301	(929)	(241)
4,601	(41)	0	3,745	33	(1,275)	0
203,339	(2,336)	0	4,494	615	(4,857)	(21)
4,165	(808)	(21)	5,617	962	(9,114)	(289)
05 477	(40,000)	(0, 400)	00.074	204	(40,000)	(0.005)
25,177	(19,203)	(3,493)	20,971	824	(13,883)	(2,625)
120,103	(31,171)	(5,861)	165,518	28,315	(2,721)	(203,871)
2,547	(460)	(422)	749	402	(902)	0
(9,844)	(287)	(44,240)	27,337	309	(644)	(167)
(148,396)	(88,840)	(1,230)	2,247	1,993	(38,362)	(9,214)
(7,083)	(1,028)	(843)	4,494	508	(4,563)	(493)
(75,315)	(34,564)	(2,411)	18,724	1,110	(49,503)	(9,565)
(36,774)	(27,143)	0	2,621	120	(8,038)	(1,745)
(114,868)	(2,154)	(4,006)	4,119	600	(47,177)	(30,040)
75,909	(4,822)	(1,209)	62,537	2,372	(1,010)	(262)
9,551	(1,508)	(28)	2,247	1,326	0	0
(550)	0	0	0	0	(553)	0

COSTS	ΔI	1 4	$\neg c$		DE	BC	M	
CUSIS	ᄉ	ш.	-	~ I C	ъг	-	JIVI .	

COSTS	ALLOCATE	D ТО	Auditor/ Controller	Arch. & Eng.	County Admin. Office	County Counsel	Fac. Mgmt Custodial
Fund	Dept		AAA-ACR	AAA-ANE	AAA-CAO	AAA-CCL	AAA-FMC
AAA	DAT	District Attorney	8,982	0	20,024	3,882	(65,498)
AAA	DCS	Child Support Services	7,943	0	16,381	783	(324)
AAA	DPA	Human Services - Admin	56,270	0	153,397	31,614	(56,601)
AAA	EDF	Economic Development Function	5,848	0	2,029	2,831	0
AAA	EMC	Emergency Medical Care Costs	22	0	0	0	0
AAA	FLP	Family Law Program	114	0	0	0	0
AAA	GJY	Grand Jury	220	0	0	83	0
AAA	HCC	Health Care Costs	117	0	22	0	0
AAA	IDC	Indigent Defense	253	0	0	0	0
AAA	LIT	Litigation Proceeds and Uses	35	0	0	0	0
AAA	LNJ	Law and Justice Group	112	0	39	269	0
AAA	LUS	Land Use Services Department	3,575	0	5,033	55,217	(45,948)
AAA	MLH	Behavioral Health	17,082	0	29,782	13,680	(116,119)
AAA	ОСН	HRD - Employee Health and Wellness	499	0	467	0	0
AAA	PBD	Public Defender	4,673	0	9,988	5,626	(57,142)
AAA	PGD	Public Guardian	433	0	859	0	(16,061)
AAA	PHL	Public Health	13,153	0	28,116	15,220	(136,231)
AAA	PRB	Probation	18,711	0	44,726	4,822	(204,750)
AAA	ROV	Registrar of Voters	2,047	0	1,238	1,743	(19,437)
AAA	SCL	County Schools	3,756	0	0	6,320	0
AAA	SHR	Sheriff	84,172	0	139,802	63,984	(357,900)
AAA	SVR	Surveyor	865	0	1,360	120	(2,811)
AAA	TRC	Trial Court Funding	81	0	0	0	0
AAA	TTC	Treasurer -Tax Collector	13,125	0	6,369	26,485	(42,706)
AAA	VAF	Veterans Affairs	326	0	603	2,235	(4,857)
Operating	Units						
Other Ope	erating Units						
(various)	(various)	Brd-Gov'd Fire Districts (summary)	586	0	0	0	0

COSTS ALLOCATED FROM ...

Total	IS System Dev AAA-SDD	Real Est Services AAA- RPR/RNT	Purch. AAA-PUR	Human Resources AAA- HRD/UNI	Fac. Mgmt Maint. AAA-FMM	Fac. Mgmt Grounds AAA-FMG
(124,659)	(21,235)	(1,103)	17,226	4,940	(76,861)	(15,015)
10,107	(25,577)	(5,250)	11,234	5,212	(295)	0
70,526	(233,460)	(73,595)	168,514	40,755	(7,562)	(8,806)
188,046	(12,413)	(2,734)	192,855	538	(908)	0
22	0	0	0	0	0	0
114	0	0	0	0	0	0
(205	0	0	0	0	(508)	0
1,205	(63)	0	1,123	5	0	0
253	0	0	0	0	0	0
6,401	0	0	6,366	0	0	0
(16,239	(33,893)	0	17,226	8	0	0
2,956	(7,836)	(2,207)	52,052	2,459	(50,238)	(9,151)
(100,929	(89,297)	(7,752)	86,129	8,241	(26,082)	(16,593)
(2,965	(122)	(759)	0	98	(3,149)	0
(80,873	(3,951)	(836)	25,839	2,997	(57,244)	(10,822)
(24,107	(225)	0	0	182	(5,681)	(3,615)
(93,839	(11,936)	(14,590)	128,070	8,153	(97,617)	(26,177)
(895,790	(25,829)	(2,509)	51,303	11,976	(723,623)	(70,617)
(30,722	(14,880)	0	7,115	922	(7,699)	(1,771)
10,075	0	0	0	0	0	0
(711,117	(148,056)	(20,338)	252,771	32,384	(732,176)	(25,758)
(8,993	(6,925)	0	4,868	288	(6,758)	0
81	0	0	0	0	0	0
(122,768	(106,277)	0	25,464	1,668	(41,229)	(5,668)
(8,258	(158)	(337)	0	159	(5,724)	(504)
18,107	(126)	0	17,600	46	0	0

COSTS ALLOCATED FROM ...

COSTS ALL	COSTS ALLOCATED TO Fund Dept			Arch. & Eng. AAA-ANE	County Admin. Office AAA-CAO	County Counsel AAA-CCL	Fac. Mgmt Custodial AAA-FMC
(various)	(various)	Brd-Gov'd Special Districts (summary)	15,304	9	0	9,044	(17,916)
(various)	(various)	Redevelopment Agency - RDA	287	0	275	1,783	0
(various)	RGP/RPR	R El Mirage Project	2	0	0	0	0
AAF	OOA	Aging and Adult Services	1,818	0	3,611	3,299	0
CJV	CIP	Capital Improvement Funds - All Funds	894	2,735	0	0	(447)
RFZ	097	Flood Control District (all zones)	4,338	0	6,446	21,902	(8,435)
RHH	498	IHSS Public Authority	462	0	0	175	0
RRC	903	Children & Families First Comm.	2,135	0	0	4,098	0
RSC	HPS	Headstart/Preschool Services	14,098	0	25,677	1,593	(37,167)
SAA	TRA	Transportation (all funds)	8,744	0	14,330	21,130	(105,216)
SAC	JOB	Workforce Development (all funds)	6,184	0	4,195	2,308	0
SAP	CLB	County Library	10,210	0	14,476	1,211	(3,837)
SFH	CAO	Disaster Recovery Fund	22	0	0	0	0
SKX	106	SBC Fire Protection District	20,748	0	0	4,430	(17,793)
SMI	ICM	Inland Cnties Emrgncy Mdcl Agnt (ICEMA)	591	0	723	2,793	0
STD	905	Authority for the Handicapped	3,064	0	0	0	0
Operating Uni	ts						
All Other							
(various)	(various)	All Other	37,674	0	0	17,681	(880,043)
(various)	(various)	Self-Gov'd Special Districts (summary)	3,319	0	0	1,104	0
MPA	500	Mojave Desert AQMD (all funds)	877	0	0	0	0
NFY	870	S A N B A G (all funds)	580	0	0	11,039	0
NGJ	875	Inland Library System (all funds)	59	0	0	0	0
NHY	890	LAFCO	315	0	198	0	0
NIA	900	Law Library	497	0	0	0	0
PAB	RET	Board of Retirement - Admin	864	0	0	0	0

COUNTY WIDE COST ALLOCATION ESTIMATED PLAN SUMMARY OF COST ESTIMATION ALLOWANCES

COSTS ALLOCATED FROM ...

Total	IS System Dev AAA-SDD	Real Est Services AAA- RPR/RNT	Purch. AAA-PUR	Human Resources AAA- HRD/UNI	Fac. Mgmt Maint. AAA-FMM	Fac. Mgmt Grounds AAA-FMG
30,867	(6,190)	(26,171)	65,159	744	(8,150)	(964)
11,014	(103)	(3,999)	13,481	58	(769)	0
(24,616	0	(24,618)	0	0	0	0
25,927	(947)	(28)	17,226	948	0	0
(408,792	0	(21)	126,198	0	(521,361)	(16,789)
19,032	(9,641)	(34,809)	58,793	1,925	(21,487)	0
2,254	(230)	(127)	1,872	101	0	0
1,750	(3,004)	(1,033)	0	255	(700)	0
119,360	(6,732)	(21,463)	126,198	17,375	(219)	0
(229,449	(36,883)	(121,496)	53,175	6,676	(57,085)	(12,824)
193,885	(1,100)	(5,868)	190,233	981	(3,048)	0
14,542	(3,864)	(10,397)	22,468	3,375	(9,304)	(9,796)
22	0	0	0	0	0	0
31,805	(13,083)	(10,935)	61,788	4,230	(15,007)	(2,574)
30,212	(1,030)	(1,103)	28,086	152	0	0
3,064	0	0	0	0	0	0
(1,307,144	(6,600)	(21,477)	1,123	5,526	(414,025)	(47,004)
5,649	0	0	0	1,226	0	0
877	0	0	0	0	0	0
(58,713	(23,171)	(47,325)	0	165	0	0
(50,715	(38)	(47,323)	0	14	0	0
(509	(1,040)	0	0	19	0	0
497	0	0	0	0	0	0

12/14/2010 2:28:06 PM

COUNTY WIDE COST ALLOCATION ESTIMATED PLAN SUMMARY OF COST ESTIMATION ALLOWANCES

COSTS ALLOCATED FROM ...

COSTS ALLOCATED TO Fund Dept	Auditor/ Controller AAA-ACR	Arch. & Eng. AAA-ANE	County Admin. Office AAA-CAO	County Counsel AAA-CCL	Fac. Mgmt Custodial AAA-FMC
Totals	492,313	3,260	690,445	659,582	(2,502,502)

12/14/2010 2:28:06 PM

COUNTY WIDE COST ALLOCATION ESTIMATED PLAN SUMMARY OF COST ESTIMATION ALLOWANCES

COSTS ALLOCATED FROM ...

 Fac. Mgmt Grounds AAA-FMG	Fac. Mgmt Maint. AAA-FMM	Human Resources AAA- HRD/UNI	Purch. AAA-PUR	Real Est Services AAA- RPR/RNT	IS System Dev AAA-SDD	Total
(560,987)	(3,200,896)	207,564	2,366,306	(541,860)	(1,341,472)	(3,728,246)

12/14/2010 2:28:34 PM

COUNTY WIDE COST ALLOCATION ESTIMATED PLAN SUMMARY OF COST ESTIMATION ALLOWANCES ALLOCATED TO SERVICE UNITS

COSTS ALLOCATED TO ...

COSTS	Dept	ATED FROM	Auditor/ Controller AAA-ACR	Arch. & Eng. AAA-ANE	County Admin. Office AAA-CAO	County Counsel AAA-CCL	Fac. Mgmt Custodial AAA-FMC	
Central	Support Se	vice Units						
AAA	ACR	Auditor/Controller-Recorder	120,092	6,509	5,729	1,976	1,345	
AAA	ANE	Architecture & Engineering	0	0	0	0	0	
AAA	CAO	County Administrative Office	8,455	951	1,227	3,351	1,771	
AAA	CCL	County Counsel	5,900	11,960	15,326	113,847	1,083	
AAA	FMC	Facilities Management - Custodial	(80,007)	(13,988)	(22,279)	(37,824)	(5,172)	
AAA	FMG	Facilities Management - Grounds	(20,114)	(3,083)	(4,910)	(8,328)	(3,769)	
AAA	FMM	Facilities Management - Maintenance	(28,668)	(14,087)	(33,102)	(42,262)	(17,763)	
AAA	HRD/UNI	Human Resources	2,920	299	371	1,358	871	
AAA	PUR	Purchasing	71,513	0	7,904	23,336	4,328	
AAA	RPR/RNT	Real Estate Services/Rent	(40)	0	(12,735)	(878)	0	
AAA	SDD	IS - System Development	(151,137)	(18,301)	(41,199)	(811)	(11,632)	
		Totals	(71,087)	(29,740)	(83,668)	53,765	(28,936)	

12/14/2010 2:28:34 PM

COUNTY WIDE COST ALLOCATION ESTIMATED PLAN SUMMARY OF COST ESTIMATION ALLOWANCES ALLOCATED TO SERVICE UNITS

COSTS ALLOCATED TO ...

Total	IS System Dev AAA-SDD	Real Est Services AAA- RPR/RNT	Purch. AAA-PUR	Human Resources AAA- HRD/UNI	Fac. Mgmt Maint. AAA-FMM	Fac. Mgmt Grounds AAA-FMG
149,854	1,458	1,725	3,345	4,532	2,491	652
0	0	0	0	0	0	0
29,836	4,216	741	707	5,118	2,461	838
177,392	4,722	2,757	2,855	17,857	1,083	0
(206,386)	0	(3,010)	(5,705)	(29,480)	(6,594)	(2,327)
(55,322)	0	0	(500)	(3,176)	(4,805)	(6,638)
(206,710)	(600)	(7,589)	(2,364)	(29,635)	(22,648)	(7,993)
10,549	1,525	212	202	1,850	702	239
182,169	8,280	753	3,387	7,151	50,059	5,458
(33,600)	0	(19,947)	0	0	0	0
(553,680)	(215,034)	(714)	(13,978)	(80,761)	(14,873)	(5,241)
(505,898)	(195,431)	(25,072)	(12,051)	(106,544)	7,878	(15,014)

SERVICE UNIT COST ESTIMATION ALLOWANCES

Fund	Dept		(1) 2011 Total Budgeted Expenditures *	(2) Less: 2010 Actual Expenditures	(3) Net Total (Col 1 - 2)
Central	Support Se	rvice Units			
AAA	ACR	Auditor/Controller - Recorder	15,489,541	15,815,402	(325,861)
AAA	ANE	Architecture & Engineering	2,653,410	2,645,763	7,647
AAA	CAO	County Administrative Office	6,865,056	5,626,193	1,238,863
AAA	CCL	County Counsel	14,533,265	11,919,128	2,614,137
AAA	FMC	Facilities Management - Custodial	4,393,245	4,298,051	95,194
AAA	FMG	Facilities Management - Grounds	1,861,670	1,761,966	99,704
AAA	FMM	Facilities Management - Maintenance	7,526,161	7,944,469	(418,308)
AAA	HRD/UNI	Human Resources	18,208,396	18,994,194	(785,798)
AAA	PUR	Purchasing	4,330,237	1,598,315	2,731,922
AAA	RPR/RNT	Real Estate Services/Rent	2,508,572	2,015,371	493,201
AAA	SDD	IS - Systems Development	15,470,115	14,905,814	564,301
	то	DTALS	93,839,668	87,524,666	6,315,002

^{* 2011} Total Budgeted Expenditures and Revenues for AAA-ACR, Auditor/Controller – Recorder, are recorded in the new unit, AAA-ATX, Auditor-Controller/Treasurer/Tax Collector. This presentation allows for comparability of the Auditor/Controller – Recorder service unit in this transition period as explained in Section 9-01.

SERVICE UNIT COST ESTIMATION ALLOWANCES

(4) 2011	(5) 2011	(6) Less:	(7)	(8) 2011-12
Total	Allowable	2010	Net	Cost Est
Budgeted	Budgeted	Allowable	Total	Allowance
Cost Appl & Rev *	Cost Appl & Rev	Cost Appl & Rev	(Col 5 - 6)	(Col 3 - 7)
6,835,580	6,835,580	8,325,356	(1,489,776)	1,163,915
2,653,410	2,653,410	2,678,763	(25,353)	33,000
846,394	846,394	479,009	367,385	871,478
10,988,803	10,988,803	9,174,572	1,814,231	799,906
4,462,608	4,462,608	1,687,462	2,775,146	(2,679,952)
1,692,084	1,692,084	991,085	700,999	(601,295)
6,226,495	6,226,495	3,229,319	2,997,176	(3,415,484)
9,406,665	9,406,665	10,525,034	(1,118,369)	332,571
3,409,631	3,409,631	3,238,235	171,396	2,560,526
2,508,572	2,508,572	1,464,983	1,043,589	(550,388)
8,039,572	8,039,572	5,775,550	2,264,022	(1,699,721)
57,069,814	57,069,814	47,569,367	9,500,447	(3,185,446)



ROLL FORWARD COMPUTATION

			C	cost Allocation Thru This Plan	Cost Allocation Thru 2009-2010	Plan
Fund	Dept		Notes	Actual 2009-2010 Costs	Estimated 2009-2010 Costs	Roll Forward
Internal	Service Fu	nds				
IAG	PUR	Printing Services		125,287	149,102	(23,815)
IAJ	(various)	IS - Computer Operations		1,946,603	1,060,549	886,054
IAM	(various)	IS - Network Services		580,268	414,561	165,707
IAV	PUR	Surplus Property & Storage Operations		102,905	181,825	(78,920)
IAY	PUR	Mail Services		75,894	81,966	(6,072)
IBA	VHS	Fleet Mgmt - Motor Pool		36,737	149,216	(112,479)
IBP	RMG	Risk Management (all funds)		683,691	1,105,422	(421,731)
ICB	VHS	Fleet Mgmt - Garage/Warehouse		307,595	496,588	(188,993)
Enterpri	se Funds					
EAA	SWM	Solid Waste Management (all funds)		447,501	771,434	(323,933)
EAD	MCR	Arrowhead Regional Medical Cente	1	3,589,839	4,842,797	(1,252,958)
General	Fund Oper	rating Units				
AAA	ADS	Behavioral Health - Alcohol & Drug Services	S	63,664	172,251	(108,587)
AAA	APT	Airports Administration		514,027	868,440	(354,413)
AAA	ASR	Assessor		1,465,462	1,633,775	(168,313)
AAA	AWM	Agriculture/Weights & Measures		200,627	310,718	(110,091)
AAA	BDF	Board of Supervisors (all districts)	2	1,567,846	1,972,501	(404,655)
AAA	CBD	Clerk of the Board		379,326	369,373	9,953
AAA	CCM	County Museum		837,236	923,636	(86,400)
AAA	CCP	Regional Parks		3,656,299	3,286,426	369,873
AAA	ccs	California Children's Services		150,858	210,245	(59,387)
AAA	CTN	Court Facilities/Judicial Benefits		1,908	18,147	(16,239)
AAA	DAT	District Attorney		1,805,520	2,234,380	(428,860)
AAA	DCS	Child Support Services		566,676	884,377	(317,701)
AAA	DPA	Human Services - Admin		4,357,658	6,619,244	(2,261,586)
AAA	EDF	Economic Development Function	3	306,898	446,501	(139,603)
AAA	EMC	Emergency Medical Care Costs		500	803	(303)
AAA	FLP	Family Law Program		2,532	1,887	645
AAA	GJY	Grand Jury		14,729	13,990	739
AAA	HCC	Health Care Costs		3,730	48,588	(44,858)

ROLL FORWARD COMPUTATION

			C	Cost Allocation Thru This Plan	Cost Allocation Thru 2009-2010	Plan
Fund	Dept		Notes	Actual 2009-2010 Costs	Estimated 2009-2010 Costs	Roll Forward
AAA	IDC	Indigent Defense		5,632	6,771	(1,139)
AAA	LIT	Litigation Proceeds and Uses		4,027	1,156	2,871
AAA	LNJ	Law and Justice Group		114,468	216,369	(101,901)
AAA	LUS	Land Use Services Department		1,377,860	1,791,638	(413,778)
AAA	MLH	Behavioral Health		1,111,076	2,241,850	(1,130,774)
AAA	OCH	HRD - Employee Health and Wellness		22,817	45,577	(22,760)
AAA	PBD	Public Defender		945,402	1,177,629	(232,227)
AAA	PGD	Public Guardian		174,256	203,803	(29,547)
AAA	PHL	Public Health		2,203,714	2,977,074	(773,360)
AAA	PRB	Probation		6,215,558	6,827,759	(612,201)
AAA	ROV	Registrar of Voters		445,599	1,278,504	(832,905)
AAA	SCL	County Schools		238,027	127,740	110,287
AAA	SHR	Sheriff		24,943,713	25,314,653	(370,940)
AAA	SVR	Surveyor		93,792	245,994	(152,202)
AAA	TRC	Trial Court Funding		1,761	1,782	(21)
AAA	TTC	Treasurer -Tax Collector		1,782,487	2,461,987	(679,500)
AAA	VAF	Veterans Affairs		99,173	79,433	19,740
Other Op	erating Ur	nits				
(various)	(various)	Brd-Gov'd Fire Districts (summary)	4	124,419	516,370	(391,951)
(various)	(various)	Brd-Gov'd Special Districts (summa	4,5	1,066,583	1,948,616	(882,033)
(various)	(various)	Redevelopment Agency - RDA		34,805	17,926	16,879
(various)	RGP/RPR	El Mirage Project		43,371	52,611	(9,240)
AAF	OOA	Aging and Adult Services		191,553	244,004	(52,451)
CJV	CIP	Capital Improvement Funds - All Fu	1	431,093	2,275,716	(1,844,623)
RFZ	097	Flood Control District (all zones)		343,793	729,617	(385,824)
RHH	498	IHSS Public Authority		19,190	19,613	(423)
RRC	903	Children & Families First Comm.		114,131	67,732	46,399
RSC	HPS	Headstart/Preschool Services		2,249,509	2,576,888	(327,379)
SAA	TRA	Transportation (all funds)		3,581,991	3,871,450	(289,459)
SAC	JOB	Workforce Development (all funds)		369,864	218,878	150,986
SAP	CLB	County Library		1,011,096	1,218,985	(207,889)
SFH	CAO	Disaster Recovery Fund		484	3,232	(2,748)

ROLL FORWARD COMPUTATION

			C	cost Allocation Thru This Plan	Cost Allocation Thru 2009-2010	Plan
Fund	Dept		Notes	Actual 2009-2010 Costs	Estimated 2009-2010 Costs	Roll Forward
SKX	106	SBC Fire Protection District	5	3,901,473	4,174,418	(272,945)
SMI	ICM	Inland Cnties Emrgncy Mdcl Agnt (ICEMA)		81,828	0	81,828
STD	905	Authority for the Handicapped		81,376	102,108	(20,732)
All Other						
(various)	(various)	All Other	2,3,6,7	4,745,680	7,116,215	(2,370,535)
(various)	(various)	Self-Gov'd Special Districts (summary)		68,050	159,891	(91,841)
MPA	500	Mojave Desert AQMD (all funds)		2,723	12,124	(9,401)
NFY	870	S A N B A G (all funds)		23,076	261,164	(238,088)
NGJ	875	Inland Library System (all funds)		2,230	2,663	(433)
NHY	890	LAFCO		18,772	55,418	(36,646)
NIA	900	Law Library		1,997	5,677	(3,680)
PAB	RET	Board of Retirement - Admin		61,956	32,805	29,151
	Totals			82,142,225	99,952,582	(17,810,357)

NOTES:

- Includes \$85,758.33 previously reported as CJV-CIP. Unit 520 CJE-CIP, Unit 140 CJM-CIP, and Unit 784 CJZ-CIP Total Estimated moved to Unit 53 EAD-MCR and subtracted from Unit 141.
- 2. Includes \$208.26 for Unit 636 AAA-CNA Policy District Program Needs previously reported as All Other. Unit 636 Total Estimated moved to Unit 121 AAA-BDF and subtracted from Unit 111.
- 3. Includes \$69.30 for Unit 104 SFI-499 County Economic Dev. Corp. previously reported as All Other. Unit 104 Total Estimated moved to Unit 763 AAA-EDF and subtracted from Unit 111.
- 4. Forty Board-Governed Special Districts were reorganized to Board-Governed Fire Districts in FY2008/2009. Five of these units Unit 797 FMZ-600, Unit 796 FNZ-590, Unit 799 FSZ-610, Unit 795 FVZ-580 and Unit 389 SKX-106 were moved to Unit 389. Of the 35 remaining, \$516,369.62 previously reported as Unit 66 Brd-Gov'd Special Districts summary for these districts is now included in the Unit 808 Brd-Gov'd Fire Districts summary.
- 5. Forty Board-Governed Special Districts were reorganized to Board-Governed Fire Districts in FY2008/2009. In the PY2011/2012 book, four of these units, Unit 797 FMZ-600, Unit 796 FNZ-590, Unit 799 FSZ-610 and Unit 795 FVZ-580 moved to rollup to Unit 389 SKX-106. \$4,174,418.18 moved to Unit 389, which no longer rolls up to Unit 66, and subtracted from Unit 66 Brd-Gov'd Special Districts summary.
- 6. Includes \$70,172 previously reported as AAA-FMH which had no rollup. In 2009-10, the program using this fund-dept combination was eliminated. The Total Estimated was moved to Unit 111 All Other.
- 7. Includes \$3,332 previously reported as Unit 619 AAA-FRN which had no rollup. In 2008-09, this budget unit was consolidated in the County Administrative Office budget unit which is a Central Support Service Unit. Central Support Service Units do not have Roll Forward amounts, so the amount is included in Unit 111 All Other.

